

SEC 08 / 2019-20

8<sup>th</sup> May 2019

The General Manager, DCS – CRD BSE Limited
Corporate Relationship Department
1st Floor, New Trading Ring
Rotunda Building, P J Towers
Dalal Street, Fort,
MUMBAI - 400 001
Scrip Code: 500114

The General Manager, DCS – CRD National Stock Exchange of India Ltd Exchange Plaza, Bandra-Kurla Complex, Bandra (East), MUMBAI - 400 051 Symbol: TITAN

Dear Sirs,

#### Sub: Fourth Quarter and Annual earnings presentation

Further to our communication dated on 6<sup>th</sup> May 2019, attached is a copy of the earnings presentation for fourth quarter and year ended 31<sup>st</sup> March 2019 as required under Regulation 30 of SEBI (Listing Obligations & Disclosure Requirements) Regulations, 2015.

Yours truly,

For TITAN COMPANY LIMITED

Dinesh Shetty

General Counsel & Company Secretary

Encl. As stated



# **Titan Company Limited**

Delivering value by creating brands

Earnings Presentation – Q4 FY '19 and FY'19 (For quarter and 12 months ended 31tst March, 2019)

08th May, 2019

### **Disclaimer**



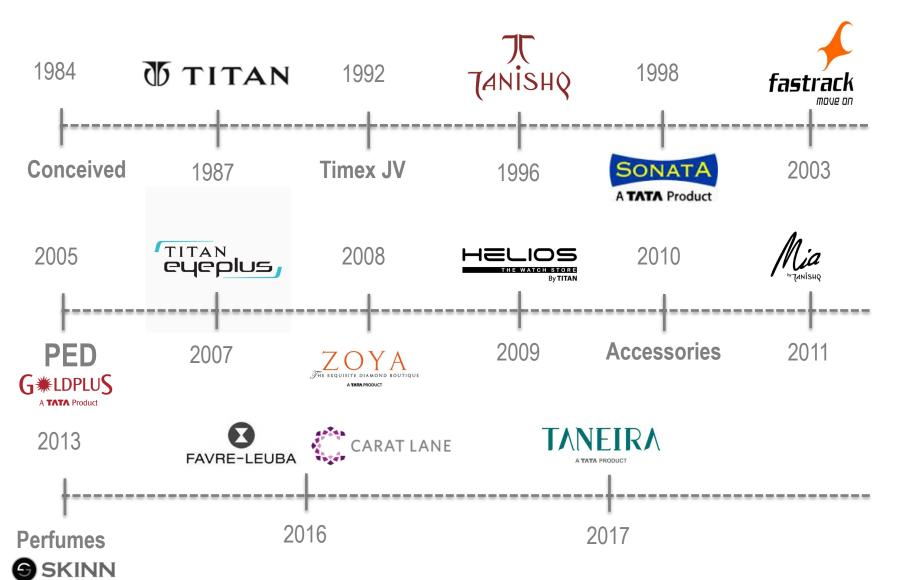
This document, which has been prepared by Titan Company Limited (the "Company"/"we"/"our"), are solely for information purpose and do not constitute any offer, invitation, recommendation, invitation to purchase or subscribe for any of the securities, and shall not form the basis of or be relied on in connection with any contract or binding commitment whatsoever.

Certain statements are included in this release which contain words or phrases such as "will," "aim," "will likely result," "believe," "expect," "will continue," "anticipate," "estimate," "intend," "plan," "contemplate," "seek to," "future," "objective," "goal," "project," "should," "will pursue" and similar expressions or variations of these expressions that are "forward-looking statements". Actual results may differ materially from those suggested by the forward-looking statements due to certain risks or uncertainties associated with our expectations with respect to, but not limited to, our ability to implement our strategy successfully, the market acceptance of and demand for our products, our growth and expansion, the adequacy of our allowance for credit to franchisees, dealers and distributors, technological changes, volatility in income, cash flow projections and our exposure to market and operational risks. By their nature, certain of the market risk disclosures are only estimates and could be materially different from what may actually occur in the future. As a result, actual future gains, losses or impact on net income could materially differ from those that have been estimated.

In addition, other factors that could cause actual results to differ materially from those estimated by the forward-looking statements contained in this document include, but are not limited to: general economic and political conditions in India and the other countries which have an impact on our business activities; inflation, unanticipated turbulence in interest rates, foreign exchange rates, the prices of raw material including gold and diamonds, or other rates or prices; changes in Indian and foreign laws and regulations, including tax and accounting regulations; and changes in competition and the pricing environment in India. The Company may, from time to time make additional written and oral forward-looking statements, including statements contained in the Company's filings with SEBI and the Stock Exchanges and our reports to shareholders. The Company does not undertake to update any forward-looking statements that may be made from time to time by or on behalf of the Company, to reflect events or circumstances after the date thereof.


## The Journey





## **Titan Today**





mutli-brand outlets that sells our watches

**Note:** Above figures are on consolidated basis as on 31st Mar'19.

## **Our Strengths**





### **Design and Development**

800+ New time products every yearreddot Award to 2 Edge watchesDifferentiated Jewellery CollectionsCustomized lenses with 3D visual mapping

### Manufacturing

12 Manufacturing and assembly facilities
State of the art Karigar Centres for Jewellery
Components exported to Swiss watch makers
3600+ employees engaged in factories

### **Brand Building**

Tanishq: India's leading Jewellery brand

Titan: Our flagship watch brand

Raga: Exclusive women's watch brand

Fastrack: India's largest youth brand

**Sonata:** India's largest selling watch brand

#### **Retail and Customer Service**

Exceptional Customer Experience
Merchandising Effectiveness
Impactful Retail Identities
Engagement of store staff

Extensive After Sales Service network

5

## **Our Brands**



				SKINN SKINN
Luxury	FAVRE-LEUBA	ZOYA		
Premium	XVIVS NEBULA	ス		TANEIRA
Mid Market	TITAN  Fastrack	74NISHQ  Ma CARATLANE	TITAN eyeplus GLARES by TITAN fastrack	A TATA PRODUCT  SKINN TITAN
Mass Market	SONATA A TATA Product			

### **Our Retail Network**



Luxury		ZOYA (3)		
Premium	HELIOS THE WATCH STORE BYTITAN (76)	(287)		TANIFIDA
Mid Market	WORLD of TITAN THE EXCLUSIVE TITAN SHOWERDOW (486)  Fastrack (172)	<b>74NISHQ</b> <i>Mia</i> ∴ CARAT LANE  (50) (55)	TITAN eyeplus, (537)	TANEIRA (4)

281 Towns

Note: 1. We also have a service network of 730 'Watch Care Centres'

~1,600 Exclusive Stores

- 2. Helios is our own Multi Brand Outlet (MBO) and rest others are our Exclusive Business Outlets (EBO)
- 3. Store count comprises of both company owned and franchisee stores.

~2.05 mn sq. ft. of retail space

#### Watches - Overview









#### Brands

6 major in-house brands & 7 licensed brands







### <u>Manufacturing</u>

6, state of the art, watch and component manufacturing/assembly plants



EBO: World of Titan, Fastrack Stores

**OWN MBO**: Helios

MBO: present across 11k+ dealers/ MBOs LFS: Large format departmental stores

**ECOM:** <u>www.titan.co.in</u> , <u>www.fastrack.in</u> and market

places

**EXPORTS:** 2,264 POS in 33 countries

#### **Customer Service**

Largest network of exclusive service centers 730 watch care centers in 277 towns

### **Sophisticated Design & Development**

Core strength: Industrial, Retail and Graphic design Numerous international award-winning designs



### **Watches - Brands**





Raga: Inspired by the modern woman who transcends roles with poise and élan



**Xylys:** Swiss made watches, Crafted for Connoisseurs



**Nebula:** A collection of watches crafted from solid gold





**Titan We:** Smarter. By far.



Fastrack Reflex Activity
Tracker Band: Geared up
for Action



Fastrack: For those who wear their attitude on their wrist



Sonata Super Fibre: For the young and active



**Zoop:** for the imaginative, talented and energetic child of today

## **Watches - Manufacturing**





Watch factory, Hosur



Watch Assembly, Hosur

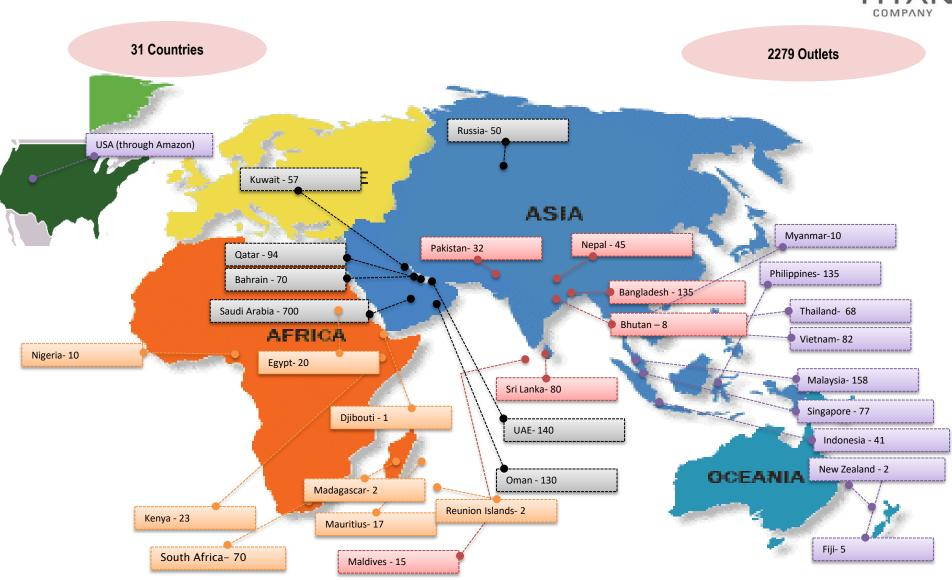


Pantnagar factory



### **Watches - International Presence**







# WORLD OF TITAN

486 showrooms 223 towns – 403k sq.ft.



## FASTRACK STORES

172 showrooms (Net 6 additions in FY '19) 83 towns – 90k sq.ft.



## **HELIOS STORES**

76 showrooms (Net 6 additions in FY'19) 37 towns – 68k sq.ft.













Trendy watches for the super fan in you.

Get it today!

## **Jewellery**













#### **Brands**

TANISHQ: flagship brand ZOYA: luxury segment play

MIA: Tanishq sub-brand for faishonable fine jewellery CARATLANE: a Tanishq partnership, ecommerce brand

### **Manufacturing**

Studded jewellery manufactures mostly in-house Plain gold jewellery mostly outsourced

3 manufacturing facilities

4 state of the art karigar centers: Industry best practice

#### **Points of Sale**

Largest jewellery retailer in the country

Jewellery sales through EBO and ecommerce

EBO: Tanishq, Mia, Caratlane

Ecommerce: www.titan.co.in and www.caratlane.com

### **Design Excellence**

Key product differentiator

Capability for in-house design of many collections

## **Jewellery**










## **Jewellery**















## Tanishq Stores

287 showrooms of Tanishq (Net 34 added in FY'19). 178 towns – 1.09 mn sq.ft. of Tanishq (Net 87k sq.ft. added in FY'19). 3 Zoya stores (~15K sq.ft.)



## Mia Stores

30 Standalone stores and 20 Shop-in-shops (~12k sq.ft.)



## **Carat Lane Stores**

55 showrooms across 23 towns (~39k sq.ft.)














## **Eye Wear**











#### Brands

TITAN EYE PLUS: Retail brand

TITAN: main in-house frames and lenses brand

FASTRACK and GLARES: in-house sunglasses brand

LICENSED BRANDS: for frames and lenses

#### **Manufacturing**

State of the art lens lab in Chikkaballapur Satellite lens labs in major cities to improve turn around time

Frame manufacturing facility to commence operations soon

#### **Points of Sale**

TITAN EYE PLUS: India's largest optical retail chain Sunglasses sales through departmental store kiosks and MBO format also

#### **Differentiators**

Zero-error testing

Vision check online

Remote eye testing at stores

Tie-up with Sankar Nethralaya for training of store staff and optometrists



### In-house brands









### Manufacturing

### **Integrated Eyewear facility - Chikaballapur**



#### **Lens Labs**





# Titan Eye Plus Stores

537 showrooms (Net 37 additions in FY '19) 223 towns – 355k sq.ft.







### **Fragrance**





#### Brands

SKINN by Titan

Fine French perfumes at very attractive price points Entry into body mist category in FY 18- Skinn Kissed

### **Manufacturing**

Manufactured in France by celebrated perfumers, and distilled from the finest ingredients

Bottled in France and India

#### **Points of Sale**

Sold through World of Titan Channel, key departmental store chains and Ecommerce One of the highest selling perfumes in all departmental stores

Plans to strengthen the distribution further in the coming year

Packaging innovations for trial and gifting

#### **Differentiators**

Exceptional fragrances at a very attractive price point Similar products from international competition at very high price points

Domestic branded competition almost non existent

## THE NEW COLOUR OF CLASS. AMALFI BLEU.





Fine French Perfumes

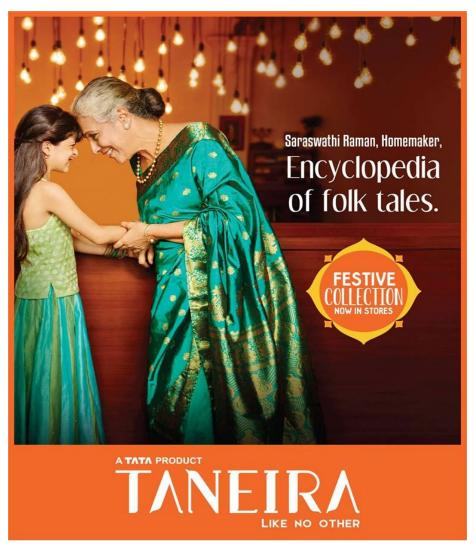
## **Taneira**

#### Who we are





- This youngest brand of Titan Company Ltd was launched as pilot in Feb 2017 with 2 stores in Bangalore.
- Anchored in special occasion wear Sarees from across India.
- Evolved as a natural extension of Titan's proposition – self expression and design.
- Large, unorganized, deeply Indian 5,000 year old category (like Jewellery).
- 4 Stores as of Mar'19.



# Our Stores











## **Titan Company Limited**



## **Q4 Performance**



### Company

- In Q4'19, revenue for the company grew by 19% and PBT (before exceptional items) up by 7%.
- PBT for the quarter was impacted by the additional provision for investments in IL&FS, temporary inventory valuation hit in Jewellery (INR 37 crores) and ex gratia for employees (INR 34 crores).
- Based on information available so far, the Company considered it prudent to fully provide for the INR 145 crores investments in ICDs in IL&FS group (INR 46 crores provided for in Q4).
- The Company added 115 stores with a retail space of 130k square feet in FY'19, on net basis.
- In order to capitalize CaratLane adequately, the Company has invested INR 100 crores in the subsidiary by subscribing to 30,48,780 additional shares, thereby increasing its stake from 66.39% to 69.47%.
- Company will target ~20% growth in FY 20 despite the muted outlook for the economy.
- Titan's Corporate Office "Integrity" Campus was awarded with "Five star" provisional rating, with 97.3 % score, by GRIHA council (Green Rating for Integrated Habitat Assessment, a National rating system for Green buildings in India). Titan Company is 6th in the Country to get both LEED Platinum and GRIHA 5 Star rating.
- Based on the current performance of Favre Leuba, it was felt necessary to impair INR 70 crores in FY'19. Company is now reevaluating the strategy to take the brand forward.
- The Board of Directors, in its meeting held on 8th May 2019, has proposed a dividend of INR 5.0 per equity share.



### **Jewellery**

- The Jewellery division recorded strong revenue growth of 21%, on the back of each of the six pillars of the strategy fueling growth.
- EBIT margin of Q4 was at 12.8%, leading to full year margin of 12.2%, an improvement of 30bps YoY.
- Studded ratio was line with the previous year at 36%.
- Gold valuation at year end took a hit due to lower gold prices in the latter half of the quarter resulting in margins being depressed by INR 37 crores. This is expected to be largely reversed in the next quarter.
- Golden Harvest scheme continues to drive customer acquisitions.
- Tanishq received the "RedDot: Best of the Best" award for innovative laser cut tube jewellery. RedDot is the most prestigious and coveted award in the world in the field of Product Design and the "RedDot: Best of the Best" is the highest award in the competition and is awarded for groundbreaking Design Innovation.
- Collections like Diamond Treats, Gulnaaz, Utsava and Preen were major hits during the year.
- In FY'19, Tanishq added record number of new stores, primarily in middle India towns. It added 34 stores, adding 87k square feet, on net basis.



#### **Watches**

- After recording strong revenue growth in first 3 quarters, Q4 had a modest growth of 7%. EBIT margin was at 5.5% impacted by lower gross margin due to product &channel mix and Ex gratia provisions made in Q4 for employees.
- The division had a good year with a revenue growth of 15%, led by launch of exciting products and refreshing collections across brands Titan, Fastrack and Sonata, during the year.
- Smart Products including wearables grew at a very strong rate of 80%+, crossing the milestone of sales of INR 100 crores in the financial year, leading the Company to reach the number 2 spot in Indian wearable market.
- E-commerce channel grew at the fastest rate during the year.
- The division added 6 Fastrack and 6 Helios stores in FY'19, on net basis in FY'19.

### **Eye Wear**

- Strong revenue growth of 20% driven by a healthy like-to-like sales growth of 14%, network expansion and commencement of frames distribution in this fiscal. The division served 3.5mn customers during FY'19.
- The division started manufacturing frames and lens at beginning of year and selling frames through the trade channel.
- Profits affected by continuing investments in brand through advertising
- 37 stores were added in FY'19, adding 24,000 sq. ft. of retail space, on net basis...



### Fragrances & Taneira

- Skinn remained the best seller in its category in departmental chain stores.
- Skinn crossed the 1 million unit sale landmark and INR 120 crores of sales (at consumer price) during the year.
- Taneira ended the year with 4 stores. After two years of experimenting and validating the consumer demand and retail economics, the business is now geared for calibrated expansion in FY'20.



### Performance – Subsidiaries and JV

### Titan Engineering and Automation Ltd (TEAL) - 100% owned Subsidiary

- TEAL had an excellent year with the revenues growing by 42% YoY. Both the segments, Aerospace and defence (A&D) and Automation solution business grew strongly.
- TEAL is witnessing a strong growth across the customers and a very healthy order wins.

### CaratLane (69.5% owned Subsidiary)

- Caratlane recorded revenue growth of 44% in FY'19, primarily due to network expansion.
- What was more impressive in the year, was the substantial increase in good gross margins in FY'19, compared to previous year, on the back of better pricing and product mix.
- Caratlane added 19 stores to its network, in FY '19, taking the total store count to 55.

### Favre Leuba (100% owned Subsidiary)

 New models (Raider Deep Blue 41 & Raider Sea King) that were launched during the year have been receiving good response.

#### **Mont Blanc**

• Opened 3 new stores in FY'19 to take the total count to 12 stores, leading to strong growth on back of network expansion.



### Retail Growth – Q4'19 and FY'19

	Q4'19		FY'	19
	Sales value growth	Like-to-Like growth	Sales value growth	Like-to-Like growth
Tanishq	20%	14%	22%	16%
World of Titan	9%	7%	5%	3%
Fastrack	8%	2%	6%	1%
Helios	14%	6%	24%	6%
LFS (for Watches)	20%	16%	23%	20%
Titan Eye+	21%	14%	20%	11%

**Note**: 1. Above retail growth is based on secondary sales (at consumer prices) in Titan branded retail stores (including franchisee stores) and LFS only. Reported revenue is based on secondary sales to consumers in L1 and L2 stores and primary sales to L3 stores, distribution partners and institutional clients. Consumer discounts, franchisee pay-outs and GST is netted off from consumer prices for reported revenue.

2. Retail network shown above represent sales of almost 100%, ~45% and ~75% of Jewellery, Watches and Eyewear businesses respectively on consumer price basis. The remaining sales is to the distribution channels and institutional clients.

## Total Income: Performance – Q4'19 and FY'19



Total Income <sup>(1)</sup> (in INR Crores)	Q4'18	Q4'19	Growth %
Watches	494	531	7%
Jewellery	3,292	3,986	21%
Eyewear	109	130	20%
Others / Corporate (2)	42	80	91%
Standalone	3,937	4,727	20%
Caratlane	84	138	66%
TEAL	117	101	-14%
Others/ Consol. Adj. (3)	(11)	(21)	
Consolidated	4,126	4,945	20%

FY'18	FY'19	Growth %
2,126	2,441	15%
13,036	16,030	23%
415	511	23%
165	267	62%
15,742	19,248	22%
293	421	44%
253	358	42%
(42)	(66)	
16,245	19,961	23%

#### Note:

- **1.** Total Income also includes other income.
- 2. Others include Accessories, Fragrances and Taneira business
- 3. Others include TTPL (divested in June'18) and Favre Leuba.

## EBIT Performance – Q4'19 and FY'19



EBIT (in INR Crores) (1)	Q4'18	Q4'19	Growth %
Watches	39	29	-26%
Jewellery	453	512	13%
Eyewear	2	(2)	
Others/ Corporate (2)	(50)	(62)	
Standalone	445	477	7%
Caratlane	(33)	(14)	
TEAL	17	20	
Others/ Consol. Adj. (3)	(13)	(18)	
Consolidated	416	464	12%

FY'18	FY'19	Growth %
272	316	16%
1,545	1,948	26%
2	(2)	
(110)	(220)	
1,710	2,042	19%
(82)	(38)	
20	60	
(48)	(54)	
1,599	2,009	26%

EBIT Margin	Q4'18	Q4'19
Watches	8.0%	5.5%
Jewellery	13.8%	12.8%
Eyewear	2.1%	-1.3%
Standalone	11.3%	10.1%

Consolidated	10.1%	9.4%

FY'18	FY'19
12.8%	13.0%
11.9%	12.2%
0.6%	-0.5%
10.9%	10.6%

9.8%	10.1%
------	-------

**Note:** 1. Above EBIT is before exceptional items.

- 2. Others include Accessories, Fragrances and Taneira business
- 3. Others include TTPL (divested in June'18) and Favre Leuba.
- 4. Provisions for investments in IL&FS group is part of Corporate expense.

# P&L – Q4'19 and FY'19 – Standalone Company



in INR Crores	Q4'18	Q4'19	YoY
Revenue from operations	3,917	4,672	19%
Other Income	20	55	
Total Income	3,937	4,727	20%
COGS	2,781	3,400	
Gross Profit	1,156	1,327	15%
Employee benefits expense	211	252	20%
Advertising	102	113	10%
Other expenses	367	451	23%
EBITDA	475	511	7%
Depreciation & Amortization	30	33	
<b>EBIT (before Exceptional Items)</b>	445	477	7%
Less: Finance expense	12	12	
Less: Exceptional Items	81	70	
Less: Tax	70	100	
PAT	282	295	4%

FY'18	FY'19	YoY
15,656	19,070	22%
86	179	
15,742	19,248	22%
11,420	13,987	
4,322	5,261	22%
762	879	15%
441	523	19%
1,299	1,679	29%
1,820	2,181	20%
110	139	
1,710	2,042	19%
48	44	
92	70	
408	553	
1,163	1,374	18%

#### Note:

- 1. Other expense includes provision of INR 46 crore for Q4 and INR 145 crores for FY'19, for the investments made in IL&FS group.
- 2. Exceptional items include INR 70 crores and INR 75 crore for impairment of Favre Leuba in FY'19 and FY'18 respectively.

# **Balance Sheet – Standalone Company**



in INR Crores	31-Mar-18	31-Mar-19
Fixed Assets	985	1,056
Intangible Assets	30	39
Investments	734	807
Other non-current assets	370	483
Inventories	5,749	6,719
Trade Receivables	193	358
Cash and Cash Equivalents	466	364
Other Bank Balances	146	637
Other Current Assets	723	1,007
Total Assets	9,396	11,470

Shareholders' Fund	5,194	6,182
Non-current liabilities	104	119
Short-term borrowings	-	-
Gold on Loan	1,604	2,288
Trade Payables	786	772
Other Current Liabilities <sup>(1)</sup>	1,708	2,109
Total Equity & Liabilities	9,396	11,470

#### Note:

1. Other Current Liabilities includes advances from customers under GHS scheme of an amount of INR 1,273 cr. and INR 1,041 cr. as on 31st Mar'19 and 31st Mar'18 respectively.

# **Capital Employed - Standalone**



in INR Crores	Segment Assets	
	31-Mar-18	31-Mar-19
Watches	1,354	1,502
Jewellery	5,611	6,742
Eyewear	287	394
Others	52	107
Corporate	2,092	2,725
Total	9,396	11,470

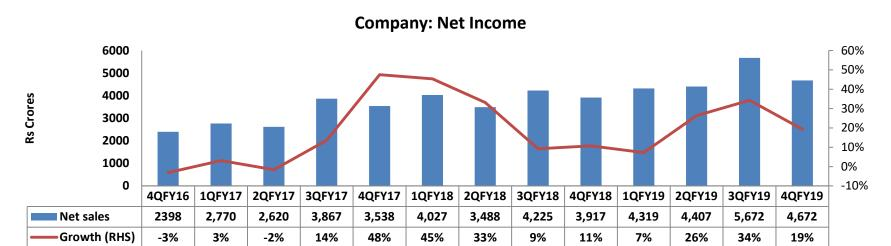
Segment	Liabilities
31-Mar-18	31-Mar-19
448	453
3,536	4,570
81	127
19	25
119	112
4,202	5,288

Capital Employed		
31-Mar-18	31-Mar-19	
906	1,049	
2,076	2,172	
206	267	
33	81	
1,974	2,613	
5,194	6,182	

**Note:** 1. Others include Accessories, Fragrances and Taneira.

• Jewellery liabilities increased primarily due to increase in Gold-on-Lease (GOL) and GHS deposits.





### **Company: PBT & Margin**

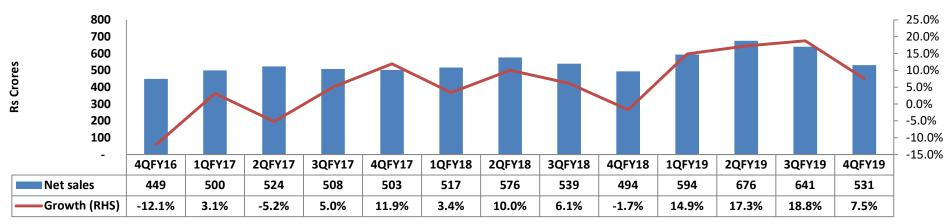


Note: 1. Financials of the Company do not include PED from Q1, FY '18 onwards due to its demerger into TEAL.

2. PBT is before exceptional items.





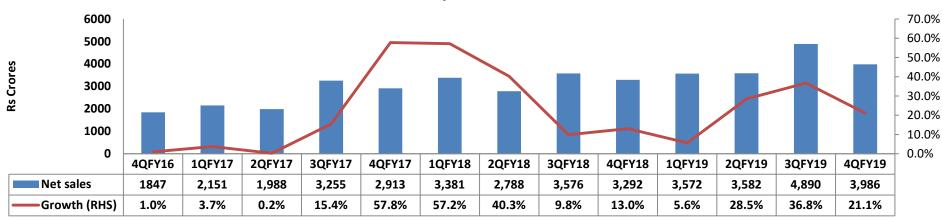


#### Watches: EBIT & Margin

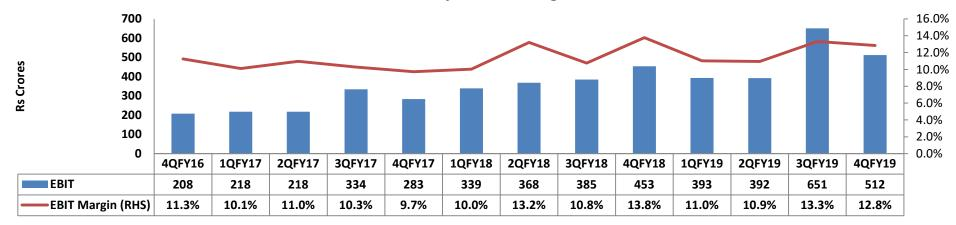






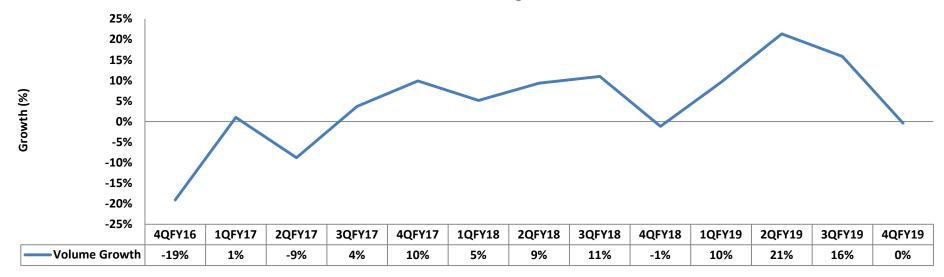


### **Jewellery: EBIT & Margin**

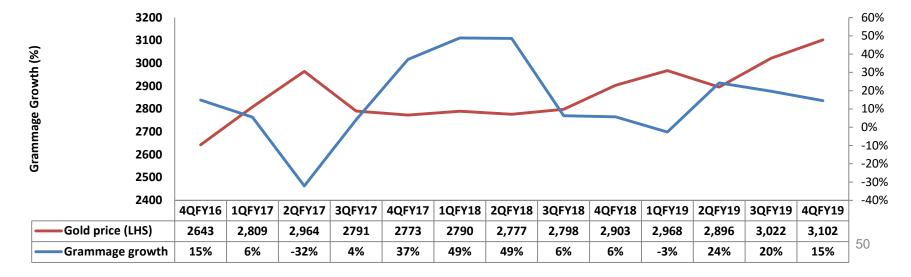






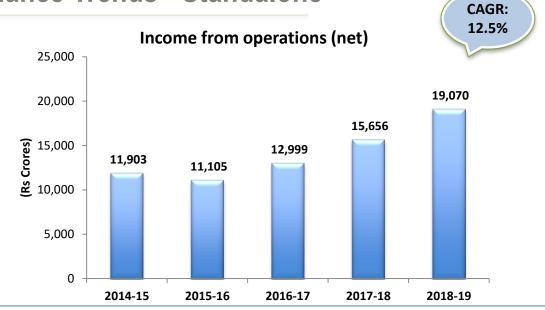


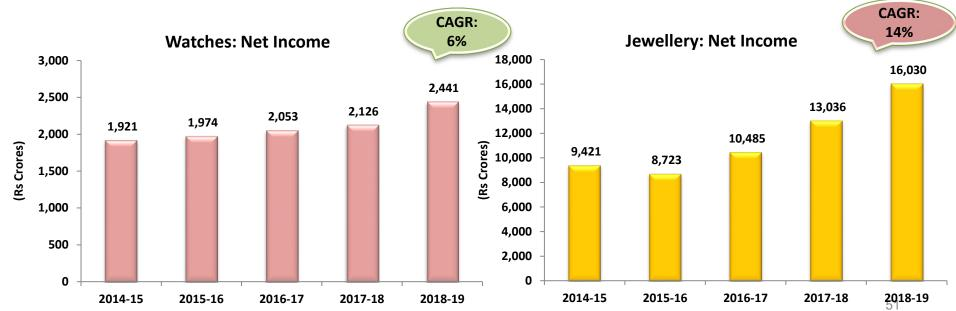
### Jewellery: Gold price (22kt) and Grammage growth

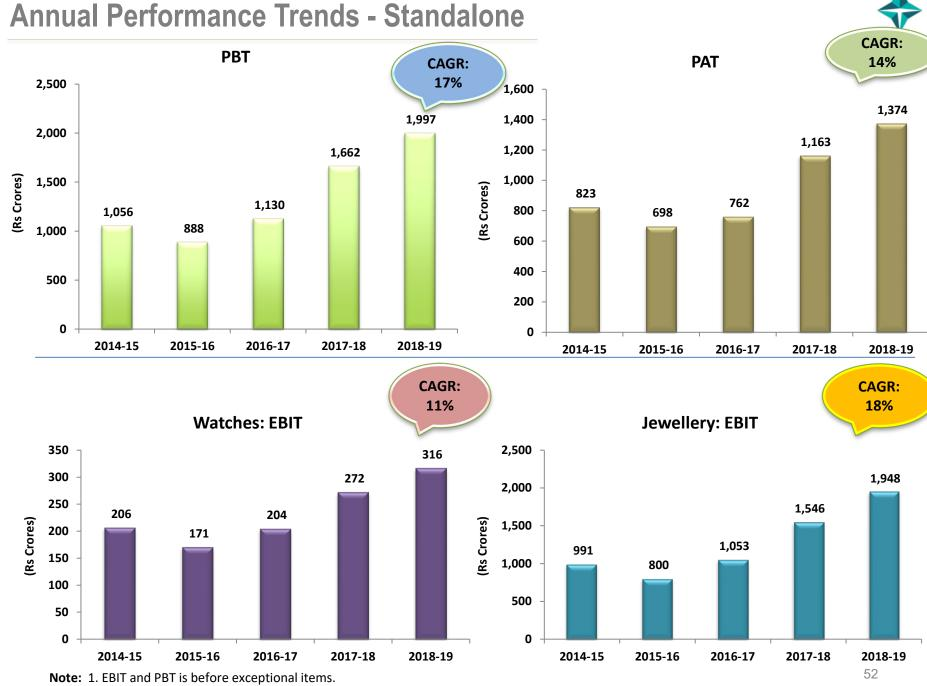








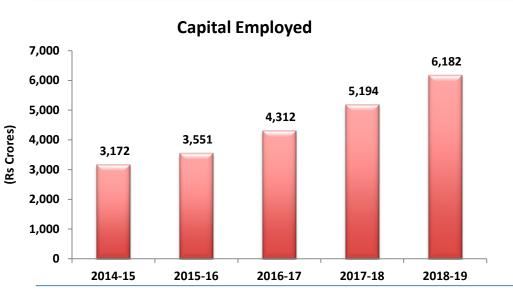


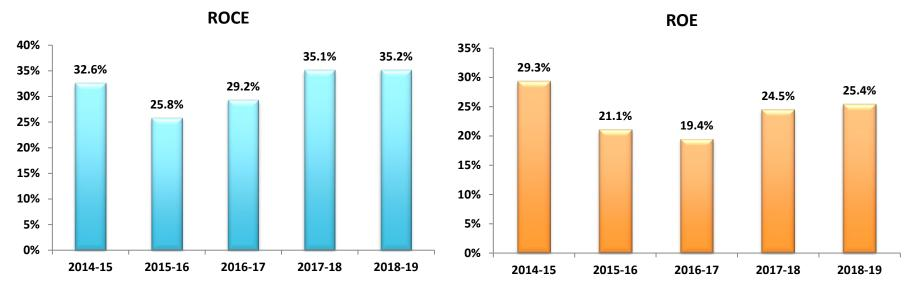


2. PAT is after exceptional item of INR 70 cr., INR 92 cr and INR 96 cr. for FY'19, FY'18 and FY'17 respectively.



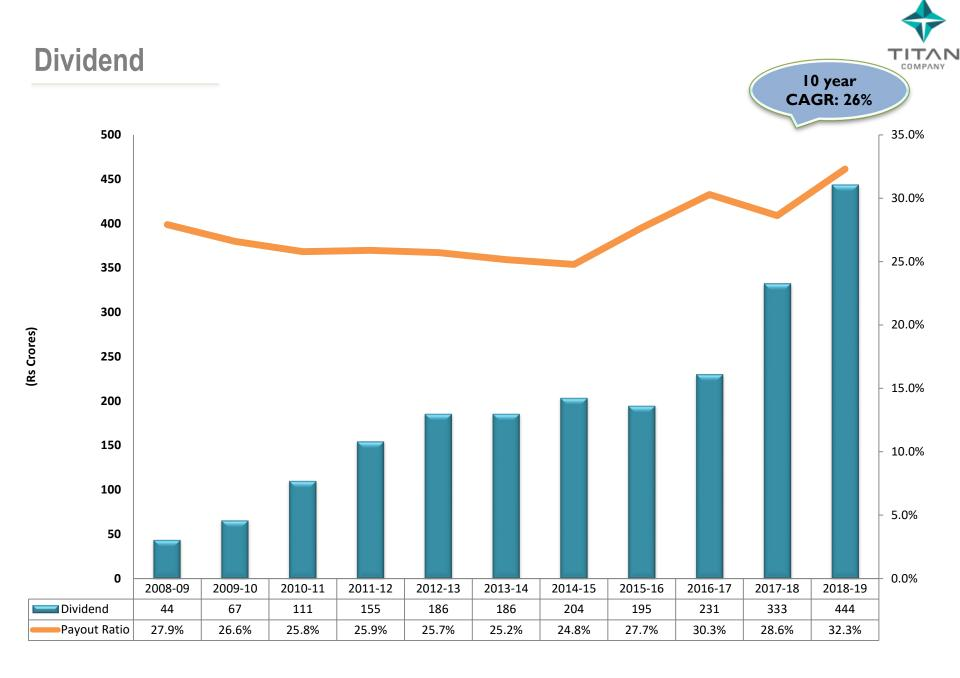






**Note:** 1. In above ROCE calculation, EBIT is before exceptional items.

2. In above ROE calculation, PAT is after exceptional item of INR 70 cr., INR 92 cr and INR 96 cr. for FY'19, FY'18 and FY'17 respectively.

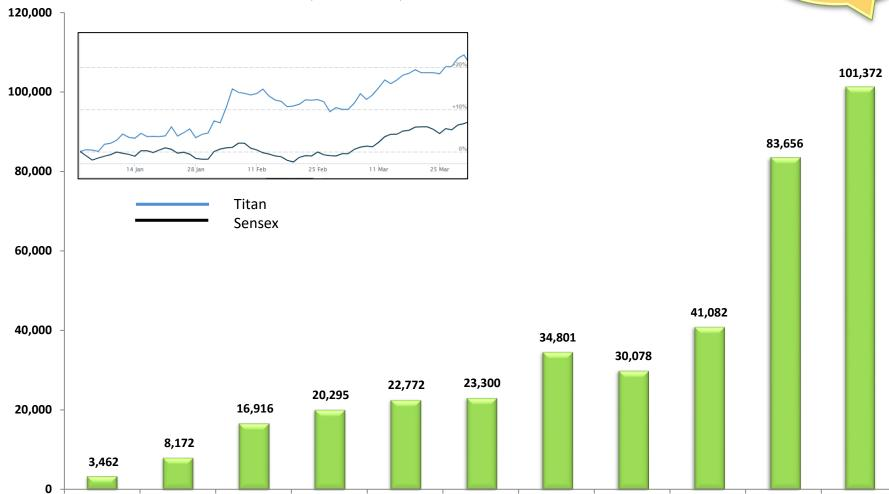


# **Market Capitalisation**

(Rs Crores)







2017-18

2018-19

2009-10

2008-09

2010-11

2011-12

2012-13

2013-14

2014-15

2015-16

2016-17

# **Awards and Recognitions**



- Titan wins in Pitch Top 50 Brands, 2018, in the 'Evergreens Category'.
- Fastrack wins at the Afaqs Foxglove awards 2018 for 'Shut the Fake up' campaign.
- Sonata wins the 'Best Brand Launch of the Year' at the 'Brand Equity Marketing Awards'.
- Tanishq received the "RedDot: Best of the Best" award for innovative laser cut tube jewellery. RedDot is the most prestigious and coveted award in the world in the field of Product Design and the "RedDot: Best of the Best" is the highest award in the competition and is awarded for groundbreaking Design Innovation.
- Tanishq received the 'World Branding Award' in London at Kensington Palace. Tanishq was the only brand selected from India.
- Tanishq won 'Excellence in customer service and sales process initiative' at the 'Retail Jewellers Guild Awards'.
- Tanishq won the "Images Excellence Awards for Jewellery Retail" at IMAGES Fashion Awards 2019.
- Titan Eyeplus felicitated by NASSCOM in the Special Category 'Best use of technology by an enterprise for Excellent Customer Service'.
- Titan Eyeplus wins Bronze in the prestigious ACEF Asian Leadership Awards.
- Titan Eyeplus won at the 'International Customer Experience Awards' in 'Best Customer Experience Strategy' category, hosted by CXInternational in Amsterdam and judged by 84 CEOs and global customer experience specialists. Jury was impressed with the brand's transforming NPS.
- Titan Company accredited 'Best Employer Award' by Tamil Nadu Government under the category of 'Employing most number of differently abled personnel.'
- Titan manufacturing units won multiple Health & Safety awards from 'National safety council'.

# Sustainability @ Titan



### Formally defined CSR Policy in line with the company's vision

The CSR focus at Titan will continue be driven by broad themes such as upliftment of the underprivileged girl child, Skill development for the under privileged and support for Indian Arts, Crafts and Heritage. We will also support local causes that are supportive of our neighborhood wherever we are present. Besides this we will continue our engagement pertaining to the Design Impact Awards program for social chage,a program launched last year

program for social d	program for social chage,a program launched last year		
Area	Key Initiatives		
Girl Child / Education	Remedial Education and holistic engagement with Girl child in two most backward locations of TN and Karnataka . (13168 children for remedial support and 1 Lakh children over five years on holistic engagement).412 girls have written class X exams Titan ECHO helped raise funds for over 20500 girl children , and also sensitize over 4 lakhs individuals on child abuse / good touch bad touch		
	Support for higher education through Titan scholarship program , focus more on girl children , and affirmative action. 143 new scholarships handed over last year.		
	Enabling school education for the tribal child and capacity building through D.Ed program as part of Affirmative Action initiative.		
Skill development for underprivileged	Titan LeAP skill for employment and employment continues at multiple centers in Bangalore and Chennai.		
	During the course of the year 23k youth have been skilled. Out of which 285 children are persons with disabilities.		
Support to Indian Arts Crafts and heritage	Working with two craft communities one in Benares, & one with the youth of Kashmir for revival & enable market linkages, besides design support, second year of support.		
Design Impact Awards for Social Change	The first tranche of payouts to the DIA awardees have been made. Currently capacity building engagements are on with the grantees.		
Responsible citizenship	Titan-NABARD partnership for watershed program, at Cuddalore and Integrated village development program at Uttarakhand (post disaster) continues		
	Happy eyes - eye care : program going on, reaching out to underprivileged and has covered about 1.43 Lakh children's / adults so far.		
	Our prevention of substance abuse program in schools in Sikkim has been completed, and has reached out to more than 70k children, peer educators, community members and counsellors, created a huge awareness.		
Others	Work in progress pertaining to rejuvenation of Veerasandra lake , basic work to be completed by monsoon		
	Rejuvenation of veerasandra lake commenced.		
	We have logged in more than 20000 man-hours of volunteering so far 57		
	Annual Spends on CSR for 2018-19: INR 31.61 Cr		

# **Thank You**

