

SEC 40 / 2020-21

The General Manager, DCS – CRD BSE Limited Corporate Relationship Department 1st Floor, New Trading Ring Rotunda Building, P J Towers Dalal Street, Fort, MUMBAI - 400 001 Scrip Code: **500114** 10th August 2020

The General Manager, DCS – CRD National Stock Exchange of India Ltd Exchange Plaza, Bandra-Kurla Complex, Bandra (East), MUMBAI - 400 051 Symbol: **TITAN**

Dear Sirs,

Sub: First quarter earnings call for Q1 FY 2020-21 - Investors Presentation

Further to our communication dated 6th August 2020, attached is a copy of the investor presentation regarding first quarter earnings as required under Regulation 30 of SEBI (Listing Obligations & Disclosure Requirements) Regulations, 2015.

Kindly take the same on record and acknowledge receipt.

Yours truly, For TITAN COMPANY LIMITED

Dinesh Shetty General Counsel & Company Secretary

Encl. As stated

Titan Company Limited

'INTEGRITY' No.193, Veerasandra, Electronics City P.O Off Hosur Main Road, Bengaluru - 560 100 India, Tel : 91 80 - 67047000, Fax : 91 80 - 67046262 Registered Office No.3, SIPCOT Industrial Complex Hosur 635 126 TN India, Tel 91 4344 664 199, Fax 91 4344 276037, CIN: L74999TZ1984PLC001456 www.titancompany.in

A TATA Enterprise



Titan Company Limited

Earnings Presentation – Q1 FY '21 (For quarter ended 30th June 2020)

10th August, 2020

Disclaimer



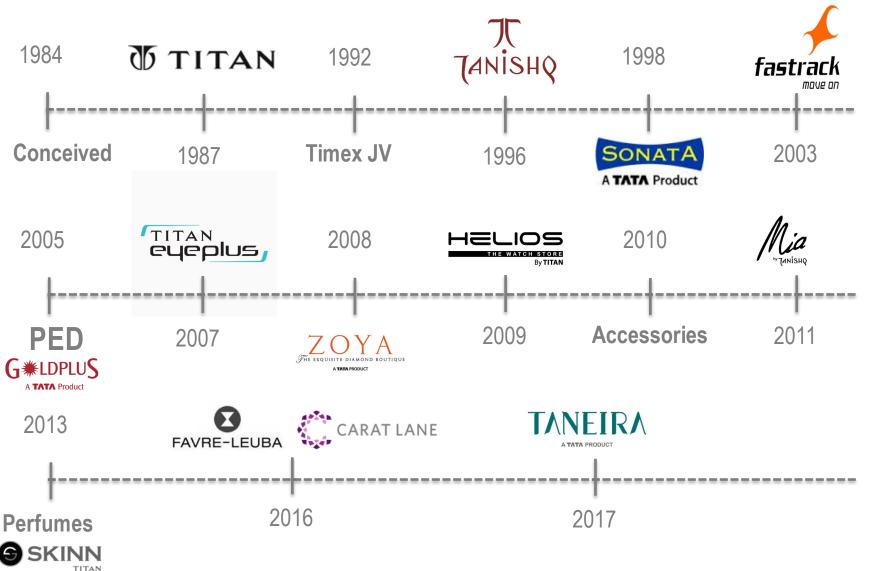
This document, which has been prepared by Titan Company Limited (the "Company"/"we"/"our"), are solely for information purpose and do not constitute any offer, invitation, recommendation, invitation to purchase or subscribe for any of the securities, and shall not form the basis of or be relied on in connection with any contract or binding commitment whatsoever.

Certain statements are included in this release which contain words or phrases such as "will," "aim," "will likely result," "believe," "expect," "will continue," "anticipate," "estimate," "intend," "plan," "contemplate," "seek to," "future," "objective," "goal," "project," "should," "will pursue" and similar expressions or variations of these expressions that are "forward-looking statements". Actual results may differ materially from those suggested by the forward-looking statements due to certain risks or uncertainties associated with our expectations with respect to, but not limited to, our ability to implement our strategy successfully, the market acceptance of and demand for our products, our growth and expansion, the adequacy of our allowance for credit to franchisees, dealers and distributors, technological changes, volatility in income, cash flow projections and our exposure to market and operational risks. By their nature, certain of the market risk disclosures are only estimates and could be materially different from what may actually occur in the future. As a result, actual future gains, losses or impact on net income could materially differ from those that have been estimated.

In addition, other factors that could cause actual results to differ materially from those estimated by the forwardlooking statements contained in this document include, but are not limited to: general economic and political conditions in India and the other countries which have an impact on our business activities; inflation, unanticipated turbulence in interest rates, foreign exchange rates, the prices of raw material including gold and diamonds, or other rates or prices; changes in Indian and foreign laws and regulations, including tax and accounting regulations; and changes in competition and the pricing environment in India. The Company may, from time to time make additional written and oral forward-looking statements, including statements contained in the Company's filings with SEBI and the Stock Exchanges and our reports to shareholders. The Company does not undertake to update any forward-looking statements that may be made from time to time by or on behalf of the Company, to reflect events or circumstances after the date thereof.

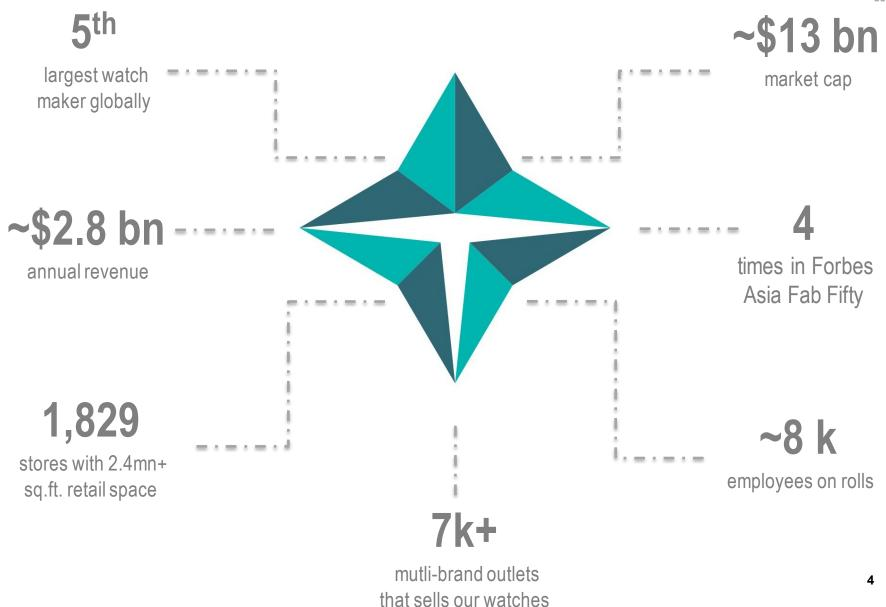
The Journey





Titan Today





Our Strengths





Design and Development

800+ New time products every yearreddot Award to 2 Edge watchesDifferentiated Jewellery CollectionsCustomized lenses with 3D visual mapping

Manufacturing

12 Manufacturing and assembly facilities State of the art Karigar Centres for Jewellery Components exported to Swiss watch makers 3600+ employees engaged in factories

Brand Building

Tanishq: India's leading Jewellery brand Titan: Our flagship watch brand Raga: Exclusive women's watch brand Fastrack: India's largest youth brand Sonata: India's largest selling watch brand Retail and Customer Service

Exceptional Customer Experience Merchandising Effectiveness Impactful Retail Identities Engagement of store staff Extensive After Sales Service network

Our Brands





Jewellery Division

Jewellery







Brands

TANISHQ: flagship brand ZOYA: luxury segment play MIA: Tanishq sub-brand for faishonable fine jewellery CARATLANE: a Tanishq partnership, omni-channel

Manufacturing

Studded jewellery manufactures mostly in-house Plain gold jewellery mostly outsourced 3 manufacturing facilities 4 state of the art karigar centers: Industry best practice

Points of Sale

Largest jewellery retailer in the country Jewellery sales through EBO and ecommerce EBO: Tanishq, Zoya, Mia, Caratlane Ecommerce: <u>www.tanishq.co.in</u>, <u>www.caratlane.com</u> <u>www.miabytanishq.com</u>

Design Excellence

Key product differentiator Capability for in-house design of many collections

Jewellery


























www.tanishq.co.in

A TATA PRODUCT

JC Janishq

Our Rakhi surprise is worth a day's wait!



Watches Division

Watches - Overview





6 major in-house brands & 7 licensed brands

6, state of the art, watch and component manufacturing/assembly plants

EBO: World of Titan, Fastrack Stores **MBO:** present across 7k+ dealers/ MBOs LFS: Large format departmental stores ECOM: www.titan.co.in , www.fastrack.in, www.sonatawatches.in, www.helioswatchstore.com **EXPORTS:** 1,800 POS in 31 countries

Customer Service

Largest network of exclusive service centers 653 watch care centers in 275 towns

Sophisticated Design & Development

Core strength: Industrial, Retail and Graphic design Numerous international award-winning designs

Watches - Manufacturing





Watch factory, Hosur



Watch Assembly, Hosur





Watches-Stores



'World of Titan' Store





Eyewear Division

Eye Wear





Brands

TITAN EYE PLUS: Retail brand TITAN: main in-house frames and lenses brand FASTRACK and GLARES: in-house sunglasses brand LICENSED BRANDS: for frames and lenses

Manufacturing

State of the art lens lab in Chikkaballapur Satellite lens labs in major cities to improve turn around time

Frame and lens manufacturing facility

Points of Sale

TITAN EYE PLUS: India's largest optical retail chain Sunglasses are sold through departmental store kiosks and MBO format also EBO: TITAN eyeplus Ecommerce: <u>https://www.titaneyeplus.com</u>

Differentiators

Zero-error testing; Vision check online Remote eye testing at stores Tie-up with Sankar Nethralaya for training of store staff and optometrists





In-house brands Frames VTITAN EYEF Fastrack Sunglasses Fastrack GLARES by TITAN

Manufacturing

Integrated Eyewear facility - Chikkaballapur

Lens Labs







#BeatTheBadBlue

Protect from harmful digital light.

Use Blue Filter Lenses.









Blue Coating

Anti- Reflective Scrat

Scratch- Resistant UV Protection



Fragrances & Taneira

Fragrances





Brands

SKINN by Titan

Fine French perfumes at very attractive price points Entry into body mist category in FY 18- Skinn Kissed

Manufacturing

Manufactured in France by celebrated perfumers, and distilled from the finest ingredients Bottled in France and India

Points of Sale

Sold through World of Titan Channel, key departmental store chains and Ecommerce One of the highest selling perfumes in all departmental stores Plans to strengthen the distribution further in the coming year Packaging innovations for trial and gifting Ecommerce: <u>https://www.skinn.in</u>

Differentiators

Exceptional fragrances at a very attractive price point Similar products from international competition at very high price points

Domestic branded competition almost non existent

THE NEW COLOUR OF CLASS. AMALFI BLEU.

SKINN AMALEI BLEU

EAU DE TOILETTE

THE FRESH NEW FRAGRANCE FOR MEN AND WOMEN. SKINN

Fine French Perfumes

by TITAN

Taneira





- This youngest brand of Titan Company Ltd was launched as pilot in Feb 2017 with 2 stores in Bangalore.
- Anchored in special occasion wear Sarees from across India.
- Evolved as a natural extension of Titan's proposition self expression and design.
- Large, unorganized, deeply Indian 5,000 year old category (like Jewellery).
- 12 Stores as of 30th June '20.



Taneira - Stores











Q1 Performance



Company

- Revenue for the company declined by 74% in the quarter due to the complete loss of sales in April, limited number of stores that could be re-opened in May and June and the gradual recovery in footfall in reopened stores. Company sold INR 601 cr. of bullion (recorded as other operating income) to reduce inventory levels and borrowings.
- Revenue growth of May & June month was at about 15% and 63% of the revenue of corresponding months of previous year (excluding bullion sale).
- The Company therefore ended up with an unprecedented loss situation despite significant progress being made on its 'War on Waste' program, with focus on all costs.
- Number of stores that have been reopened is 83% as on 30th June and 97% till date. However, all stores are not operating on all days in all states due to intermittent lockdowns and local restrictions.
- The Company has managed the cash situation very well and the bullion sale of INR 601 cr helped the Company turn net cash positive in the quarter despite the low level of revenues.
- Advertisement expenses have been cut down in the quarter in line with the low level of activity. As situation improves, it will be scaled up.
- Company is expecting recovery rate to improve quarter after quarter with revenue in the fourth quarter to atleast reach pre Covid levels.



Q1 Performance – Standalone

Jewellery

- Revenue for the division declined by 71% (excluding bullion sales). Revenue growth in May & June month was at about 20% and 72% compared to the same months of previous year.
- Lockdown led to zero sales in the month of April, a month which should have seen very high sales normally due to 'Akshaya Tritiya' festival.
- The recovery has been better than originally envisaged on the back of higher share of wedding jewellery sales (despite the deferment of many weddings), good sales coming from GHS scheme, and investment led demand leading to higher gold coin sales. The division is targeting for full recovery in the fourth quarter.
- The division sold gold in the bullion market worth INR 601 cr. at market rates to optimize the inventory levels that were built-up in March for the upcoming 'Akshaya Tritiya' festival.
- Gross margins in the business have suffered as studded ratio was lower at 18% compared to 25% in the previous year. We believe this is due to better recovery of the demand for plain gold jewellery and the fact that metros, which are the key markets for studded, were more affected by the pandemic.
- Gold prices have been on sharp uptrend for more than a year and gold is now being considered as an attractive asset class too.



Watches & Wearables

- As Watches and Wearables are considered to be a distinctly discretionary category, the impact of the pandemic was severe for the division. The division also had a large share of mall stores, most of which were closed for the quarter. Trade channels also were hit badly. Recovery rate was highest in ecommerce and retail (WOT, Fastrack and Helios) channels and lowest in Large Format Stores that are primarily located in malls.
- Revenue was consequently down by 90%. Revenue growth of May & June month was at about 5% and 23% respectively.

Eye Wear

- The Eyewear category, that requires extended store level interaction with customer also was impacted severely. Revenue was down by 80%. Revenue growth of May & June month was at about 15% and 35% respectively.
- The division closed 15 stores during the quarter, on net basis, ending up with a reduction of about 8K sq. feet of retail space.



Other business - Fragrances, Indian dress wear and Accessories

- Other business declined by 88%.
- It has been a slow recovery particularly for the 'Indian dress wear' business with the recovery rate being around 40% in June.
- Taneira launched Florelle collection, an exclusive collection of silk linen sarees inspired by the season of bloom.



Titan Engineering and Automation Ltd (TEAL) - 100% owned Subsidiary

 TEAL did very well in the quarter with decent order bookings and recorded a revenue decline of only ~19% in Q1'21. The Company received orders for supplying components from ventilators and medical devices capable of detecting TB & Covid-19. While the order flow has slowed down a bit, there have been no cancellation of orders in hand and many customers particularly in the automation business have been seeking deliveries earlier. The aerospace business is however expected to get hit due to the demand situation as the year progresses.

CaratLane (72.3% owned Subsidiary)

- CaratLane did relatively well in the quarter with revenue in May and June months at 23% and 85% respectively compared to the same months of the last year.
- CaratLane's offline sale was impacted more as many of its stores are located in malls. However, the online channel did exceptionally well once the e-commerce lockdown restrictions shipment of on non-essentials were lifted. Number of stores re-opened were 75% at end of the quarter and 85% till date.
- The brand launched a new feature, CaratLane Live, which enables customers to do video chats with jewellery consultants and get a real time view of jewellery designs.

Retail Network



	Net Additions (in Q1'21)		As on 30 th Jun'20		
	Stores	Square Feet	Stores	Towns	Sq. Ft.
Tanishq	6	17K	333	207	1.25mn
Zoya	0	0	4	3	18K
CaratLane	0	0	92	33	76K
Mia	1	0.3K	39	20	13K
WOT	6	4K	505	221	411K
Fastrack	(1)	(0.6K)	182	84	91K
Helios	1	0.6K	93	42	78K
Titan Eye+	(15)	(8K)	569	223	378K
Taneira	0	0	12	5	44K
Total	(2)	13K	1,829	289	2.4mn



	June-month		
	Sales value growth	Like-to-Like growth	
Tanishq	(23%)	(18%)	
CaratLane	(47%)	(41%)	
World of Titan	(59%)	(51%)	
Fastrack	(64%)	(58%)	
Helios	(51%)	(29%)	
LFS (for Watches)	(86%)	(84%)	
Titan Eye+	(46%)	(44%)	

1. Above retail growth is based on secondary sales (at consumer prices) in Titan branded retail stores (including franchisee stores) and LFS only. Reported revenue is based on secondary sales to consumers in L1 and L2 stores and primary sales to L3 stores, distribution partners and institutional clients. Consumer discounts, franchisee pay-outs and GST is netted off from consumer prices for reported revenue.

2. Retail network shown above represent sales of almost 100%, ~45% and ~80% of Jewellery, Watches and Eyewear businesses respectively on consumer price basis. The remaining sales is to the distribution channels and institutional clients.

3. For LTL growth, only those stores were considered which opened before 1st June, 2019 and also re-opened after lockdown before 1st June, 2020. Some of these LTL stores stayed closed for some of the days in June'20 due to local restrictions. 32

P&L – Q1'21 - Standalone

in INR Crores	Q1 '20	Q1 '21	YoY
Revenue from Operations			
- Sale of products/ services	4,885	1,251	-74%
- Other operating revenue	54	611	
Other Income	56	39	
Total Income	4,996	1,901	
COGS	3,613	1,478	
Gross Contribution	1,382	423	-69%
Employee benefits expense	245	222	-10%
Advertising	134	16	-88%
Other expenses	381	392	3%
Total Overheads	761	630	-17%
EBITDA	621	(207)	
Depreciation & Amortization	68	82	
EBIT (before exceptional items)	553	(289)	
Less: Finance expense	30	46	
PBT (before exceptional items)	523	(335)	
Less: Tax	152	(65)	
РАТ	371	(270)	

IND AS 116 Impact (in INR Crores)	Q1 '20	Q1 '21
Other Income	2	3
Other expenses	(49)	(53)
Depreciation	33	37
Finance costs	20	23
PBT	(2)	(3)

33





Total Income ⁽¹⁾ (in INR Crores)	Q1 '20	Q1 '21	Change %	Mix - Q1'21
Jewellery	4,047	1,182	-71%	91%
Watches	715	75	-90%	6%
Eyewear	149	30	-80%	2%
Others / Corporate (2)	85	13	-84%	1%
Standalone (w/o bullion sale)	4,996	1,300	-74%	100%
Jewellery - Bullion sale		601		
Standalone	4,996	1,901	-62%	
Caratlane	133	44	-67%	
TEAL	95	77	-19%	
Others/ Consol. Adj. (3)	(15)	(1)		
Consolidated	5,208	2,020	-61%	

Note:

1. Total Income also includes other income.

2. Others include Accessories, Fragrances and Taneira business

3. Others include Favre Leuba.



EBIT (in INR Crores)	Q1 '20	Q1 '21
Jewellery	442	(54)
Watches	128	(164)
Eyewear	(11)	(31)
Others/ Corporate (1)	(5)	(40)
Standalone	<mark>5</mark> 53	(289)
Caratlane	(5)	(14)
TEAL	15	7
Others/ Consol. Adj. ⁽²⁾	(10)	(14)
Consolidated	554	(309)

Note: 1. Others include Accessories, Fragrances and Taneira business 2. Others include TTPL (divested in June'18) and Favre Leuba.



in INR Crores	Segment Assets	
	31-Mar-20	30-Jun-20
Watches	2,143	2,050
Jewellery	8,225	7,268
Eyewear	495	475
Others	217	226
Corporate	2,108	3,175
Total	13,188	13,194

Segment Liabilities		
31-Mar-20	30-Jun-20	
775	668	
4,450	4,549	
234	212	
91	99	
814	1,260	
6,364	6,788	

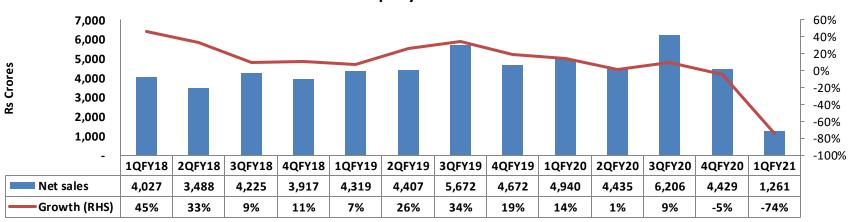
Capital Employed		
31-Mar-20	30-Jun-20	
1,368	1,382	
3,775	2,719	
261	263	
126	127	
1,294	1,915	
6,824	6,406	

Note: 1. Others include Accessories, Fragrances and Taneira.

- Assets of Jewellery division is lower due to the tighter inventory management and bullion sale in commodity exchange (MCX).
- Capital employed of Corporate is higher due to increase in net cash.

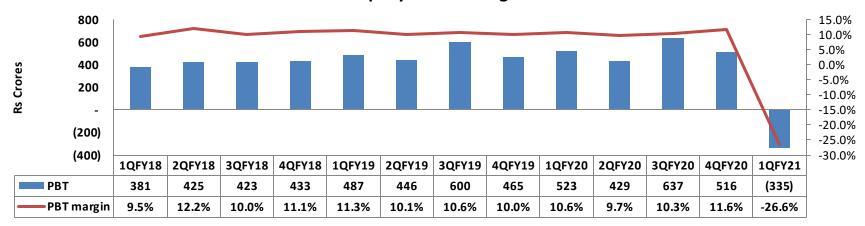
Performance Trends





Company: Revenue

Company: PBT & Margin

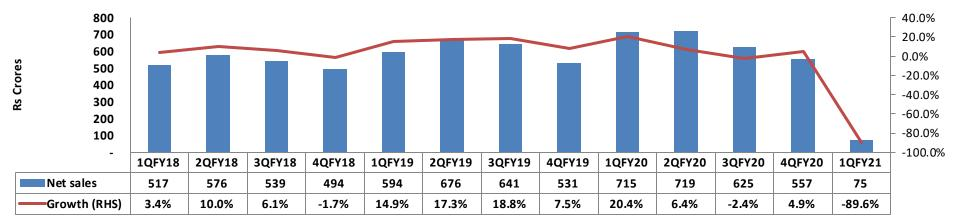


Note: 1. Financials of the Company do not include PED from Q1, FY '18 onwards due to its demerger into TEAL.

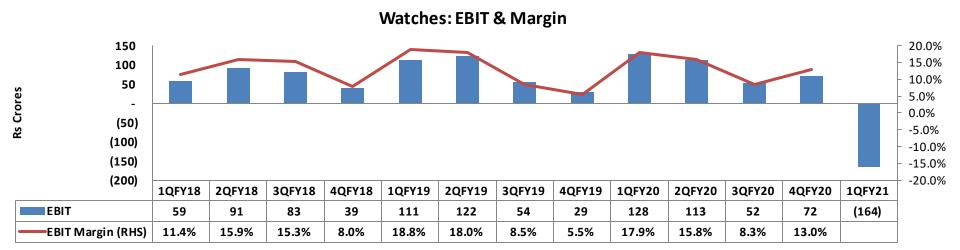
2. Q1'21 revenue is before bullion revenue of INR 601 cr.

3. PBT is before exceptional items.



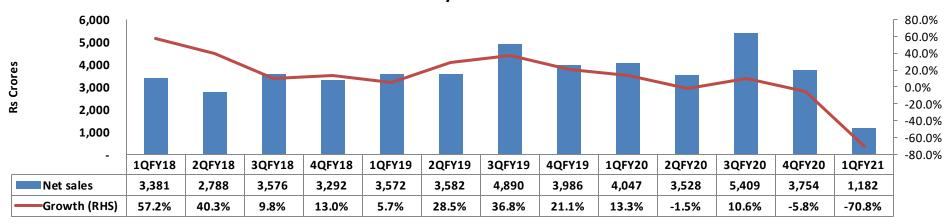


Watches: Total Income

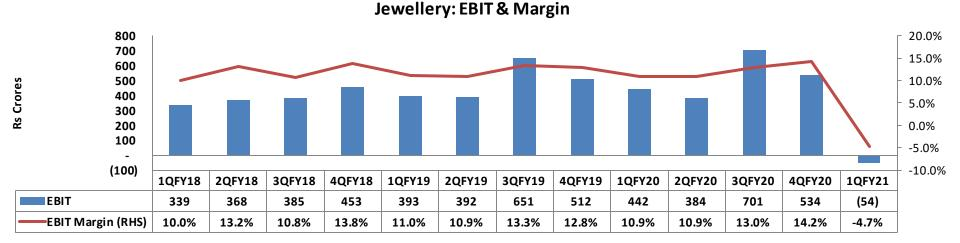


Note: 1. PBT is before exceptional items.





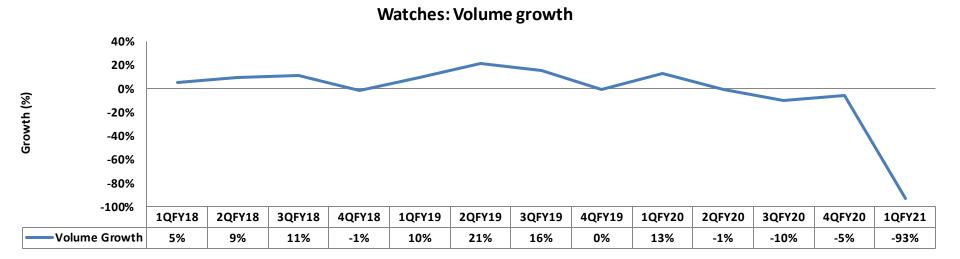
Jewellery: Total Income



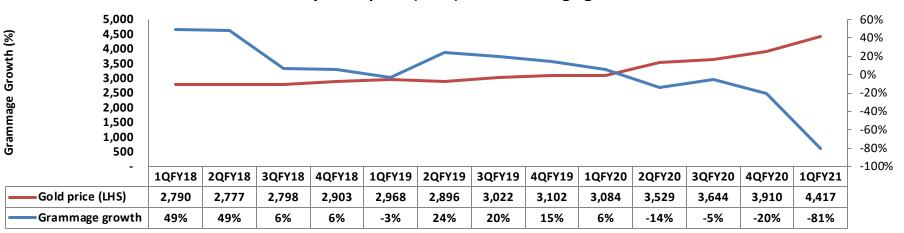
Note: 1. Q1'21 revenue is before bullion revenue of INR 601 cr. 2. PBT is before exceptional items.

40



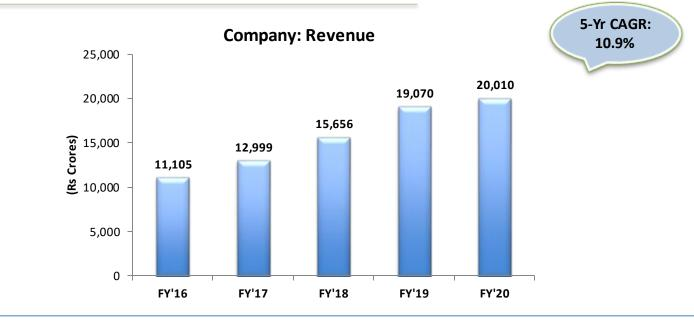


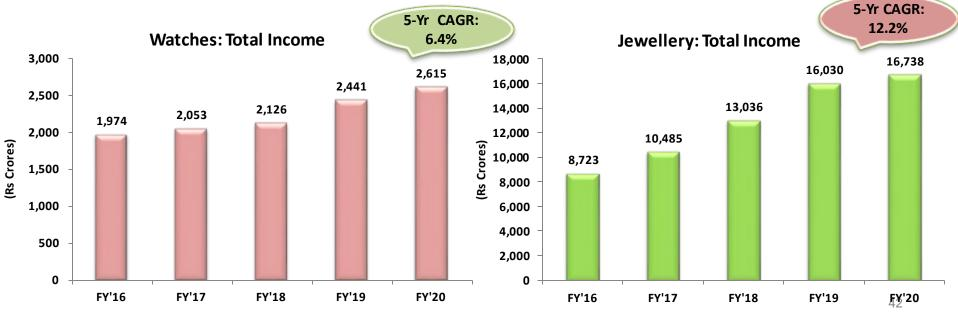
Jewellery: Gold price (22kt) and Grammage growth

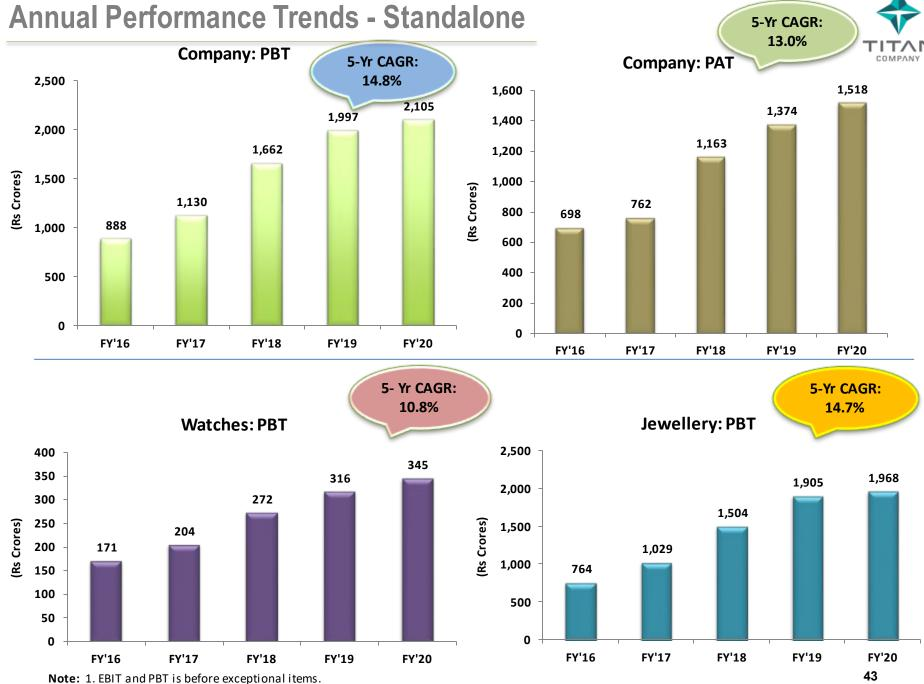


Annual Performance Trends - Standalone





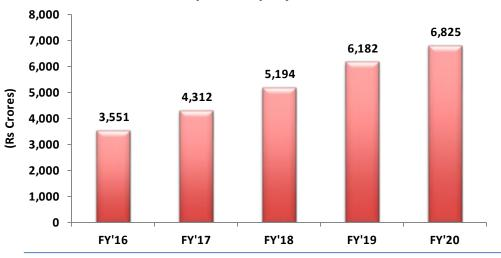




2. PAT is after exceptional item of INR 70 cr., INR 92 cr and INR 96 cr. for FY'19, FY'18 and FY'17 respectively.



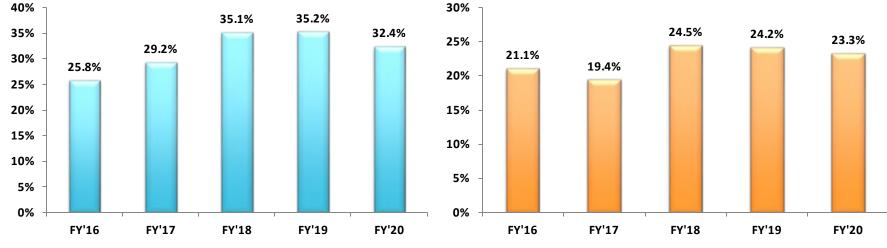
Annual Performance Trends – Standalone



Capital Employed

ROCE



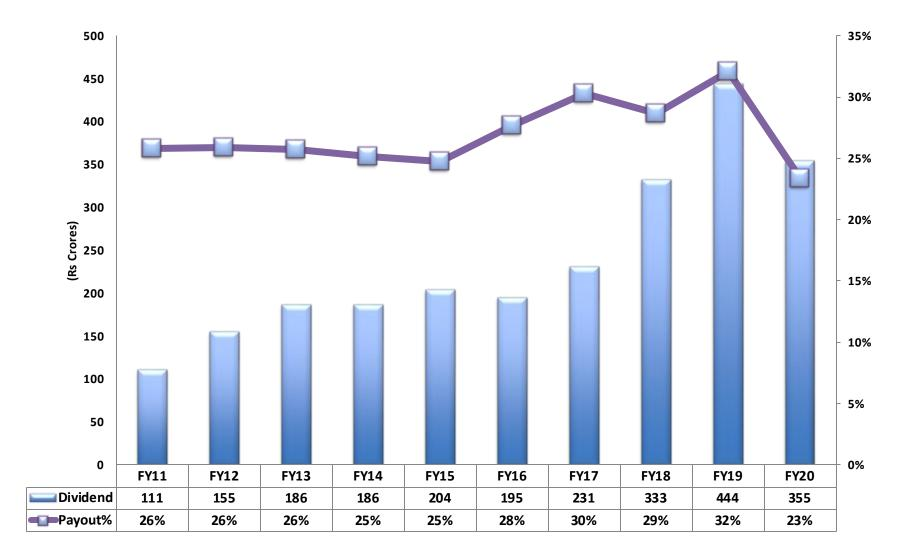


Note: 1. In above ROCE calculation, EBIT is before exceptional items.

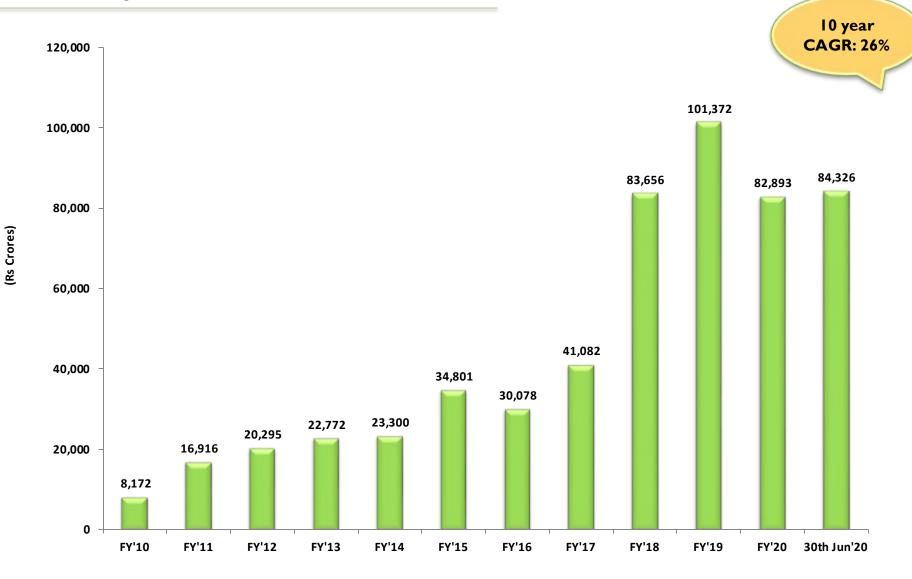
2. In above ROE calculation, PAT is after exceptional item of INR 70 cr., INR 92 cr and INR 96 cr. for FY'19, FY'18 and FY'17 respectively.

Dividend





Market Capitalisation



COMPANY



CSR focus at Titan will continue be driven by broad themes such as upliftment of the underprivileged girl child, Skill development for the under privileged and support for Indian Arts, Crafts and Heritage. We will also support local causes that are supportive of our neighborhood wherever we are present as part of our responsible citizenship initiative.

Area	Key Initiatives
Girl Child / Education	Across all our partners who are in this space, there has been a significant focus on bringing in technology to reach out to the children. Teacher capacity building is in progress through Agastya teacher training program and we have completed one batch so far during the year.
Skill development for underprivileged	There has been a good response from the youth who have enrolled online for the employability skill program. We have started conducting on line training for the students in our LEAP centre and also for the final year engineering students from select tier 3 colleges of Anna University
Support to Indian Arts Crafts and heritage	Craft community in Benares continues to progress with precautions in place from COVID. New designs are being shared with the beneficiary groups.
Design Impact Awards for Social Change	While the progress with the Grantees is a bit slow due to Covid, we have embarked on a new program – Design Impact Movement that aims to bring in Design thinking for social change amongst the student / youth community
Responsible citizenship	The Company's programs in Uttarakhand continue to progress well. The integrated Village Development and also Watsan programs are being carefully managed by the active and safe involvement of the community.
Others	As part of COVID support we are augment support to the Girl Child program, in the communities where they come in from to ensure we ring fence our programs and the community we work in from any adverse effect of COVID.

Thank You

