

# **Titan Company Limited**

Delivering value by creating brands

Earnings Presentation – Q1 FY '19 (For quarter ended 30th June, 2018)

03<sup>rd</sup> August, 2018

### Disclaimer

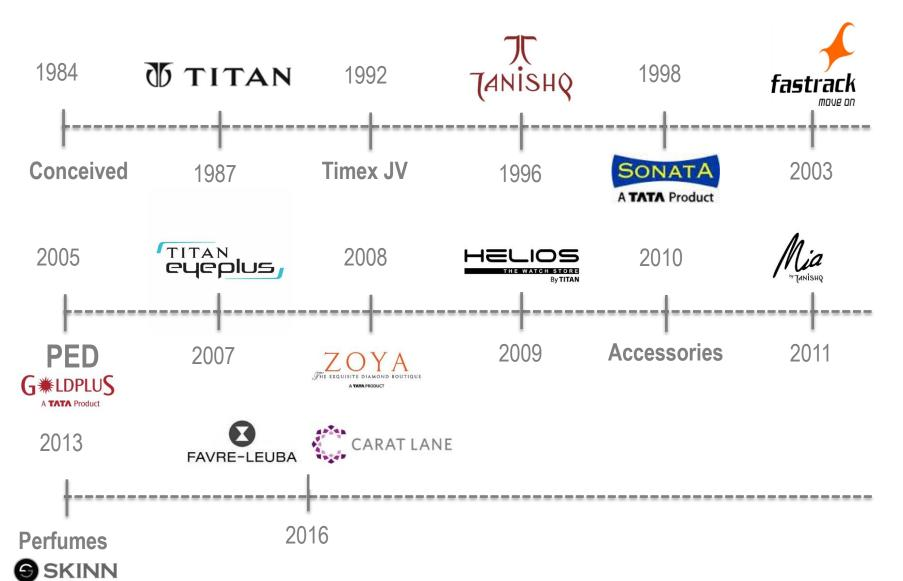


Certain statements are included in this release which contain words or phrases such as "will," "aim," "will likely result," "believe," "expect," "will continue," "anticipate," "estimate," "intend," "plan," "contemplate," "seek to," "future," "objective," "goal," "project," "should," "will pursue" and similar expressions or variations of these expressions that are "forward-looking statements." Actual results may differ materially from those suggested by the forward-looking statements due to certain risks or uncertainties associated with our expectations with respect to, but not limited to, our ability to implement our strategy successfully, the market acceptance of and demand for our products, our growth and expansion, the adequacy of our allowance for credit to franchisees, dealers and distributors, technological changes, volatility in income, cash flow projections and our exposure to market and operational risks. By their nature, certain of the market risk disclosures are only estimates and could be materially different from what may actually occur in the future. As a result, actual future gains, losses or impact on net income could materially differ from those that have been estimated.

In addition, other factors that could cause actual results to differ materially from those estimated by the forward-looking statements contained in this document include, but are not limited to: general economic and political conditions in India and the other countries which have an impact on our business activities; inflation, unanticipated turbulence in interest rates, foreign exchange rates, the prices of raw material including gold and diamonds, or other rates or prices; changes in Indian and foreign laws and regulations, including tax and accounting regulations; and changes in competition and the pricing environment in India. The Company may, from time to time make additional written and oral forward-looking statements, including statements contained in the Company's filings with SEBI and the Stock Exchanges and our reports to shareholders. The Company does not undertake to update any forward-looking statements that may be made from time to time by or on behalf of the Company, to reflect events or circumstances after the date thereof.


## The Journey





## **Titan Today**





mutli-brand outlets that sells our watches

4

Note: Above figures are on consolidated basis for Q1 '19 ending 30th Jun'18.

## **Our Strengths**





### **Design and Development**

800+ New time products every yearreddot Award to 2 Edge watchesDifferentiated Jewellery CollectionsCustomized lenses with 3D visual mapping

### Manufacturing

12 Manufacturing and assembly facilities
State of the art Karigar Centres for Jewellery
Components exported to Swiss watch makers
3600+ employees engaged in factories

### **Brand Building**

Tanishq: India's leading Jewellery brand

Titan: Our flagship watch brand

Raga: Exclusive women's watch brand

Fastrack: India's largest youth brand

**Sonata:** India's largest selling watch brand

#### **Retail and Customer Service**

Exceptional Customer Experience
Merchandising Effectiveness
Impactful Retail Identities
Engagement of store staff

Extensive After Sales Service network

## **Our Brands**



				BRIDA
Luxury	FAVRE-LEUBA	ZOYA		
Premium	XVIVS NEBULA	ス		
Mid Market	TITAN  TOSS  fastrack	TANISHQ  Mia CARATLANE	TITAN E <b>UEPIUS</b> GLARES byTITAN <b>fastrack</b>	SKINN
Mass Market	SONATA A TATA Product			

### **Our Retail Network**



Luxury		ZOYA (3)	
Premium	HELIOS  THE WATCH STORE ByTITAN  (73)	(263)	
Mid Market	WORLD of TITAN (497)  fastrack (173)	TANISHQ  Mia CARATLANE  (39)  (39)	TITAN eyeplus, (509)

278 Towns

Note: 1. We also have a service network of 730 'Watch Care Centres'

~1,600 Exclusive Stores

- 2. Helios is our own Multi Brand Outlet (MBO) and rest others are our Exclusive Business Outlets (EBO)
- 3. Store count comprises of both company owned and franchisee stores.

~2 mn sq ft of retail space

### Watches - Overview







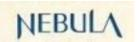


### Brands

6 major in-house brands & 6 licensed brands







### <u>Manufacturing</u>

5 state of the art, watch and component manufacturing/assembly plants



EBO: World of Titan, Fastrack Stores

**OWN MBO:** Helios

MBO: present across 11k+ dealers/ MBOs LFS: Large format departmental stores

**ECOM:** <u>www.titan.co.in</u> , <u>www.fastrack.in</u> and market

places

**EXPORTS:** 2,264 POS in 33 countries

### **Customer Service**

Largest network of exclusive service centers 730 watch care centers in 277 towns

### **Sophisticated Design & Development**

Core strength: Industrial, Retail and Graphic design Numerous international award-winning designs



## **Watches - Brands**





Raga: Inspired by the modern woman who transcends roles with poise and élan



**Xylys:** Swiss made watches, Crafted for Connoisseurs



**Nebula:** A collection of watches crafted from solid gold





**Titan We:** Smarter. By far.



Fastrack Reflex Activity
Tracker Band: Geared up
for Action



Fastrack: For those who wear their attitude on their wrist



Sonata Super Fibre: For the young and active



**Zoop:** for the imaginative, talented and energetic child of today

## **Watches - Manufacturing**





Watch factory, Hosur



Watch Assembly, Hosur

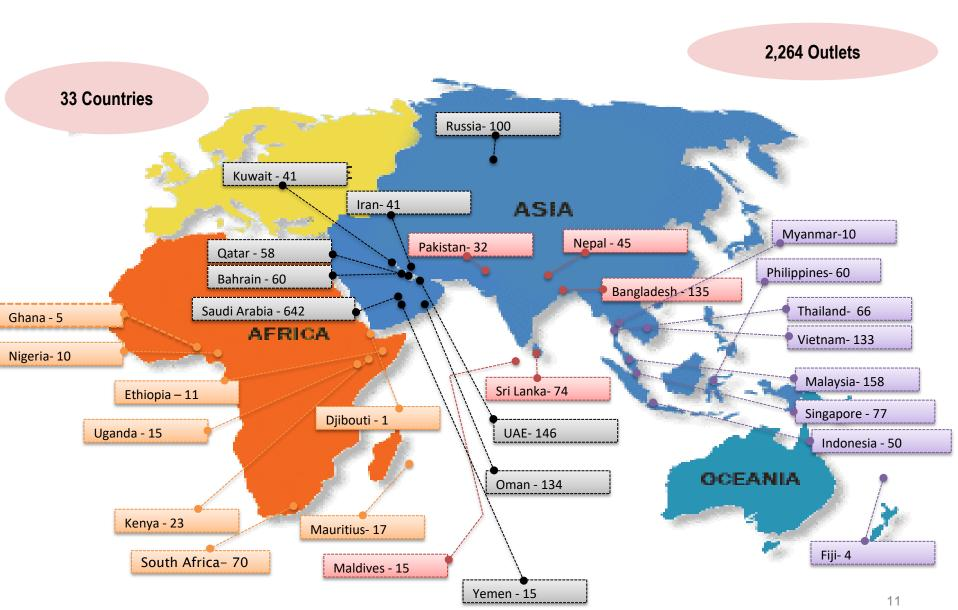


Pantnagar factory



## **Watches - International Presence**





Titan Watches are sold in USA through ecommerce partners



## WORLD OF TITAN

496 showrooms (Net 10 addition in Q1 FY'19) 226 towns – 419k sq ft



## FASTRACK STORES

173 showrooms (Net 7 additions in Q1 FY '19) 88 towns – 95k sft



## **HELIOS STORES**

72 showrooms (Net 3 additions in Q1 FY '19) 35 towns – 68k sft



## **Jewellery**







Mia





#### Brands

TANISHQ: flagship brand ZOYA: luxury segment play

MIA: Tanishq sub-brand for faishonable fine jewellery

CARATLANE: a Tanishq partnership

### **Manufacturing**

Studded jewellery manufactured mostly in-house Plain gold jewellery mostly outsourced

3 manufacturing facilities

4 state of the art karigar centers: Industry best practice

### **Points of Sale**

Largest jewellery retailer in the country
Jewellery sales through EBO and ecommerce

EBO: Tanishq, Zoya, Mia, Caratlane

Ecommerce: www.titan.co.in and www.caratlane.com

### **Design Excellence**

Key product differentiator

Capability for in-house design of many collections

# **Jewellery**










## **Jewellery**















# Tanishq Stores

262 showrooms of Tanishq. 3 Zoya stores.

Net 10 Tanishq stores added in Q1 FY'19, (24k sq ft added in Q1 FY'19) 173 towns – 1.02 mn sft of Tanishq



# Mia Stores


39 stores across 13 cities (~7k sq ft)



## **Carat Lane Stores**

39 showrooms across 13 towns (~29k sq ft)







View Advertisement




## **Eye Wear**











#### Brands

TITAN EYE PLUS: Retail brand

TITAN: main in-house frames and lenses brand

FASTRACK and GLARES: in-house sunglasses brand

LICENSED BRANDS: for frames and lenses

### **Manufacturing**

State of the art lens lab in Chikkaballapur Satellite lens labs in 4 major cities to improve turn around time (Kolkata, Noida, Mumbai, Bengaluru) Frame manufacturing facility commenced operations

#### **Points of Sale**

TITAN EYE PLUS: India's largest optical retail chain Sunglasses sales through departmental store kiosks and MBO format also

#### **Differentiators**

Zero-error testing

Vision check online

Remote eye testing at stores

Tie-up with Sankar Nethralaya for training of store staff and optometrists





GADGET BLUE RAYS SCREENING LENSES



WATER-REPELLENT LENSES



FOG FREE LENSES





### In-house brands





## Manufacturing (Lens labs)







# Titan Eye Plus Stores

509 showrooms (Net 9 additions in Q1 FY'19) 228 towns – 337k sft





## Fragrances





#### Brands

SKINN by Titan

Fine French perfumes at very attractive price points Entry into body mist category in FY 18- Skinn Kissed

### **Manufacturing**

Manufactured in France by celebrated perfumers, and distilled from the finest ingredients

Bottled in France and India

#### **Points of Sale**

Sold through World of Titan Channel, key departmental store chains and Ecommerce One of the highest selling perfumes in all departmental stores

Plans to strengthen the distribution further in the coming year

Packaging innovations for trial and gifting

#### **Differentiators**

Exceptional fragrances at a very attractive price point Similar products from international competition at very high price points

Domestic branded competition almost non existent



## **Taneira**

#### Who we are





- This youngest brand of Titan Company Ltd was launched as a pilot in Feb 2017 with 2 stores in Bangalore.
- Anchored in special occasion wear Sarees from across India.
- Evolved as a natural extension of Titan's proposition – self expression and design.
- Large, unorganized, deeply Indian 5,000 year old category (like Jewellery).



# Our Stores











## **Titan Company Limited**



## **Q1 Performance**



## Q1 FY'19 - Background

- The year has started off well for the Company with market share gains continuing across businesses.
- The Jewellery industry experienced weak consumer sentiment. Fall in gold imports during the quarter along with internal channel checks clearly indicated that the industry has declined in Q1.
- For the Company, Q1 FY'19 also had a very high base for comparison with estimated sales of Rs 250 crores getting advanced from Q2 to Q1 last year.
- The Company's efforts in re-crafting Watches and Eyewear division has started paying off and both the divisions have shown good revenue growth in Q1'19.
- Revenue for Eyewear division grew by 16.4% largely due to growth in sunglasses but profits were muted due to enhanced investments in marketing.
- EBIT Margins for divisions were higher due to effect of operating leverage and no spends on business associate meets this year (Rs 19 cr spent last year)
- The Company added 46 stores with a retail space of 44k square feet in Q1 FY'19, on net basis
- As part of the drive to divest the company of non-core businesses, Titan Time Products Ltd (TTPL), a subsidiary of Titan Company that was in the electronic manufacturing services business based in Goa, has been divested in June'18.



## **Q1** Background

#### **Jewellery**

- The Jewellery division started the quarter on a good note with a good Akshaya Trithiya but weak consumer sentiments in the month of June'18, led to the topline growth being below our internal expectations.
- The division also had a very high base (Q1 FY'18 had exceptionally high growth of 54%) which also included advancement of sales in anticipation of high GST rates amounting to ~Rs 250 cr.
- The retail sales (consumer price) grew at 8%
- Higher gross margins coming in from a better mix and lower overhead spends resulted in the EBIT growth of 16% YoY.
- The revised gold exchange program continues to bring in new customers and along with the Golden Harvest scheme, is a major contributor to customer acquisitions.
- 10 Tanishq stores added in Q1 FY'19 adding 24k square feet to Tanishq retail, on net basis.
- Despite the lower than anticipated sales, inventory management was good resulting in higher cash generation in the quarter.



## **Q1** Background

#### **Watches**

- Watch division had a very good quarter, with growth of 15%, on the back of good growth in modern retail formats as well as higher primary sales to the trade channel in anticipation of the Titan activation.
- Higher sales of Titan Watches also had a positive impact on the division's margins for the quarter.
- Continued focus on introducing new designs and engaging marketing campaigns is bringing back customers to this category and younger customers are also showing good interest
- The division added 11 WOTs, 7 Fastrack and 3 Helios stores in Q1, adding 14,000 sq feet in the quarter, on net basis.

#### **Eye Wear**

- The Titan Eye Plus Business had overall and like-to-like retail growth of 19% and 8% respectively.
- Sunglasses category grew by 44%.
- Eye Wear business saw good pick up, with growth of 16.4% on reported basis, contributed primarily by Sunglasses, after the introduction of more assortments at competitive price points along with many product innovations that has improved the style quotient, comfort and the product functionality.
- 7 new stores were added in Q1 FY'19.

#### Fragrances & Taneira

- Fragrance business continues to be in high growth phase and also continues to be the best seller in its category in departmental chain stores
- Taneira brand continues to progress well on its journey of establishing itself as a credible brand for bringing the authentic ethnic wear to the women and has received encouraging response to the offerings. Brand metrics of repeat business and referral business are trending at very healthy levels.



### **Q1 Background - Subsidiaries**

### **TEAL** (Titan Engineering and Automation Ltd)

- TEAL had a good quarter with the revenues growing by 95% YoY, helped by low base. The aerospace and defence business grew strongly and is expected to do well in the current fiscal.
- Current order book gives almost full visibility of FY'19 targeted revenue. Pipeline of orders is also strong.
- The manufacturing economy in Europe and USA is looking very positive for the automation solution business. Aerospace and defence business is witnessing strong demand across customers.
- Received Best Supplier Award from a Fortune 500 company for a low cost robot palletiser automation.

#### CaratLane

- Caratlane's revenue recorded a 26% growth despite muted consumer sentiment, primarily due to network expansion.
- Gross margins have improved significantly for the quarter, on the back of better pricing and product mix, helping reduce the losses in the quarter
- Caratlane continues to invest in marketing and brand building.
- Caratlane added 3 stores to its network, in Q1 FY 19, taking the total store count to 39

#### **Favre Leuba**

- Delivery of smaller and commercial products (Sea King and Deep Blue 41mm) has started during the quarter
- Opening the Swiss market by selling through a prominent retailer, Christ, with confirmation of 6 new Point of Sales
- Japan, Taiwan and Indian markets have started growing.
- The Company continues to invest adequately in advertising and marketing.



### Q1 FY '19 Retail Growth

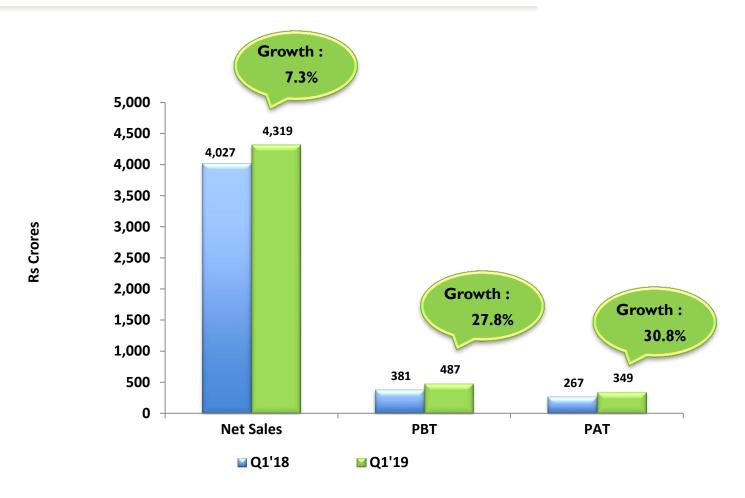
	Sales value growth	<u>Like to like</u> <u>growth</u>
Tanishq	8%	2%
World of Titan	3%	2%
Fastrack	4%	0%
Helios	25%	(2)%
LFS (for Watches)	17%	12%
Titan Eye+	19%	8%

**Note**: 1. Above retail growth is based on secondary sales to consumers in the retail channel only (L1, L2 & L3 stores and LFS) and is at price to consumer whereas revenue recorded in financials is based on secondary sale to consumers in L1 and L2 stores and primary billing to L3 stores, distribution partners and institutional clients.

2. Retail network shown above represent sales of almost 100%, ~50% and ~80% of Jewellery, Watches and Eyewear businesses respectively on consumer price basis. The remaining sales is to the distribution channels and institutional clients.

### **Company Performance Q1 '19- Standalone**

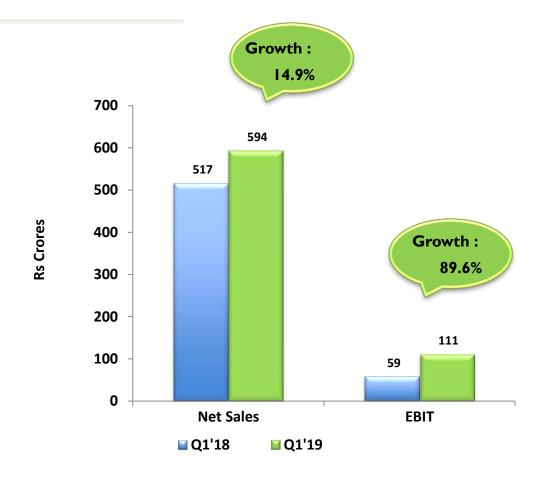




- Strong growth in Watches and Eyewear aided the topline growth. Strong base along with higher sales in the previous year in anticipation of higher GST rates, resulted in muted growth for jewellery division.
- Gross margin expansion and control on overheads contributed to PBT margin expansion. PBT margin was 11.3% as against 9.5% in the previous year.
- PBT above is before considering exceptional items of Rs.10 cr for Q1'18 due to VRS.

### Watches

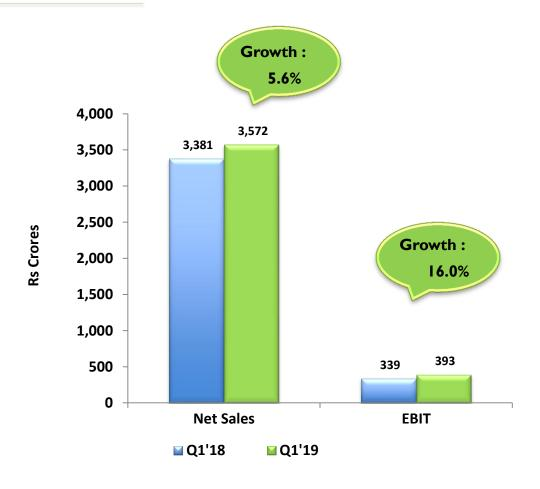




- The division grew by 20% over the previous year on a comparative basis (adjusted for Excise Duty)
- Revenue and EBIT margin was higher due to higher primary sales to trade channels in the end of June in anticipation of Titan activation
- EBIT margin of 18.8% led by higher sales, significantly better mix (Titan brand sales) and ongoing cost control measures.
- Overheads for previous year included business associate meet costing about Rs 11 cr. that was not incurred in the current year
- EBIT above is before the impact of VRS of Rs.10 cr for Q1 FY'18

### **Jewellery**

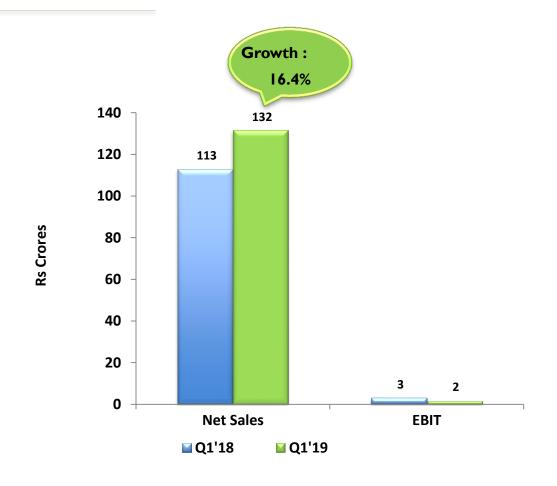




- Growth largely muted due to very strong base but also to some extent due to weak consumer sentiment. Channel checks confirm market share gains continuing.
- Grammage declined by 2.6% for Q1 FY'19 ,while gold price grew by 6%.
- Studded ratio was 25% for Q1'19 as against 24% for Q1'18.
- EBIT margin improved significantly to 11.0% from 10.0% in the previous year.

# **Eye Wear**

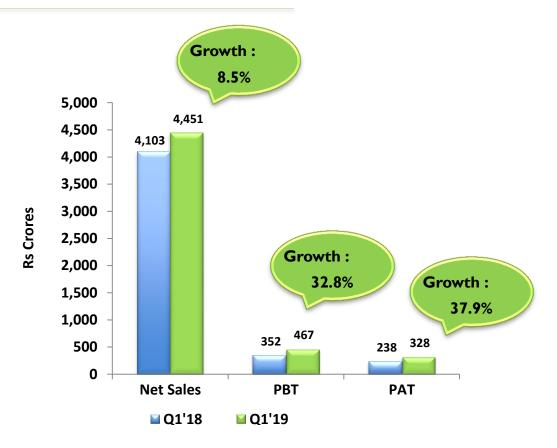




- Sunglasses category grew by 44%
- Higher investments in marketing and brand building impacted the bottom line.

### **Company Performance - Consolidated**

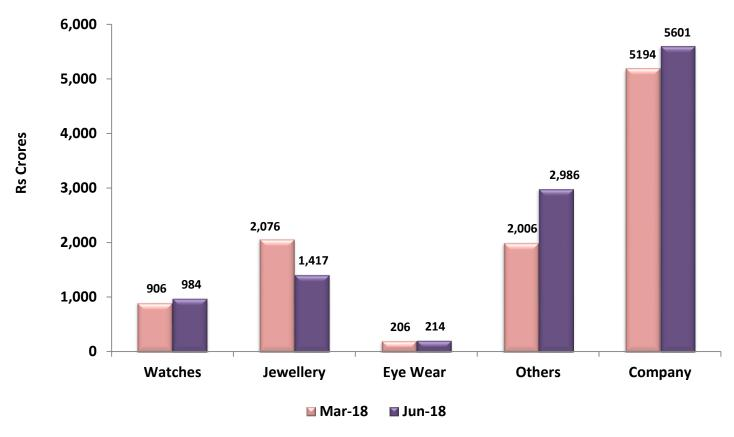




- Strong growth in both CaratLane and TEAL revenues
- PBT above is before considering exceptional items of Rs.10 cr for Q1'18 due to VRS

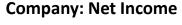
### **Capital Employed - Standalone**

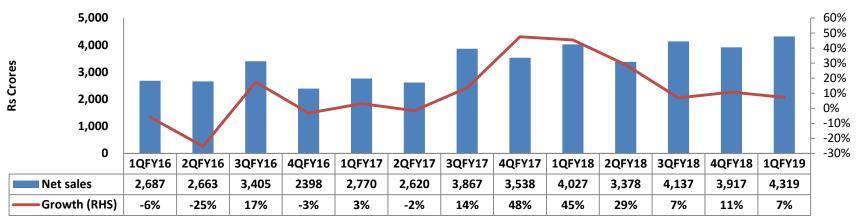




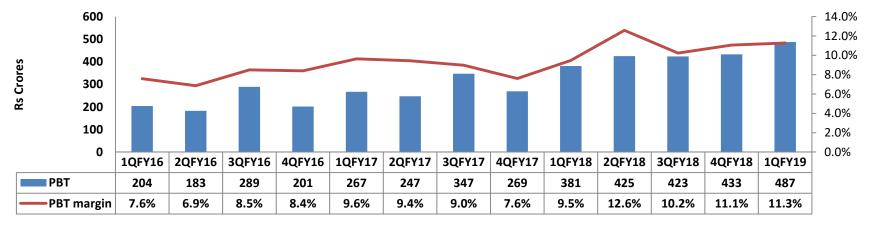
- Jewellery capital employed decreased due to reduction in inventory.
- Capital employed for 'Others' is higher due to increase in cash position.







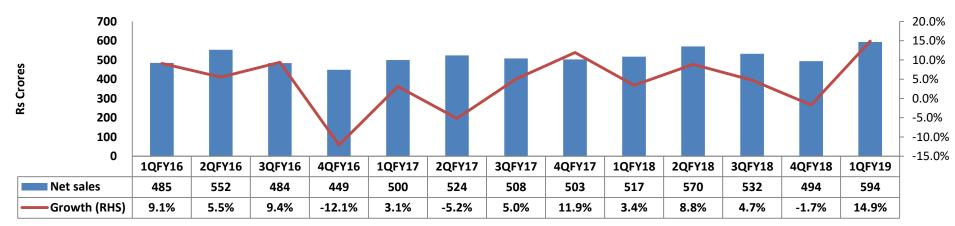
#### **Company: PBT & Margin**



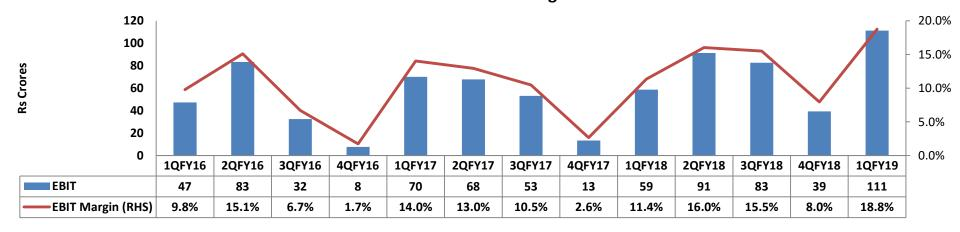
Financials of the Company do not include PED from Q1, FY '18 onwards due to its demerger into TEAL







#### Watches: EBIT & Margin

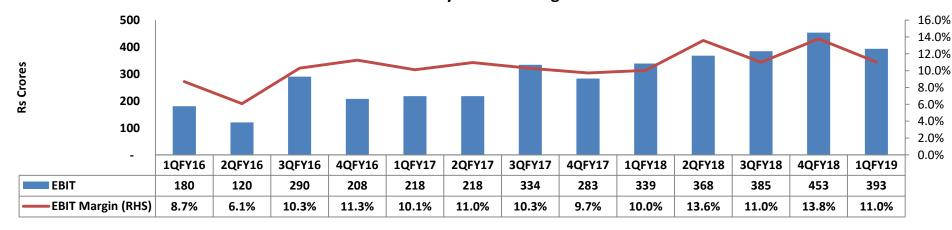






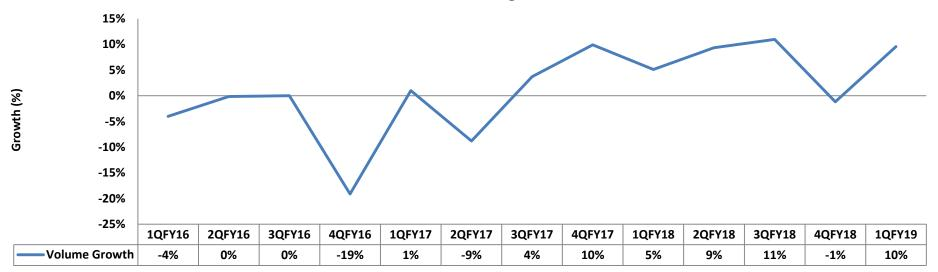


#### **Jewellery: EBIT & Margin**

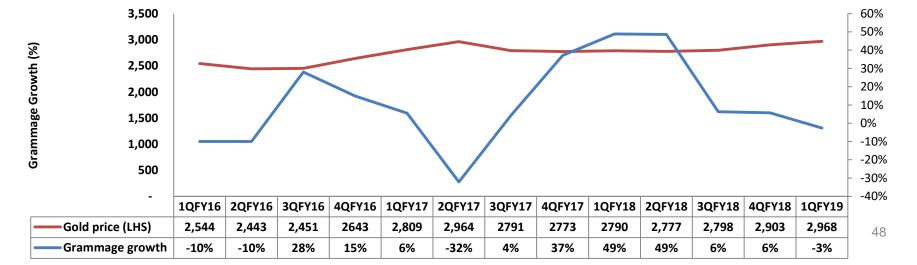






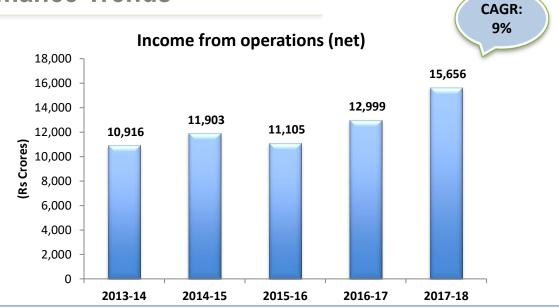


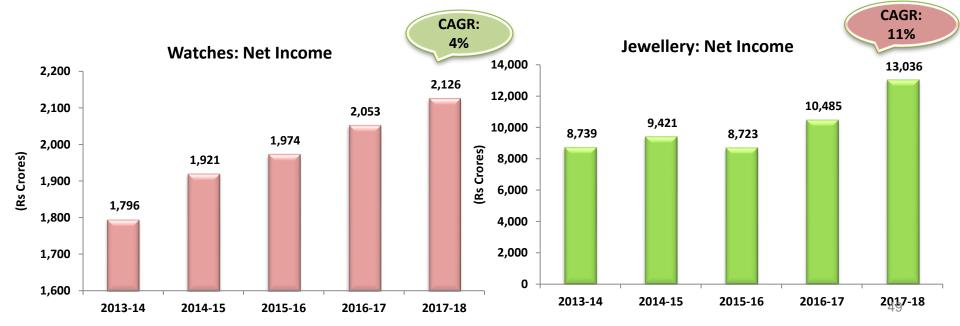
#### Jewellery: Gold price (22kt) and Grammage growth





### **Annual Performance Trends**

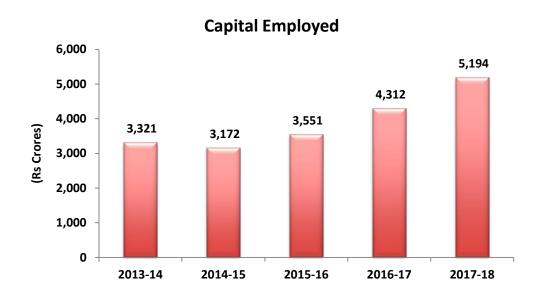


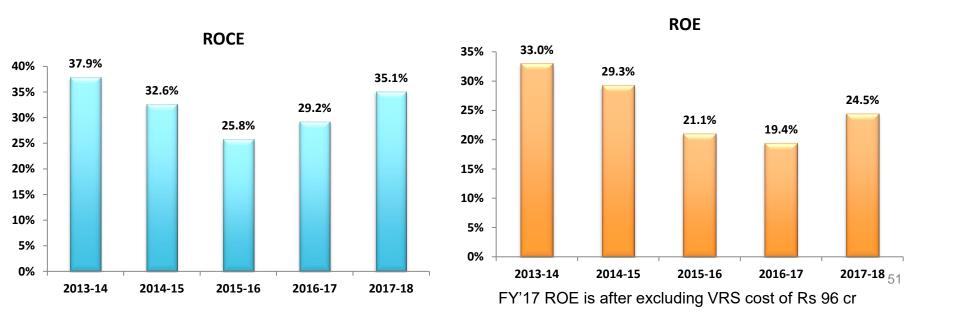


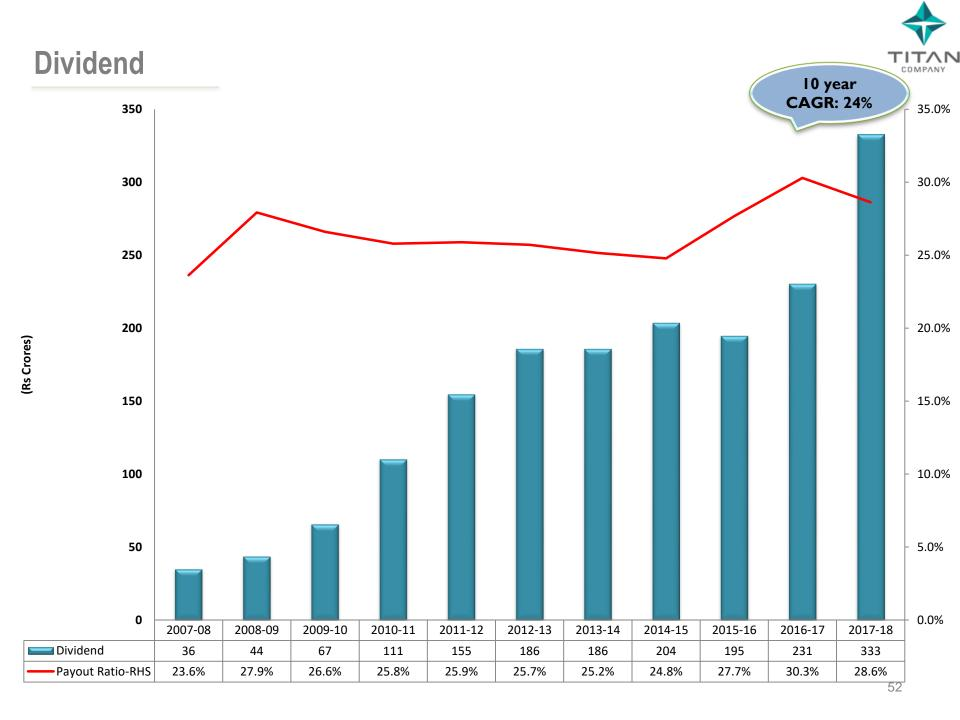


### **Annual Performance Trends**



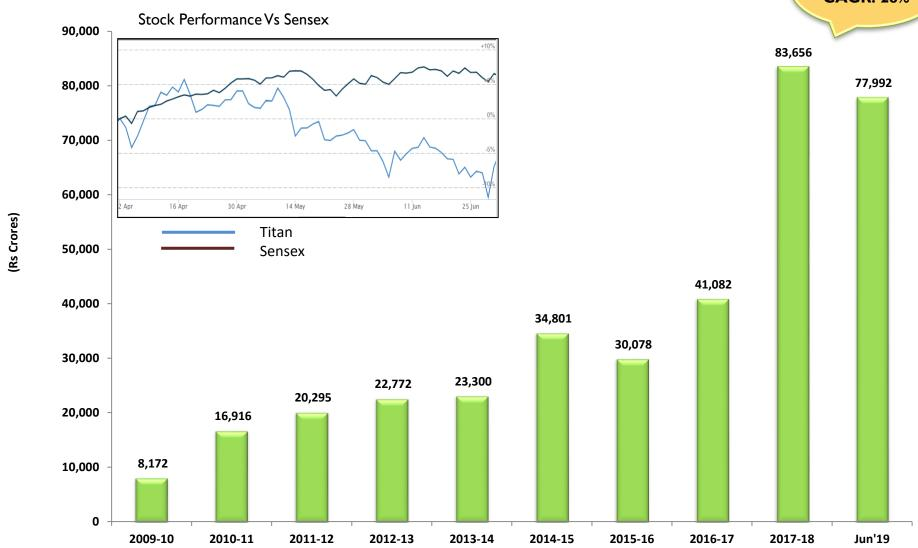






# **Market Capitalisation**







# Sustainability @ Titan

#### Formally defined CSR Policy in line with the company's vision

The CSR focus at Titan will be driven by broad themes such as upliftment of the underprivileged girl child, Skill development for the under privileged and support for Indian Arts, Crafts and Heritage

### **Key initiatives driven:**

Girl Child / education:	Remedial Education and holistic engagement with Girl child in two most backward locations of TN and Karnataka Education support through Titan Scholarship Program	
Skill development	Titan Skill centre – Titan LeAP (Learn , Apply and Progress) launched in Chennai.  Planning to skill 10,000 underprivileged during the year, completed 3,000 in quarter	
Supporting Arts Crafts . Heritage / Celebrating Indian Heritage	Working with two craft communities one in Benares, & one with the youth of Kashmir for revival & enable market linkages Created sustainable model for one craft community in Tamilnadu - Porgai	
Support towards local and National Causes	Happy Eyes – Eye screening and supporting cataract operations for underprivileged children and adults, covered more than 5,000 beneficiaries during 1st Quarter	
Design Impact award	Completion of phase 1 of Design Impact awards for social change – Declared 8 beneficiaries Launch of Design Impact award for social Change	
for social change	Adoption of 4 lakes for desilting and rejuvenation	
_		

Reached out to 42.5k beneficiaries during Q1 2018-19 through our CSR programs

# **Thank You**

