

Titan Company Limited

Earnings Presentation for the Quarter ended June 30, 2023







Disclaimer



This document, prepared by Titan Company Limited (the "Company"/"we"/"our"/"Titan"), is solely for information purposes and does not constitute any offer, invitation, recommendation, invitation to purchase or subscribe to any of Titan's securities, and shall not form the basis of or be relied on in connection with any contract or binding commitment whatsoever.

Certain statements are included in this release containing words or phrases such as "will," "aim," "will likely result," "believe," "expect," "will continue," "anticipate," "estimate," "intend," "plan," "contemplate," "seek to," "future," "objective," "goal," "project," "should," "will pursue" and similar expressions or variations of these expressions, that are "forward-looking statements". Actual results may differ materially from those suggested by these forward-looking statements due to certain risks or uncertainties associated with our expectations with respect to, but not limited to, our ability to implement our strategy successfully, the market acceptance of and demand for our products, our growth and expansion, the adequacy of our allowance for credit to franchisees, dealers and distributors, technological changes, volatility in income, cash flow projections and our exposure to market and operational risks. By their nature, certain market risk disclosures are only estimates and could be materially different from what may actually occur in the future. As a result, actual future gains, losses or impact on net income could materially differ from those that have been estimated.

In addition, other factors that could cause actual results to differ materially estimates in the forward-looking statements include, but are not limited to, general economic and geo-political conditions in India and the other countries that have an impact on our business activities; inflation, unanticipated variance in interest rates, foreign exchange rates, the prices of raw material including gold and diamonds, or other rates or prices, changes in Indian and foreign laws and regulations, Acts of God, acts of terrorism, acts of war and pandemics, tax and accounting regulations, and changes in competition and the pricing environment in India. The Company may, from time to time make additional written and oral forward-looking statements, including statements contained in the Company's filings with SEBI and the Stock Exchanges and in our reports to shareholders. The Company does not undertake to update any forward-looking statements that may be made from time to time by or on behalf of the Company, to reflect events or circumstances after the date thereof.

Agenda



1. Company Overview

About Titan | Titan Journey | Titan at a Glance | Our Business Segments | Lifestyle Brands

2. Company Performance

Total Income | EBIT

3. Business Performance

<u>Jewellery</u> | <u>Watches & Wearables</u> | <u>EyeCare</u> | <u>Emerging Businesses</u> | <u>Key Subsidiaries</u>

4. Retail Network

Jewellery | Watches & Wearables | EyeCare | Taneira | Retail Sales Growth

5. Financial Performance

Statement of Profit and Loss | Total Income and EBIT | Capital Employed | Financial Trends

6. Other Updates

<u>Dividend | Shareholding Information | Awards & Recognition | Sustainability at Titan</u>

Company Overview

About Titan
Titan Journey
Titan at a Glance
Our Business Segments
Lifestyle Brands





Our Vision

We create elevating experiences for the people we touch and significantly impact the world we work in



Our Mission

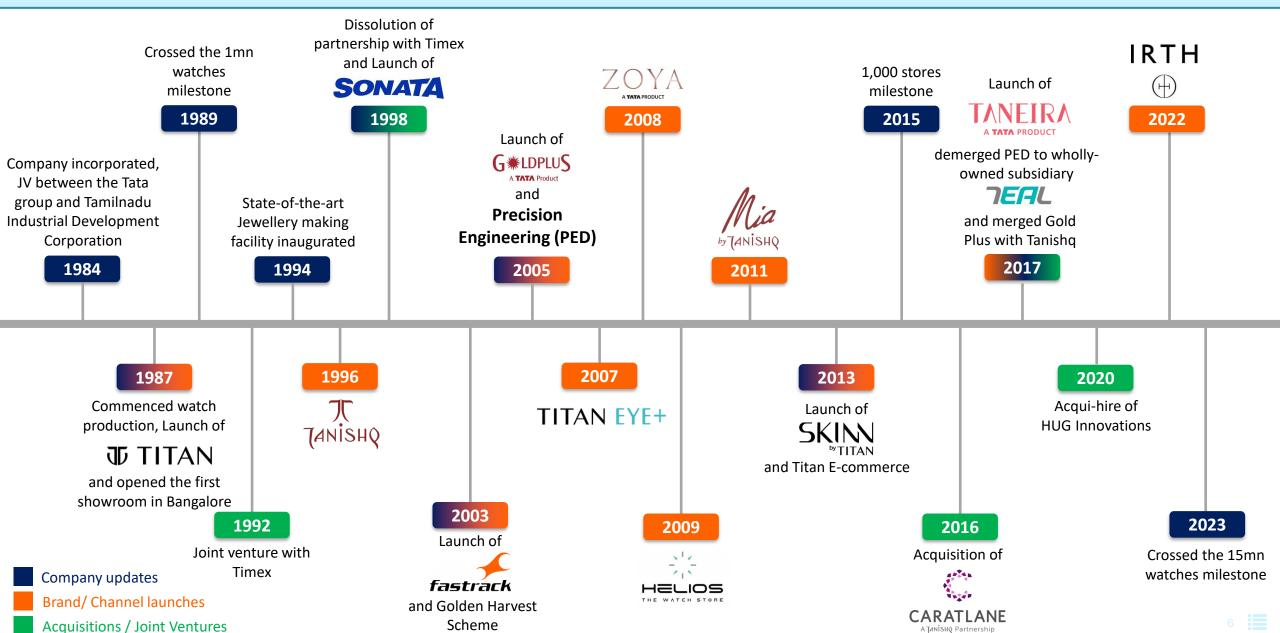
We will do this through a pioneering spirit and a caring, value-driven culture that fosters innovation, drives performance and ensures the highest global standards in everything we do

India's most prestigious lifestyle products company



Titan Journey





Titan at a Glance







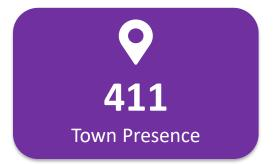












- 1. Total Income excludes bullion sales
- 2. Market Capitalization as of June 30, 2023
- 3. All numbers are on a consolidated basis

Our Business Segments





Jewellery



Watches & Wearables



EyeCare



Fragrances



Fashion Accessories



Indian Dress Wear

Jewellery



India's Leading Organised Jewellery Retailer











2 Manufacturing facilities in Hosur & Pantnagar

~7%

Jewellery Market Share¹

~17%

Digitally influenced Sales in Q1FY24



Leveraging technology in manufacturing

792

Exclusive Brand
Outlets

258

Town Presence Pan-India



4 state of the art Karigar Centers

40%+

Sales through Gold Exchange Programme

14

New Campaigns / Collections in Q1FY24

- 1. Market share as a % of Total Indian Jewellery market based on internal estimates
- 2. All figures are on a consolidated basis

Watches & Wearables



India's Leading Watches Company











TITAN CLOCKS







700P



POLICE

KENNETH COLE

NEW YORK

ANNE KLEIN



1,031

Exclusive Brand
Outlets

8,000+

Multi-brand Outlets

314

Town Presence Pan-India

27

New Campaigns / Collections in Q1FY24



2 Manufacturing facilities in Hosur and Coimbatore



3 Assembly facilities in Roorkee, Pantnagar and Sikkim

EyeCare



India's Most Trusted Optical Chain





ULTIMA

GLARES by TITAN 908 lusive Brar

Exclusive Brand
Outlets

4.9Google Store Ratings
(5 Lakh+ Reviews)

357
Town Presence
Pan-India

7New Campaigns /
Collections in Q1FY24



Manufacturing facility at Chikkaballapur



2 Lens Lab facilities at Noida and Kolkata

Fragrances



India's Leading Fine Fragrances Brand



Presence in

700+

Titan World and Fastrack outlets

2,200+

Multi-brand Outlets

SKINN ranked

#1

in Departmental Chains¹

SKUs

SKINN - 58 Fastrack - 9





Fashion Accessories



Thoughtfully Designed Bags



IRTH

Presence in

50+

Shoppers Stop outlets

Online Presence

Tata CLiQ, Nykaa, Myntra and irth.in Available in

80

Departmental Stores

Online Presence
Tata CLiQ, Nykaa,
Myntra, Flipkart and
Amazon





Indian Dress Wear



Finest range of pure handcrafted weaves from across the country



47Exclusive Brand
Outlets

Town Presence
Pan-India

100+ Clusters¹

New Campaigns /
Collections in Q1FY24



Weavershala is an initiative by Taneira towards supporting weavers with technical expertise and improving their working conditions

Lifestyle Brands





Company Performance

Standalone Total Income
Standalone EBIT
Consolidated Total Income
Consolidated EBIT



Q1FY24 Standalone Total Income Highlights





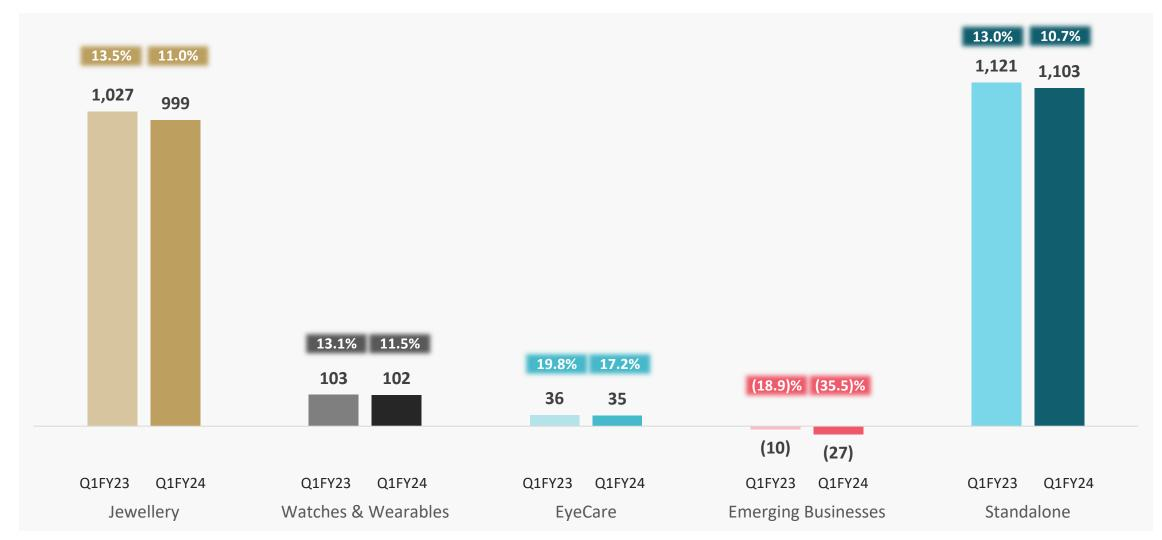
Segment ^{1,5}	Jewellery ³	Watches & Wearables	EyeCare	Emerging Businesses ⁴	Total ^{2,3}
Total Income	9,070	890	203	76	10,306
YoY Growth%	19.3%	13.4%	11.1%	36.8%	19.2%



- 1. Figures in ₹ Crores, unless stated otherwise
- 2. Total figures include Corporate segment
- 3. Jewellery and Total figures exclude bullion sales of ₹938 cr and ₹356 cr in Q1FY24 and Q1FY23 respectively
- . Emerging Businesses include Fragrances and Fashion Accessories, Indian Dress Wear
- 5. Total Income from International Business is included in the respective divisions

Q1FY24 Standalone EBIT Highlights





- 1. Figures in ₹ Crores, unless stated otherwise
- 2. Total figures include Corporate segment
- 3. Emerging Businesses include Fragrances and Fashion Accessories, Indian Dress Wear
- 4. EBIT includes Other Income
- 5. EBIT from International Business is included in the respective divisions

Q1FY24 Consolidated Total Income Highlights



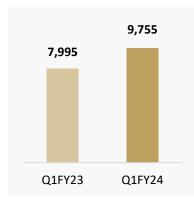


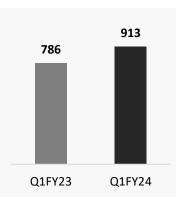


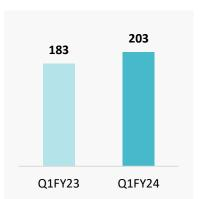




Segment ^{1,5}	Jewellery ³	Watches & Wearables	EyeCare	Other Businesses ⁴	Total ^{2,3}
Total Income	9,755	913	203	137	11,070
YoY Growth%	22.0%	16.2%	11.1%	(5.3)%	21.2%







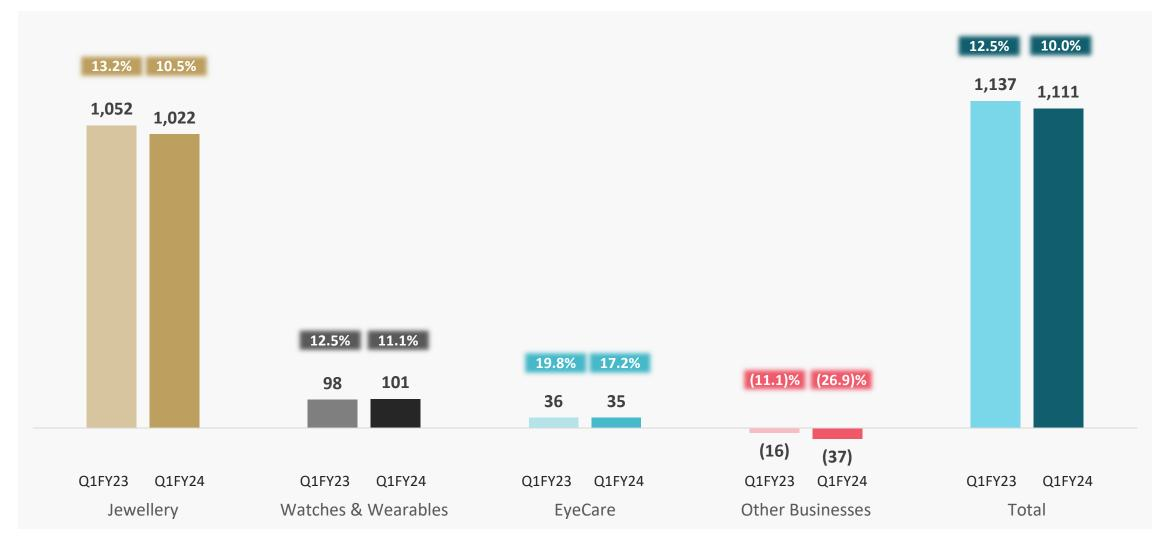




- 1. Figures in ₹ Crores, unless stated otherwise
- 2. Total figures include Corporate segment
- 3. Jewellery and Total figures exclude bullion sales of ₹941 cr and ₹356 cr in Q1FY24 and Q1FY23 respectively
- 4. Other Businesses include Emerging Business Divisions of Fragrances and Fashion Accessories, Indian Dress Wear and the Subsidiaries TEAL and TCTL
- 5. Total Income from International Business is included in the respective divisions

Q1FY24 Consolidated EBIT Highlights





- 1. Figures in ₹ Crores, unless stated otherwise
- 2. Total figures include Corporate segment
- 3. Other Businesses include Emerging Business Divisions of Fragrances and Fashion Accessories, Indian Dress Wear and the Subsidiaries TEAL and TCTL
- 4. EBIT includes Other Income
- 5. EBIT from International Business is included in the respective divisions

Business Performance

Jewellery
Watches & Wearables
EyeCare
Emerging Businesses
Key Subsidiaries



Jewellery

Performance Highlights
Marketing Campaigns
Standalone Quarterly
Performance Trends



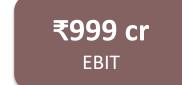
Jewellery Performance Highlights



- Total Income of ₹9,070 cr grew 19.3% YoY with domestic operations growing ~20%
 YoY to ₹8,931 cr
- Buyer growth was ~14% YoY and average spends per buyer increased by ~6% YoY. New buyer proportion at ~46% continued to be healthy
- Wedding segment growth was robust at ~26% YoY contributing ~20% to the total Revenue
- Studded product mix was largely unchanged YoY
- Amidst a volatile high gold rate environment and a rural wedding season, the gold exchange program was dialed up to solve for consumer uncertainty
- EBIT came at ₹999 cr at a 11.0% margin. It is lower than Q1FY23 due to:
 - a. one-time diamond price inventory gains in the base quarter, now normalized
 - b. investments in growth: through aggressive exchange offer, brand building initiatives and a planned gold rate mark-up rationalization program to gain market share
- In new store expansions (net) for the quarter, the GCC region saw a Tanishq addition in Sharjah. In India, Division added 9 stores in Tanishq and 8 stores in Mia by Tanishq. Tanishq's international presence now covers 7 stores in GCC region and 1 store in USA

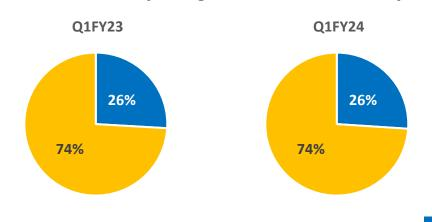
₹9,070 cr Total Income







Distribution of key categories as % of Jewellery sales



Note:


- 1. Total Income excludes bullion sale bullion sales of ₹938 cr and ₹356 cr in Q1FY24 and Q1FY23 respectively
- 2. All operational metrics stated above are for domestic standalone Jewellery business

Studded

Gold, Coins, and Others

Glimpses of Tanishq's Celeste X Sachin Tendulkar Campaign






Tanishq Celeste X Sachin Tendulkar

Tanishq has always celebrated diamonds that transcend the material value-standing for more emotional connotations. For building the desire and aspiration for Celeste solitaires, Tanishq has on boarded Sachin Tendulkar as the face of this collection.

To celebrate a decade of his 100th century and his 50th birthday, Tanishq launched a collection of 100 exclusive limited-edition Celeste solitaires

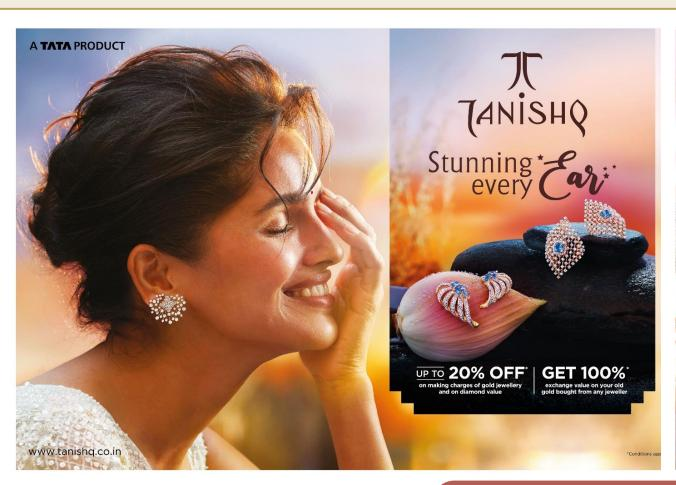




Video hyperlinks embedded for the above campaign

Glimpses of Tanishq's New Collections and Campaigns









The dawn of Akshay Tritiya brings with it new hope and a promise of abundance, to a world yet to awake

The "Stunning Every Ear" campaign captured this sentiment, placing earrings at the forefront as the hero

Tanishq demonstrated its category dominance by showcasing a wide variety of modern, stylish, and elegant

earrings for the Tanishq women

Glimpses of Tanishq's New Collections and Campaigns





Impressions of Nature

Collection targeted towards new diamonds buyers and upgraders – affordable pricing with international styling



Dibyani - An Ode to the Cultural Heritage of Odisha Inspired by the culture of Odisha, Handcrafted for the women of Odisha

There is an innate sense of pride in the Odia community about their culture, heritage and art. Even though there are diverse classes, castes and tribes in the state, they identify themselves as 'One Odia community'. They are strong believers of togetherness

Tanishq through this collection celebrates the culture of Odisha

Glimpses of Tanishq's Chozha Collection











Glimpses of Tanishq's New Collections and Campaigns








Exchange Campaign

Tanishq exchange is a strategic campaign of building awareness of Tanishq Exchange Program while stirring a wave of participation. Indians find comfort in the 'tried & tested by others' approach, the idea is to nudge those who are already in the market for exchange to consider Tanishq as their preferred choice

Vardhini

Today, women are yearning to carve an identity for themselves - they are more than someone's wife, mother or sister. They are becoming the creators of their own narrative. The Ugadi film is a tribute to all such women who prosper & thrive in all their might while standing apart with their extraordinary beliefs



Glimpses of Zoya's My Promise Collection




ROMISE


In the flush of love's light,

she knows one thing: it is her soul that lets her be who she is: treasured, pure and unsullied.

On this day, that will be forever hers, she is not becoming whole, she already is, and joyfully shares her all in this union.

It's her unwavering vow to stay true to herself as she celebrates this sparkling milestone to the infinite wonders of her heart





Glimpses of Mia's New Collections







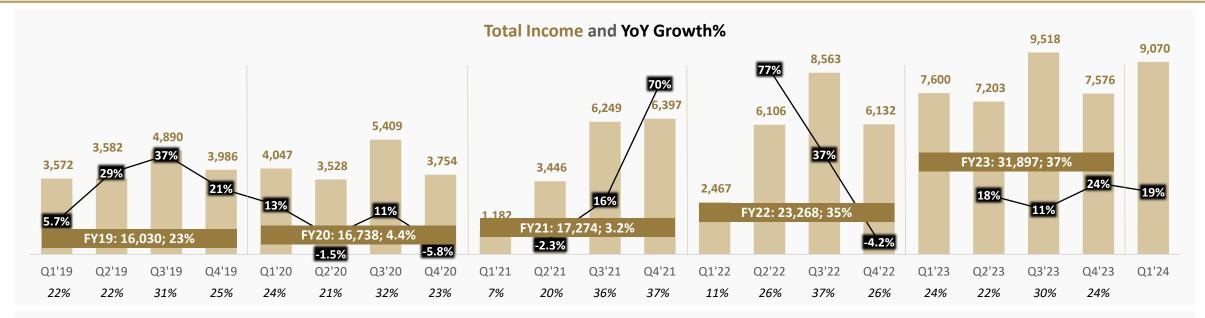


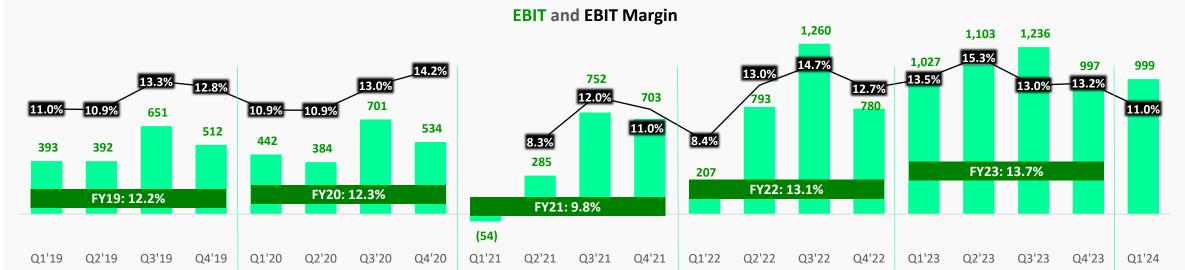




Jewellery Standalone Quarterly Performance Trends







1. Figures in ₹ Crores, unless stated otherwise

2. Total Income excludes bullion sale

Watches & Wearables

Performance Highlights
Marketing Campaigns
Standalone Quarterly
Performance Trends



Watches & Wearables Performance Highlights



- Total Income of ₹890 cr grew 13.4% YoY comprising primarily of domestic operations at ₹876 cr that grew ~15% YoY
- Analog watches sub-segment grew at ~8% YoY whereas the Wearables sub-segment powered overall growth for the Division increasing by ~81% YoY
- Premiumization theme was at the fore again with Titan and International brands seeing strong buying momentum clocking handsome YoY growths of ~17% and ~38% respectively. Both together continued to improve their market share in the analog portfolio contributing ~60% of the total sales in the quarter
- In Wearables, the Fastrack brand grew the fastest contributing a lion's share in that portfolio. Titan Smart launched an exciting new line of products titled 'Evoke' providing a refreshing take on 'Function meets Fashion'
- Amongst key channels, E-commerce, LFS and Helios clocked double-digit growths
 YoY, higher than the Division
- EBIT came in at ₹102 cr clocking margin of 11.5%
- Division added 14 new stores in Titan World, 9 in Helios and 3 stores in Fastrack in the quarter

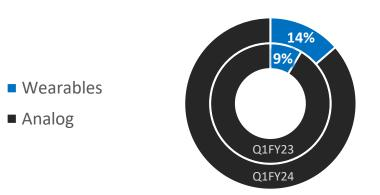
₹890 cr Total Income

13.4%
YoY Growth

₹102 crEBIT

11.5% EBIT Margin

Distribution of Wearables as % of Watches & Wearables sales



Glimpses of Titan's New Collections





Titan Modern Classics

A stunning collection of elegant classic timepieces featuring domed glass, a minimalist dial design and tone-in-tone subdials,

in beautiful plating colors with mesh strap



Titan Classic Chrono - an exquisite collection of timeless classic timepieces, driven by a precise Japanese-made 1/10th sec Chronograph caliber for an unmatched blend of style and functionality



Titan Techno Beats

A unique collection that blends the pulsating rhythms of electronic music with cutting-edge fashion. This collection has two variants in two different cases





Titan Distincta

This exquisite collection features an elegantly profiled crown adding a touch of regality to each watch. The indices on the dial are skillfully made through precision dial cutouts, offering a visually captivating effect and showcasing the meticulous craftsmanship that goes into creating each watch

Glimpses of Raga's New Campaign





In April 2023, Titan's Raga, a renowned brand celebrated for its intricate collection of timepieces and narratives revolving around women's individuality and uniqueness, unveiled its latest campaign, "Love Yourself Boldly"

The campaign is headlined by the dynamic Bollywood actor, Alia Bhatt, who encourages women to express themselves freely and authentically. The campaign represents a fashionable and fiercely independent woman. She discusses societal judgments and challenges women to rise above them, endorsing Titan Raga as a modern, artistic, and impartial companion. The inclusion of the classic Titan tune enriches the message, adding a memorable element to the campaign



Glimpses of Fastrack's Automatics Collection



Fastrack's first ever range of Automatics! Uniquely designed watches for both guys & girls















Video hyperlinks embedded for the above campaign

Glimpses of Fastrack's New Collections





Kronos

A modern interpretation of chronographs with a very unique dial avatar

Stunners 6

A stunning range of fashionable watches at very affordable prices



Tees BTS

Getting back to school with these stylish watches



Snob X

A retro inspired collection comprising of all new case designs in stylish color combinations



A stunning range of Ana-Digi watches for girls



Exuberant 2

Multifunction watches for guys in a bigger case, detailed layered dials & a distinct crown position



Glimpses of Sonata's New Collections and Campaigns









Glimpses of International Brand's New Collections and Campaigns









Cerruti 1881 **Enters the Indian market**



ANNE KLEIN



COACH



Samantha Prabhu **Tommy Hilfiger**







CERRUTI 1881

TOMMY HILFIGER

Product launches specially tailored for the wedding season

Glimpse of Titan Evoke





Ranveer Singh as Fastrack Smart's Brand Ambassador





Video hyperlinks embedded for above campaign

Glimpses of Fastrack Smart's Brand Campaign #FollowYourself









Fastrack Smart launched its first brand campaign on 3rd July with a new brand logo and an overarching positioning centered on the notion that the youth has full control over their lives. The campaign line, "Follow Yourself," encapsulates this philosophy very well

With Ranveer headlining this campaign and with our shared exuberance and fearless fashion approach, this partnership brings in a new level of Dynamism for Fastrack Smart



Glimpses of Fastrack's Smart Launches









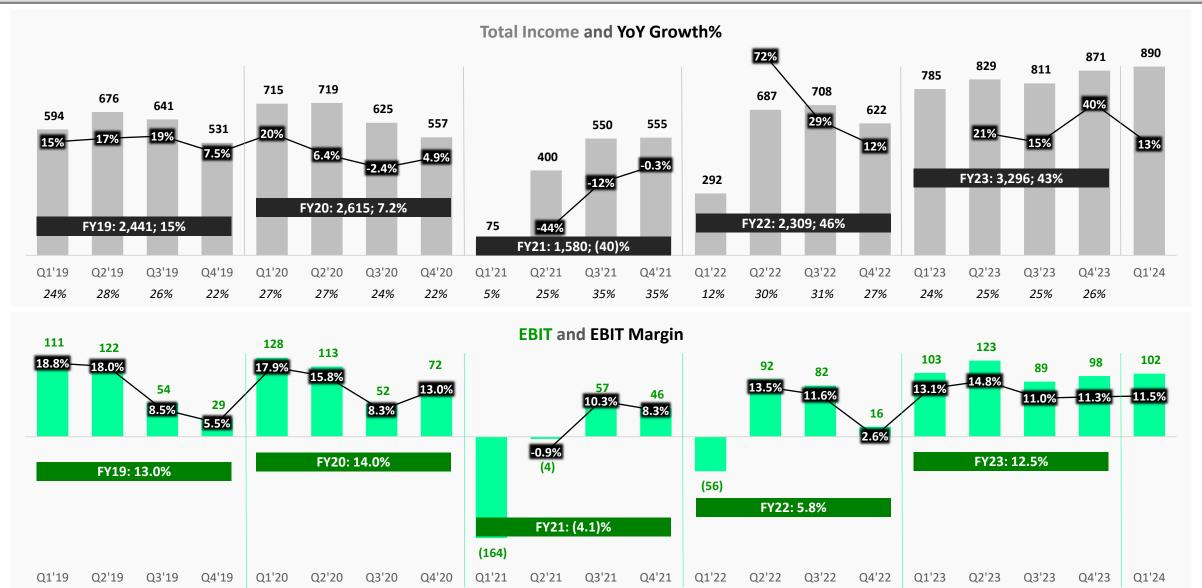






Watches & Wearables Standalone Quarterly Performance Trends





EyeCare

Performance Highlights
Marketing Campaigns
Standalone Quarterly
Performance Trends



EyeCare Performance Highlights



- Total Income grew by 11.1% YoY to clock ₹203 cr in Q1FY24
- House brands grew marginally lower than the overall Division whereas International brands grew faster at ~17% YoY. The mix however continued to be predominated by House Brands having ~70%+ share in the portfolio
- Amongst categories, Revenues from Sunglasses and Lens grew ~13% YoY and growth in Frames was ~5% YoY
- Within channels, Titan Eye+ clocked growth in high single digits YoY, and sales from Trade channel grew at ~25% YoY
- Growth was primarily price driven with average selling price increasing by ~8%
 YoY and volume growth at ~3% YoY
- EBIT came in at ₹35 cr clocking a margin of 17.2%
- Division added 5 new stores in Titan Eye+ (net) whereas Fastrack stores expanded its metro presence by adding a store each in Delhi and Chennai in the quarter

₹203 cr Total Income

11.1%
YoY Growth

₹35 cr EBIT 17.2% EBIT Margin

Glimpses of EyeCare's New Collections



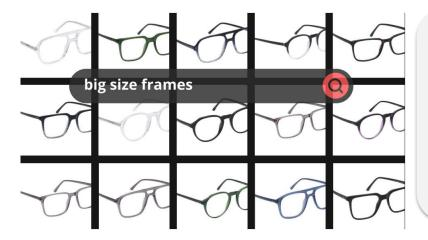


Fastrack Younique Frames & Sunglasses

Metaverse inspired collection with sleek futuristic designs

Fastrack Summer Vibes Sunglasses





Titan Super Size

Trendy acetate frames in bigger sizes

Size 53 and 55







Fastrack Wired Sunglasses

Metal Sunglasses with polarized lenses made in frame factory





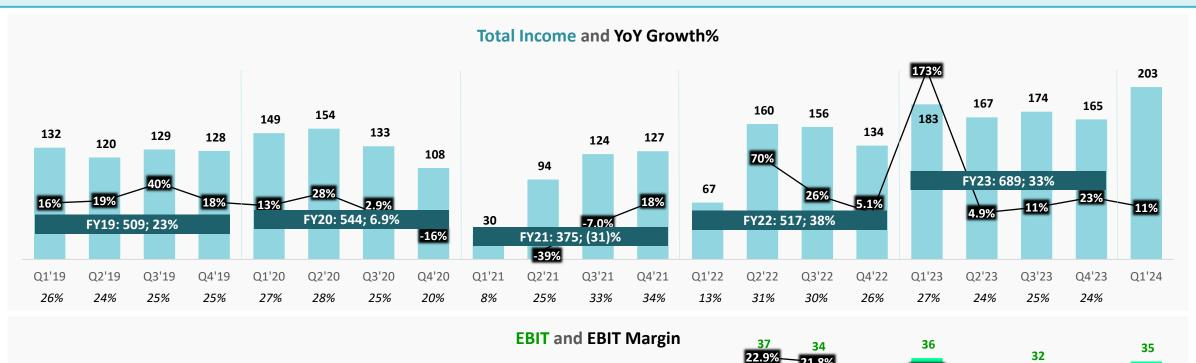


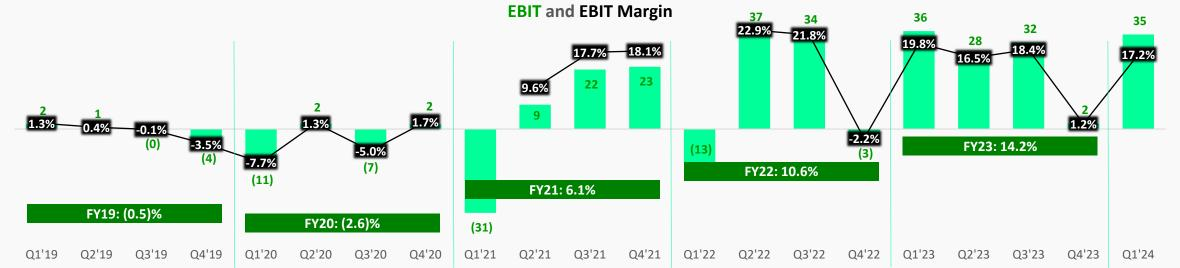
Best Bet Shades Fastrack

Collection of proven SKUs in new colours

EyeCare Standalone Quarterly Performance Trends








Note:

Emerging Businesses

Performance Highlights Marketing Campaigns





Emerging Businesses Performance Highlights



₹76 cr Total Income **36.8%**YoY Growth

₹(27) cr EBIT

(35.5)% EBIT Margin

- Emerging Businesses comprising of Fragrances & Fashion Accessories (F&FA), and Indian Dress Wear (Taneira) clocked a growth of 36.8% in Total Income YoY.
- F&FA Revenues clocked ~12% growth YoY in which Fragrances grew by ~11% YoY and Fashion Accessories comprising primarily of Women's Bags under IRTH and Fastrack brands grew by ~14% YoY
- IRTH brand expanded its offline presence to reach 51 doors in Shoppers Stop and increased online presence to include Myntra, Nykaa Fashion and Tata Cliq in addition to irth.in. SKINN entered Specialty Retail through Tata Cliq Palette, Beauty & Beyond.
- Taneira's Revenues grew by 81% YoY. The brand opened 6 new stores during the quarter of which 3 stores were in new cities of Vijayawada, Agra and Berhampur and balance 3 stores in existing cities of Mumbai, Hyderabad and Lucknow. Taneira's presence now covers 47 stores spread across 25 cities pan-India
- During the quarter, Taneira did it first ever TV campaign on Summer Weddings featuring actress Mrunal Thakur. The Summer Sorbet collection of Breezy Lightweight Sarees, crafted using pure fabrics, were promoted actively on digital platforms
- Following the success of the Kolkata Saree Run, the Pune Saree Run was held at a grander scale and witnessed participation from over 4,500 enthusiastic women. The brand also ran successful heartwarming campaigns on Mother's Day and International Yoga Day celebrating women breaking barriers and empowering themselves through captivating stories

Glimpses of SKINN's Campaign for Noura







Video hyperlinks embedded for the above campaign

Glimpses of Fashion Accessories Launches















Launch of Ecommerce Line

Collection of 57 bags and wallets launched in economy price points with 95% of the collection priced under INR 999

Glimpses of Taneira's Summer Wedding Campaign with Mrunal Thakur



Summer Wedding Campaign

During the quarter, Taneira elevated the joy of wedding celebrations with a high-impact Summer Wedding Campaign - first time on TV

Featuring the elegant and graceful actress, Mrunal Thakur, the brand unveiled the collection of exquisite Lightweight Celebration Sarees, designed to adorn brides and all the friends and family of the bride and the groom









Glimpses of Taneira's Summer Sorbet Collection





Glimpses of Taneira Saree Run and International Yoga Day Campaign







Following the success of the Kolkata Saree Run, the Taneira Saree Run Pune was held on a much grander scale and witnessed over 4,500 enthusiastic women participating in the event, celebrating saree culture and women's health





Real Women, Real Inspiration

On International Yoga Day, Taneira celebrated women practicing yoga in sarees, breaking barriers and empowering themselves through captivating stories

Video hyperlinks embedded for the 'Taneira Saree Run' event

Glimpses of Mother's Day Campaign with Sameera Reddy

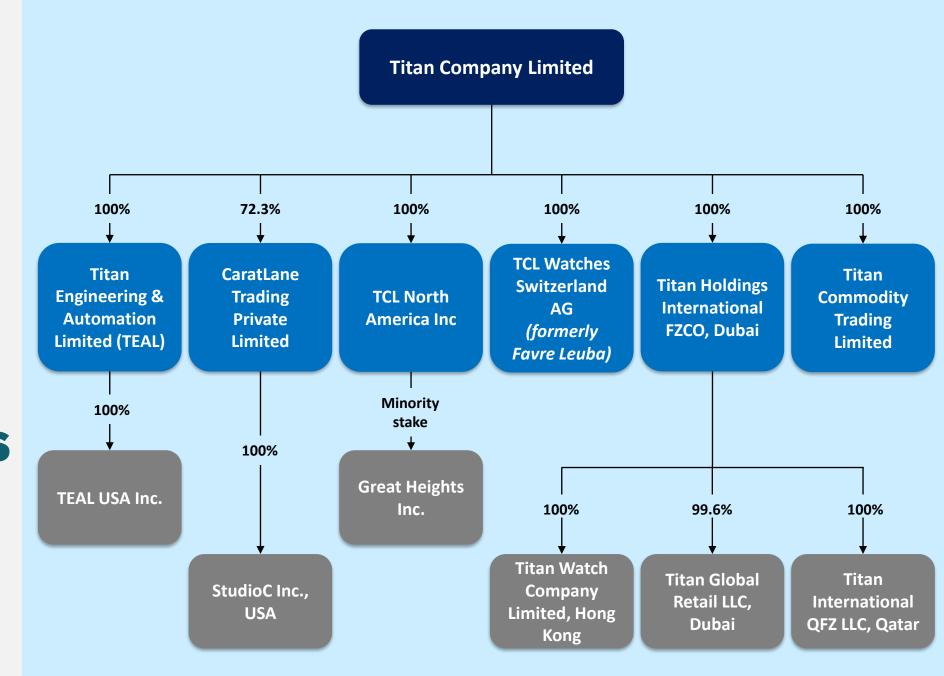






On Mother's Day, Taneira's heartwarming campaign featured Sameera Reddy and influencers styling their mother figures in Taneira sarees, resonating with the audience

Titan Company Limited Subsidiaries



Key Subsidiaries

CaratLane
Titan Engineering &
Automation Limited





CaratLane Trading Private Limited

TITAN

72.3% Owned Subsidiary

- Total Income grew by 32.4% YoY to ₹640 cr driven by gifting campaigns around #FirstSalary and new collections in the first quarter
- Revenue from the key category of Studded grew at ~41% YoY. It continues to contribute ~75% of the total business
- EBIT came in at ₹35 cr with a margin of 5.5%
- Brand launched #FirstSalary campaign focused on expressing gratitude to loved ones by gifting them diamond jewellery
- Minion X CaratLane was launched in Q1FY24 with exciting 20 designs as a perfect gifting solution for a new set of audiences comprising of kids, teens & tweens
- Ada, a new collection was conceptualized, designed and created to celebrate the unique and differentiated woman
- CaratLane added 11 new stores (net) in the quarter taking the total store count to 233 stores spread across 93 cities pan-India


₹640 crTotal Income

32.4% YoY Growth

₹35 cr EBIT **5.5%**EBIT Margin

Glimpses of CaratLane's New Collections and Campaigns





#FirstSalary campaign focused on expressing gratitude to those who support you in your journey, especially your Mom by gifting them diamond jewellery







X

CARATLANE

Go bananas with CaratLane x Minions
A collection especially for the little ones that is
perfect for gifting







Titan Engineering & Automation Limited

Wholly Owned Subsidiary



- Total Income at ₹61 cr was lower by 31.7% YoY
- Within Divisions, Automation Solutions (AS) division Revenues at ₹10.6 cr were lower by ~78% YoY
 whereas Manufacturing Services* (MS) division achieved Revenues of ₹47 cr growing by ~18% YoY
- Order booking in MS was robust with Aerospace industry witnessing an all-time high order bookings and passenger traffic reaching pre-Covid levels, both domestically and internationally. AS business too had a good order position of ₹500+ cr at the end of the quarter of which significant portion is planned for execution in FY24
- EBIT for the quarter was ₹(11) cr with (18.6)% margin



Sun roof assembly line machine



HVCH assembly line

₹61 cr Total Income

₹(11) cr

(31.7)% YoY Growth

(18.6)% EBIT Margin



Motor assembly line

Retail Network

Jewellery
Watches & Wearables
EyeCare
Taneira
Retail Sales Growth



Jewellery Presence



		Mar-23		Quarterly Additions	Jun-23
	Stores	423		10	433*
JC ZanishQ	Area sq. ft.	1.7mn		51K	1.8mn
(HITTOHY)	Town Presence	251		6	257
<i>A</i> ₁	Stores	111		8	119
Mia by JanishQ	Area sq. ft.	64K		8K	72K
by TANISHQ	Town Presence	43		2	45
	Stores	7		-	7
A TATA PRODUCT	Area sq. ft.	24K		-	24K
AININPRODUCT	Town Presence	5		-	5
	Channa	222	١	44	222
CARATLANE ATANISHQ Partnership	Stores	222		11	233
	Area sq. ft.	274K		19K	293K
	Town Presence	88		5	93

Tanishq's International Presence








Tanishq Abu Dhabi





Watches & Wearables Presence





Multi Brand Outlets Presence

8,000+ Multi Brand Retailers (MBR)

2,100+ **MBR Town Presence**

850+ Large Format Stores (LFS)

192 LFS Town Presence

EyeCare Presence



		Mar-23	Quarterly Additions	Jun-23
TITAN EYE+	Stores Area sq. ft.	896* 554K 352	5 3к 5	901* 557K 357
	Will reserve	332		337
	Stores	5	2	7
fascrack oo	Area sq. ft.	5.8K 1	1.8K 2	7.6K 3

Taneira Presence



Mar-23

115K

TANEIRA

A TATA PRODUCT

Stores 41

6

Quarterly

Additions

Area sq. ft.

24K

Town Presence 22

3


47

Jun-23

139K

25







Retail Sales (Secondary UCP) Growth



Q1FY24	JC PHSINAJ	CARATLANE A TANISHQ Partnership	T TITAN	fastrack	HELIOS	Watches LFS	TITAN EYE+
Total	21%	44%	8%	(4)%	40%	33%	13%
Like-to-Like	16%	8%	2%	(11)%	20%	13%	3%

Note:

2. All growth numbers referred to are of Titan's domestic retail business



^{1.} Retail UCP (Uniform Consumer Price) growth captures secondary sales in Titan branded retail stores (including franchisees) and Large Format Stores; Whereas the reported revenue (net of discounts, payouts & GST) comprises of secondary sales to consumers in L1 and L2 stores and primary sales to L3 stores, distribution partners and institutional clients

Financial Performance

Statement of Profit and Loss
Total Income and EBIT
Capital Employed
Financial Trends



Standalone Statement of Profit and Loss Highlights



Particulars (in ₹ Crores)	Q1FY23	Q1FY24	YoY%
Operating Revenue	8,605	10,207	18.6%
Total Income	8,649	10,306	19.2%
EBITDA	1,208	1,202	(0.5%)
%	14.0%	11.7%	(230) bps
EBIT	1,121	1,103	(1.6%)
%	13.0%	10.7%	(226) bps
PAT	793	777	(2.0%)
%	9.2%	7.5%	(163) bps

Note:

2. Profitability & expense percentages are computed on Total Income excluding bullion sales

^{1.} Operating Revenue and Total Income excludes bullion sale of ₹938 cr and ₹356 cr in Q1FY24 and Q1FY23 respectively

Consolidated Statement of Profit and Loss Highlights



Q1FY23	Q1FY24	YoY%
9,087	10,956	20.6%
9,131	11,070	21.2%
1,240 13.6%	1,239 11.2%	(0.0%) (238) bps
1,137 <i>12.5%</i>	1,111 <i>10.0%</i>	(2.3%) (242) bps
790	756	(4.4%) (183) bps
	9,087 9,131 1,240 13.6% 1,137 12.5%	9,087 10,956 9,131 11,070 1,240 1,239 13.6% 11.2% 1,137 1,111 12.5% 10.0% 790 756

Note:

2. Profitability & Expense percentages are computed on Total Income excluding bullion sales

^{1.} Operating Revenue and Total Income excludes bullion sale of ₹941 cr and ₹356 cr in Q1FY24 and Q1FY23 respectively

Q1FY24 Total Income and EBIT



Total Income (in ₹ Crores)	Q1FY23	Q1FY24	YoY%
Jewellery	7,600	9,070	19.3%
Watches and Wearables	785	890	13.4%
EyeCare	183	203	11.1%
Emerging Businesses	56	76	36.8%
Corporate	25	67	165.3%
Standalone (w/o bullion sale)	8,649	10,306	19.2%
Jewellery - Bullion sale	356	938	
Standalone	9,005	11,244	24.9%
Caratlane	483	640	32.4%
TEAL	89	61	(31.7%)
Others/ Consol. Adj. (2)	(90)	67	
Consolidated	9,487	12,011	26.6%

EBIT (in ₹ Crores)	Q1FY23	Q1FY24	YoY%
Jewellery	1,027	999	(2.7%)
Watches & Wearables	103	102	(1%)
EyeCare	36	35	(3%)
Emerging Businesses	(10)	(27)	157%
Corporate	(35)	(6)	(82.7%)
Standalone	1,121	1,103	(1.6%)
Caratlane	34	35	5%
TEAL	(5)	(11)	114.0%
Others/ Consol. Adj. (2)	(12)	(16)	
Consolidated	1,137	1,111	(2.3%)

EBIT Margin (3)	Q1FY23	Q1FY24	YoY
Jewellery	13.5%	11.0%	(250) bps
Watches and Wearables	13.1%	11.5%	(165) bps
EyeCare	19.8%	17.2%	(260) bps
Emerging Businesses (1)	(18.9%)	(35.5%)	N.M.
Standalone	13.0%	10.7%	(226) bps
Consolidated	12.5%	10.0%	(242) bps

Note:

- 1. Emerging Businesses include Fragrances and Fashion Accessories, Indian Dress Wear
- 2. Others consist of Titan Subsidiaries excluding CaratLane and TEAL; Others in Total Income includes ₹3 cr of CaratLane bullion sales
- 3. EBIT margin is calculated on Total Income excluding bullion sale
- 4. Total Income and EBIT from International Business is included in the respective divisions

Standalone Capital Employed



Business Segment	Segment Assets	
(in ₹ Crores)	30-Jun-22	30-Jun-23
Jewellery	12,490	15,496
Watches & Wearables	2,405	3,089
EyeCare	496	667
Emerging Businesses (1)	257	364
Corporate (unallocated)	5,083	5,501
Total	20,731	25,117

Segment Liabilities		
30-Jun-22	30-Jun-23	
8,947	8,897	
917	1,018	
275	397	
122	164	
306	1,863	
10,567	12,339	

Capital Employed			
30-Jun-22	30-Jun-23		
3,543	6,599		
1,488	2,071		
221	270		
134	200		
4,778	3,638		
10,164	12,778		

Consolidated Capital Employed



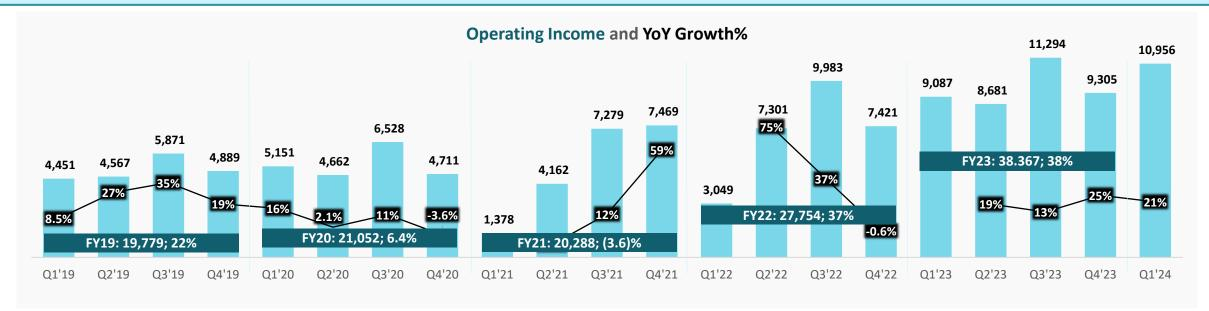
Business Segment	Segment Assets	
(in ₹ Crores)	30-Jun-22	30-Jun-23
Jewellery	13,905	18,033
Watches & Wearables	2,437	3,128
EyeCare	496	670
Other Businesses (1)	794	1,035
Corporate (unallocated)	4,330	4,572
Total	21,962	27,438

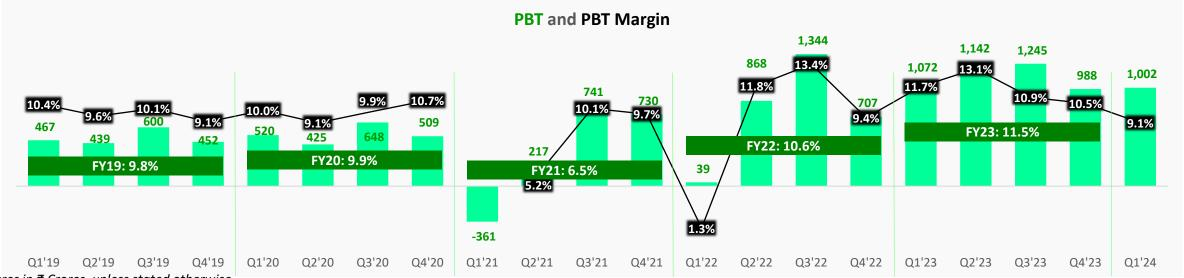
Segment Liabilities		
30-Jun-22	30-Jun-23	
10,014	10,437	
925	1,043	
275	399	
319	461	
306	2,434	
11,839	14,774	

Capital Employed		
30-Jun-22	30-Jun-23	
3,891	7,595	
1,511	2,085	
221	271	
475	574	
4,024	2,138	
10,123	12,663	

Consolidated Quarterly Performance Trends







1. Figures in ₹ Crores, unless stated otherwise

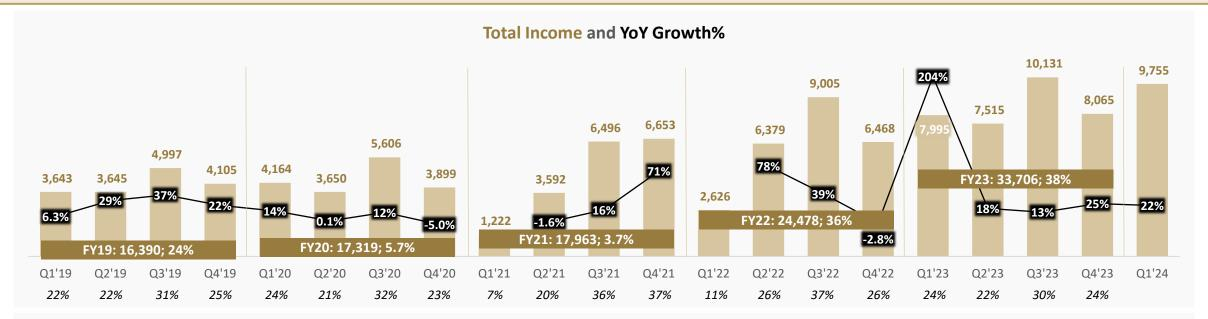
Note:

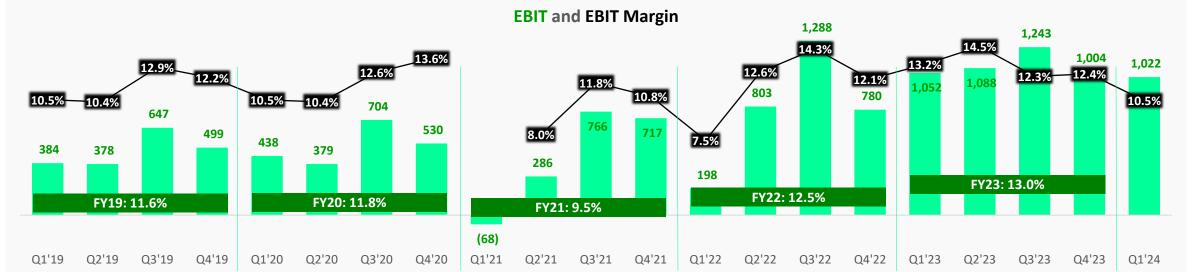
3. PBT is before exceptional items; PBT% is computed on Total Income excluding bullion sales

^{2.} Operating Income excludes bullion sale and Other Income

Jewellery Consolidated Quarterly Performance Trends







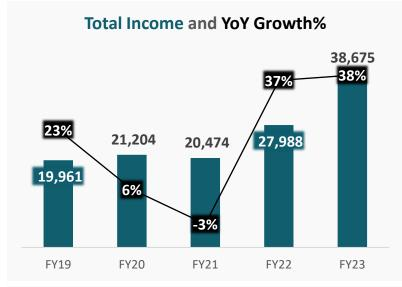
1. Figures in ₹ Crores, unless stated otherwise

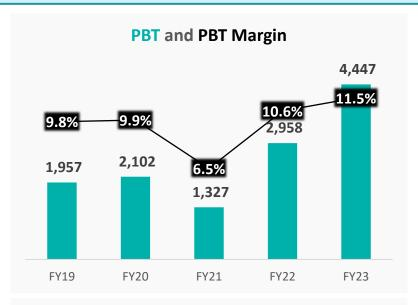
2. Total Income excludes bullion sale

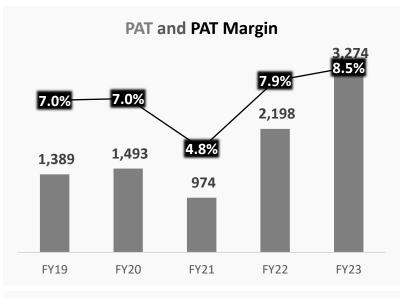
Note:

Annual Consolidated Performance Trends

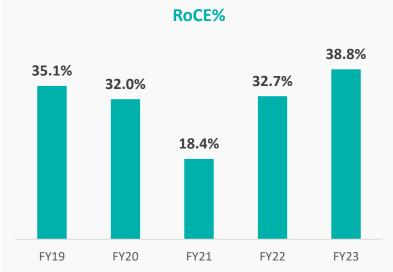


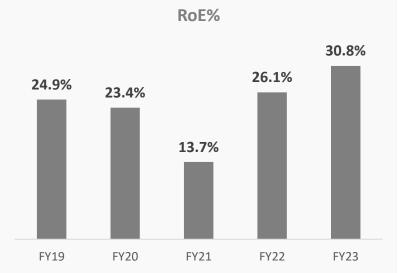








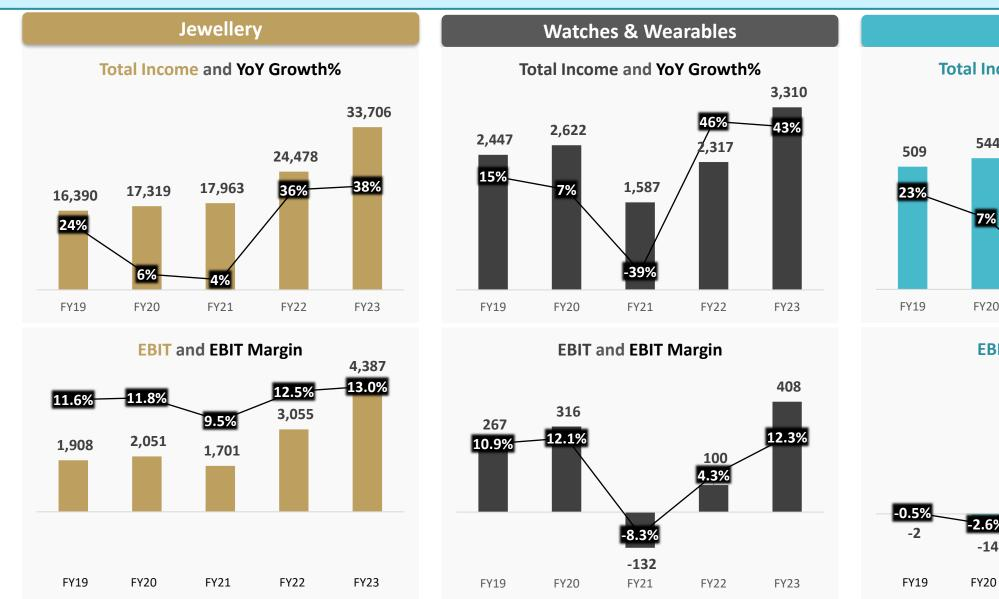


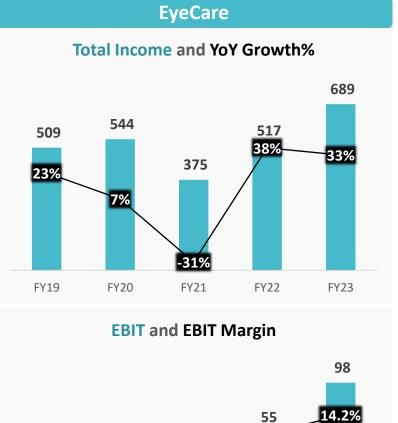


- 1. Figures in ₹ crores, unless otherwise stated
- 2. Total Income excludes bullion sale of ₹1,357 cr in FY21, ₹1,045 cr in FY22 and ₹2,208 cr in FY23
- 3. EBIT excludes exceptional items for RoCE% calculation

Annual Consolidated Performance Trends







FY21

10.6%

FY22

- 1. Figures in ₹ crores, unless otherwise stated
- 2. Jewellery Income excludes bullion sale of ₹1,357 cr in FY21, ₹1,045 cr in FY22 and ₹2,208 cr in FY23

FY23

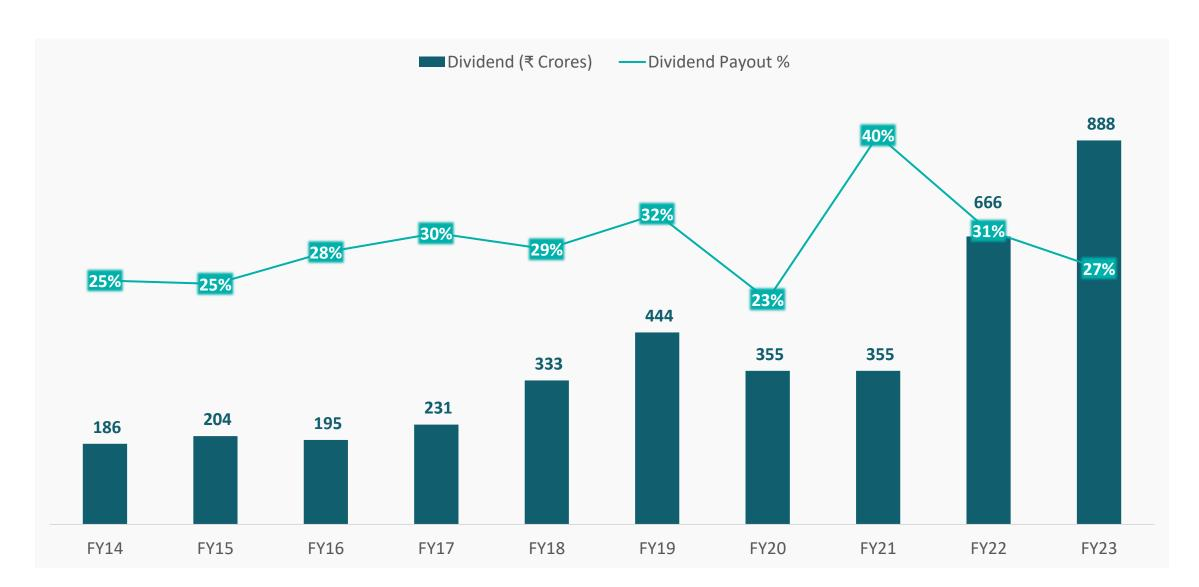
Other Updates

Dividend
Shareholding Information
Awards and Recognition
Sustainability at Titan



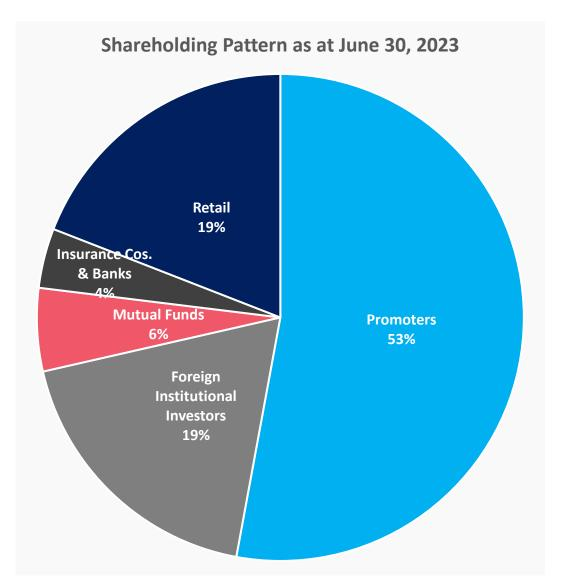
Dividend





Shareholding Information





Stock Information		
BSE Ticker	500114	
NSE Ticker	TITAN	
Market Capitalization (Mar 31, 2023)	₹ 2.7 lakh crores	
Number of Shares Outstanding	88.78 crores	



Awards & Recognition





Company of the Year by Business Award



CEO of the Year by Forbes India



Best Organisations for Women by Economic Times



Top 40 India's Workplaces in Health & Wellness by Great Place to Work



Winner Best Vegan Sarees at PETA India's 2022



Good Delivery List by MCX



Product and Smart Category Winner by Reddot



Most Sustainable Companies Award at Sustainable World Conclave 2023



Top 24 Organizations The Employer of the **Future** by Leadup Universe









Titan LeAP Program



Project Tarasha



Happy Eyes







Agriculture / Water / Livelihood programs



Girl Child/ Education

- Titan Kanya, Kanya+ and the holistic engagement program of Kanya Sampurna started the year with developing teaching learning materials, training facilitators and tutors, tracking enrolments of students at schools and gearing up for implementation immediately after schools reopened
- The science education program has started in all intervention areas. The highlight for the year is to support 10 Atal Tinkering Labs in and around Raichur

Skill development for underprivileged

- Skilling programs in the categories of 'For employment', 'For employability' and 'Entrepreneurship / Livelihood development' programs started in the right earnest. Newer elements of training have been introduced, new programs have been designed with existing partners and a new partner has been identified for skilling the disabled in Tamil Nadu
- Groundwork for setting up a new Titan LeAP Centre at Coimbatore is going on. Many new employers have been signed up as employment partners

Support for Indian Arts, Crafts & Heritage

• Under the aegis of the vertical of Indian Heritage Arts and Crafts, holistic support was extended to 7 different craft clusters through independent projects and over 40 craft enterprises under Project Tarasha



Affirmative Action

• An MoU was signed with DET, Tamil Nadu for developing the 5 Tribal ITIs of the State. Support to many new tribal institutions have been planned and the initial preparations have commenced

Responsible Citizenship

- The Happy Eyes project has taken off very well and covers:
 - Screening and appropriate vision correction of Government and Aided school children and teachers
 - Screening of the urban poor with the help of a Mobile Rural Vision Program
 - Screening of the less privileged at Vision Centres
 - Project to make 2 blocks of Tamil Nadu Vision Impairment Free
- The water shed agri-livelihood development program covering about 3,500 hectares of land in Krishnagiri and TV Malai is on track
- The program in Uttarakhand for multi-level development of 60 villages and to make them water smart is in its 2nd year of operations
- After a successful pilot in FY23, a 3-year agri-water-livelihood development project in Nagaland has been signed up to benefit farmers of Phek district and is progressing well
- Titan Footprints: Titan's volunteering program was active with a total of close to 1,253 volunteering hours involving 615 volunteers across the Company either in CSR projects or other local initiatives



Waste Management

• At Watches & Wearables, organic sludge from STP (Sewage Treatment Plant) is converted as manure and distributed for agricultural purpose. 47 tons of manure were distributed during the last 3 months

Water

- Locational water conservation initiatives continue to reduce fresh water consumption
- At Watches & Wearables, usage of STP recycled water (through ultra filtration / RO system) for washroom applications was initiated (Apr'23 to June'23) resulting in fresh water saving of 1,783 KL

Energy conservation

• At Watches & Wearables, design envelope pumps - a new technology pump with inbuilt VFD options have been installed for our centralized A/c system and chilled water distribution network that resulted in energy conservation of 10,000 Units/Year

Other Notable Initiatives

- Large scale tree plantation in over 100 government schools in Krishnagiri was initiated
- Multiple engagement points on substituting plastics are being explored



Thank You

For any queries, please email to investor-relations@titan.co.in