

Titan Company Limited

Delivering value by creating brands February, 2018

Disclaimer

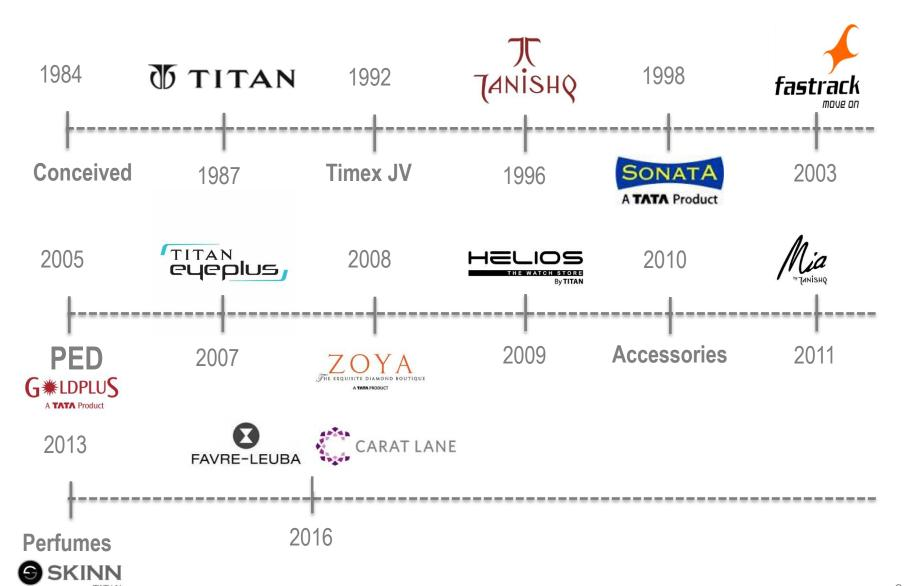


Certain statements are included in this release which contain words or phrases such as "will," "aim," "will likely result," "believe," "expect," "will continue," "anticipate," "estimate," "intend," "plan," "contemplate," "seek to," "future," "objective," "goal," "project," "should," "will pursue" and similar expressions or variations of these expressions that are "forward-looking statements." Actual results may differ materially from those suggested by the forward-looking statements due to certain risks or uncertainties associated with our expectations with respect to, but not limited to, our ability to implement our strategy successfully, the market acceptance of and demand for our products, our growth and expansion, the adequacy of our allowance for credit to franchisees, dealers and distributors, technological changes, volatility in income, cash flow projections and our exposure to market and operational risks. By their nature, certain of the market risk disclosures are only estimates and could be materially different from what may actually occur in the future. As a result, actual future gains, losses or impact on net income could materially differ from those that have been estimated.

In addition, other factors that could cause actual results to differ materially from those estimated by the forward-looking statements contained in this document include, but are not limited to: general economic and political conditions in India and the other countries which have an impact on our business activities; inflation, unanticipated turbulence in interest rates, foreign exchange rates, the prices of raw material including gold and diamonds, or other rates or prices; changes in Indian and foreign laws and regulations, including tax and accounting regulations; and changes in competition and the pricing environment in India. The Company may, from time to time make additional written and oral forward-looking statements, including statements contained in the Company's filings with SEBI and the Stock Exchanges and our reports to shareholders. The Company does not undertake to update any forward-looking statements that may be made from time to time by or on behalf of the Company, to reflect events or circumstances after the date thereof.

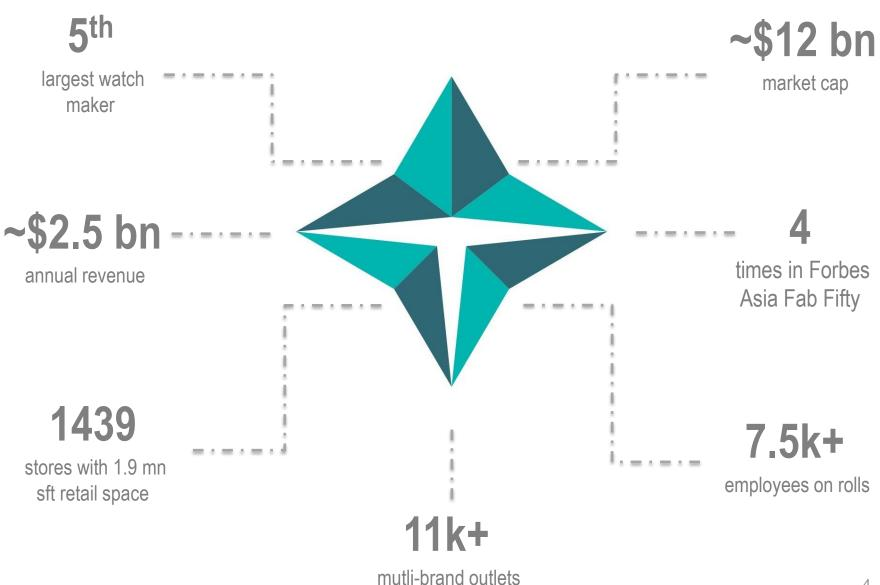
The Journey





Titan Today





Our Strengths





Design and Development

800+ New time products every yearreddot Award to 2 Edge watchesDifferentiated Jewellery CollectionsCustomized lenses with 3D visual mapping

Manufacturing

12 Manufacturing and assembly facilities
State of the art Karigar Centres for Jewellery
Components exported to Swiss watch makers
3600+ employees engaged in factories

Brand Building

Sonata: India's largest selling watch brand Fastrack: India's largest youth brand Tanishq: India's leading Jewellery brand Raga: Exclusive women's watch brand

Retail and Customer Service

Exceptional Customer Experience
Merchandising Effectiveness
Impactful Retail Identities
Engagement of store staff
Extensive After Sales Service network

Our Brands












Luxury



ZOYA

Premium













Mid Market















TITAN



Our EBO Network









ZOYA (3)

Luxury

HELIOS

THE WATCH STORE
By TITAN

(67)

Premium



(481)



TITAN **eyeplus**,

(478)

Mid Market

Watch Care Centres

(716)



(164)



CARAT LANE (30)

Mass Market



(4)

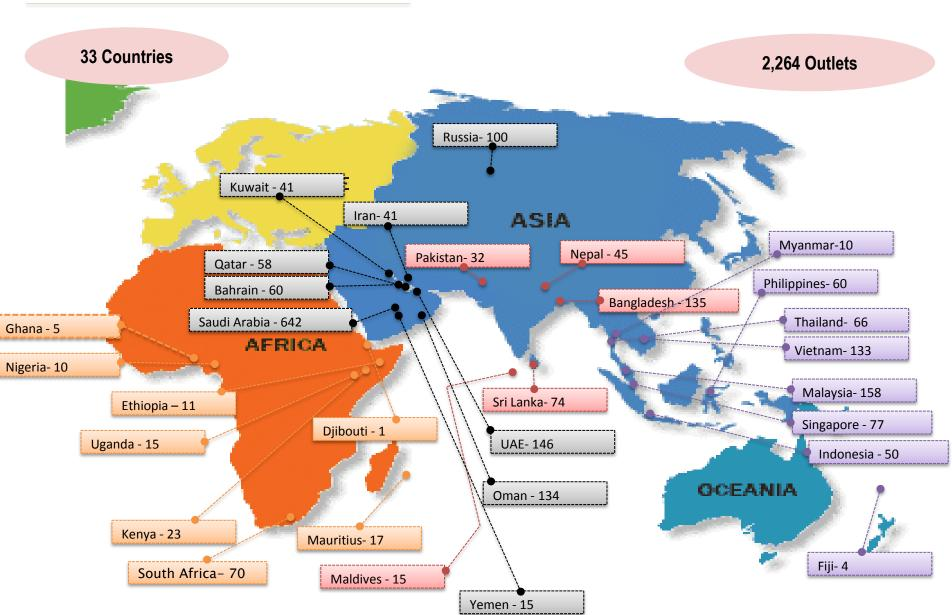
1439 Exclusive Stores

271 Towns

Over 1.9 mn sq ft of retail space

International Presence





*Titan Watches are now available in USA through ecommerce partners

Watches



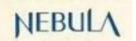














Brands

6 major in-house brands & 8 licensed brands

Manufacturing

6, state of the art, watch and component manufacturing/assembly plants

Points of Sale

EBO: World of Titan, Fastrack Stores

OWN MBO: Helios

MBO: present across 11k+ dealers/ MBOs LFS: Large format departmental stores ECOM: www.titan.co.in and market places EXPORTS: 2,264 pos in 33 countries

Customer Service

Largest network of exclusive service centers 716 watch care centers in 277 towns

Sophisticated Design & Development

Core strength: Industrial, Retail and Graphic design Numerous international award-winning designs

Watches







Sonata Super Fibre:For the young and active



Fastrack: For those who wear their attitude on their wrist





Fastrack Reflex Acivity
Tracker Band: Geared
up for Action



Titan Juxt: Smarter. By far.



Zoop: for the imaginative, talented and energetic child of today



Xylys: Swiss made watches, Crafted for Connoisseurs

Watches Manufacturing





Watch factory, Hosur



Watch Assembly



Pantnagar factory





WORLD OF TITAN

481 showrooms (Net 7 additions YTD) 221 towns – 412k sft



FASTRACK STORES


164 showrooms (Net 9 additions YTD) 83 towns – 98k sft



HELIOS STORES

67 showrooms (Net 18 additions YTD) 32 towns – 64k sft











Jewellery













Brands

TANISHQ: flagship brand ZOYA: luxury segment play

MIA: Tanishq sub-brand for work wear jewellery

CARATLANE: a Tanishq partnership, ecommerce brand

Manufacturing

Studded jewellery manufactures mostly in-house Plain gold jewellery mostly outsourced

3 manufacturing facilities

4 state of the art karigar centers: Industry best practice

Points of Sale

Largest jewellery retailer in the country Jewellery sales through EBO and ecommerce

EBO: Tanishq, Mia, Caratlane

Ecommerce: www.titan.co.in and www.caratlane.com


Design Excellence

Key product differentiator

Capability for in-house design of many collections

Jewellery









As beautiful as your work.





Diamond and Gemstone Jewellery

View Collection O













Jewellery















Tanishq Stores

243 showrooms (Including 3 Zoya stores)

Net 32 Tanishq stores and 1 Zoya store added YTD, including 20 erstwhile Gold Plus stores (101k sft added YTD)

147 towns - 971k sft



Gold Plus Stores

- 4 showrooms (Net 20 conversions YTD)
- 4 towns 8k sft



Mia Stores

32 stores across 10 cities (~8k sq ft)



Carat Lane Stores

30 showrooms across 14 towns (~20k sq ft)





Eye Wear











Brands

TITAN EYE PLUS: Retail brand

TITAN: main in-house frames and lenses brand

FASTRACK and GLARES: in-house sunglasses brand

LICENSED BRANDS: for frames and lenses

Manufacturing

State of the art lens lab in Chikkaballapur Satellite lens labs in major cities to improve turn around time

Frame manufacturing facility to commence operations soon

Points of Sale

TITAN EYE PLUS: India's largest optical retail chain Sunglasses sales through departmental store kiosks and MBO format also

Differentiators

Zero-error testing

Vision check online

Remote eye testing at stores

Tie-up with Sankar Nethralaya for training of store staff and optometrists

Eye Wear







Frames
In-house Brands

Sunglasses In-house Brands









Lens Labs











Titan Eye Plus Stores

478 showrooms (Net 30 additions YTD) 210 towns – 327k sft

Fragrance





Brands

SKINN by Titan

Fine French perfumes at very attractive price points 12 fragrances launched so far

Manufacturing

Manufactured in France by celebrated perfumers, and distilled from the finest ingredients

Bottled in France and India

Points of Sale

Sold through World of Titan Channel, key departmental store chains and Ecommerce One of the highest selling perfumes in all departmental stores

Plans to strengthen the distribution further in the coming year

Packaging innovations for trial and gifting

Differentiators

Exceptional fragrances at a very attractive price point Similar products from international competition at very high price points

Domestic branded competition almost non existent

Titan Company Limited



Q3 Performance



Q3 Background

- The Company had good sales and profit growth during the Q3 FY 17-18 on account of good festive season demand
- The applicability of the Prevention of Money Laundering Act to the jewellery industry was suspended during the quarter. The Act required the stores to collect KYC for all sales in excess of Rs 50,000 and file certain returns as applicable. The suspension led to resurgence in sales in Tanishq stores, in time for the festival season.
- The GST on watches and sunglasses has been revised to 18% from 28%. The GST rate on frames has been revised from 18% to 12% which is in line with the GST levy on a complete spectacle
- Both, Watches and Eye Wear division undertook a price correction, commensurate to the reduction in the GST rate
- The reported revenue growth figures for watches and eye wear division are understated as the erstwhile excise duty equivalent also gets subsumed in the revenue component hence reducing the revenue growth
- The Company has done well on the cost optimization front in this quarter, also aided by the availability of input tax credit on many overheads which were not available earlier
- The Company added 73 stores with a retails space of 75k sq feet in YTD December FY 17-18



Q3 Background

Jewellery

- Good traction in the wedding jewellery segment and success of collections like Padmavati helped Tanishq in continuing to gain market share. Brand health metrics continued to strengthen as well.
- The division had a very high base for the quarter. The festival season in Q3 FY 16-17 was excellent with Dussera and Diwali in the same quarter. While there was the one-off event of demonetization last year, the effect of the same on Tanishq was minimal and the division had reported a growth of 15% in Q3 FY 16-17.
- The retail growth for the quarter of 15% was therefore all the more satisfying and was in line with our expectations.
- The primary growth for the quarter was 7% lower than the retail growth primarily due to lower franchisee billing to L3 channel compared to the secondary sale. As reported earlier, primary billing was much higher towards the end of the previous quarter in anticipation of the festive season.
- Good gross margins and operating leverage resulted in the profit growth being a healthy 15%.
- Tanishq celebrated its 20th Anniversary with exciting customer offers in stores in the month of December 2017
- 32 Tanishq (net) and 1 Zoya stores added YTD December FY 17-18 including conversion of 20 Gold Plus stores to date adding upto about 101k square feet



Q3 Background

Watches

- Q3 was a very good quarter for the Watch division. While the top line growth was 4.7%, if figures were restated for excise duty corrections, the growth in the quarter comes to 11%.
- Domestic watches sales have grown by 11% in volume and value terms (restated for excise duty correction)
- The Fastrack brand grew by 26% in volume terms marking a significant resurgence of the brand
- International business has had a very encouraging debut on Amazon US website, with 60% of the buyers not being of Indian origin
- Titan launched two landmark products in the women's watch category Titan We and a collection of watches designed by celebrated designer Masaba Gupta, exclusively for Titan.
- The division added 7 WOTs, 9 Fastrack and 18 Helios stores adding upto 10,000 sq feet in the year so far

Eye Wear

- The Titan Eye Plus Business did well during the quarter with 23% retail growth and 14% like to like growth
- The reported revenue was flat on account of excise component absorbed in reported revenue on account of GST implementation and continued underperformance of sunglass business
- The Sunglasses business declined by 19% as it has a very high component of distribution and the distributors/dealers continue to remain vary about stocking this category despite the reduction in the GST rate to 18% from 28%
- Omni Channel: Rolled and delivered first set of endless Aisle and Ship from Store orders
- 30 stores measuring 21k sft were added in the year



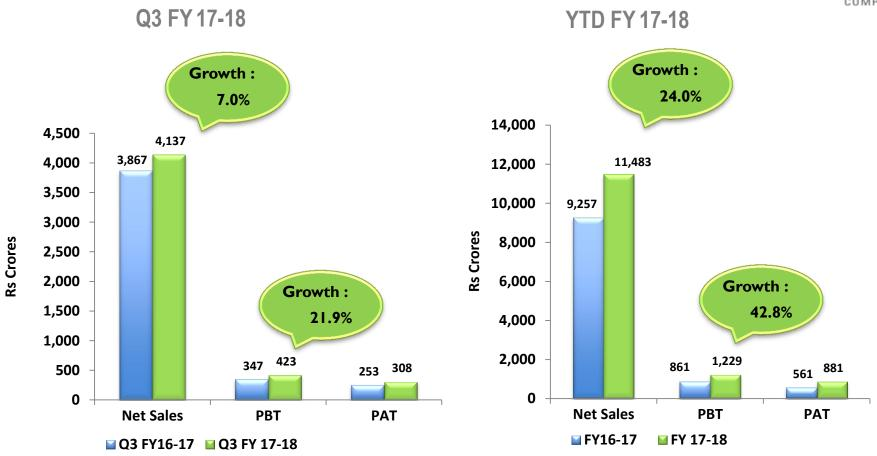
Q3 FY 17-18 Retail Growth

	Sales value growth	<u>Like to like</u> <u>growth</u>
World of Titan	8%	7%
Tanishq	15%	12%
Helios	37%	4%
Fastrack	10%	6%
LFS	11%	6%
Titan Eye+	23%	14%

Note – Retail growth is based on sales to consumers in the retail channel only and is at price to consumer whereas revenue recorded in financials is based on primary billing to L3 and trade channels and after netting payouts to channel partners

Company Performance Q3 FY 17-18- Standalone

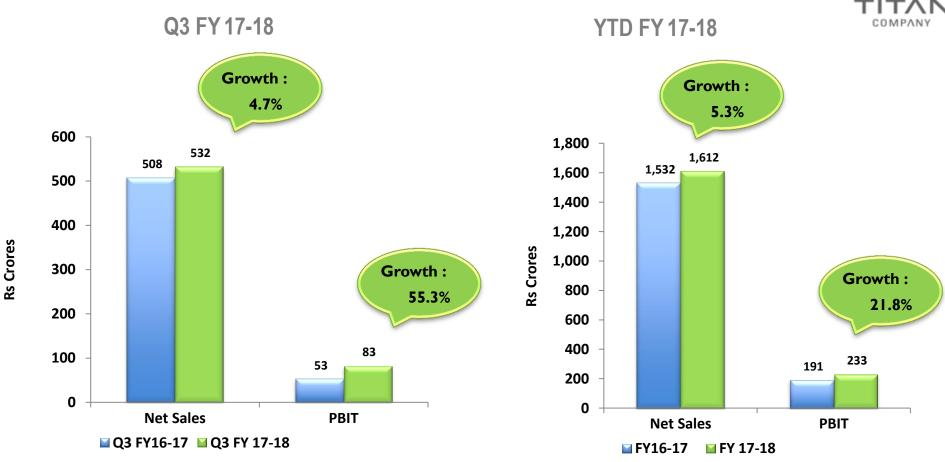




- While revenue grew by 7% in Q3 FY 17-18, the profits grew by 22% on account of gross margin improvement and overhead efficiencies
- PBT is before VRS expense of Rs 0.6 Cr for Q3 FY 16-17, Rs 11 cr for YTD FY 17-18 and Rs 94 cr YTD FY 16-17
- PBT Margin continues to be over 10% for the quarter and has gone up to 10.7% for the year

Watches

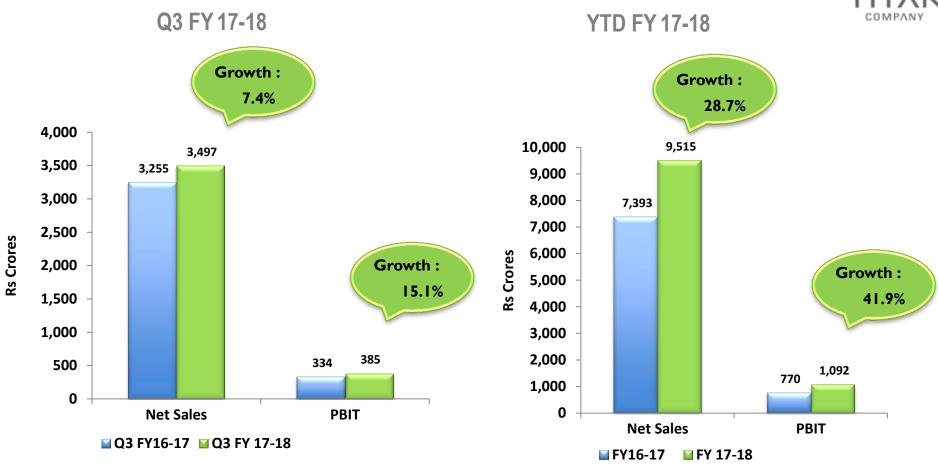




- Revenue growth would be 11% for Q3 FY 17-18, after adjusting for excise duty/exemptions in PY and CY
- Volume growth continues to be very good at 11%
- PBIT above is before VRS impact for the division of Rs.10 cr for YTD 17-18 and Rs.65 cr for YTD FY 16-17
- The reported PBIT margin for the quarter of 15.6% would come down to 12.6% if we exclude accounting in the current quarter for GST refunds and input tax credits on transitional stock pertaining to the previous quarter.
- PBIT margin of 14.5% for the year so far is on the back of strong revenue growth, gross margin improvement and control on costs

Jewellery



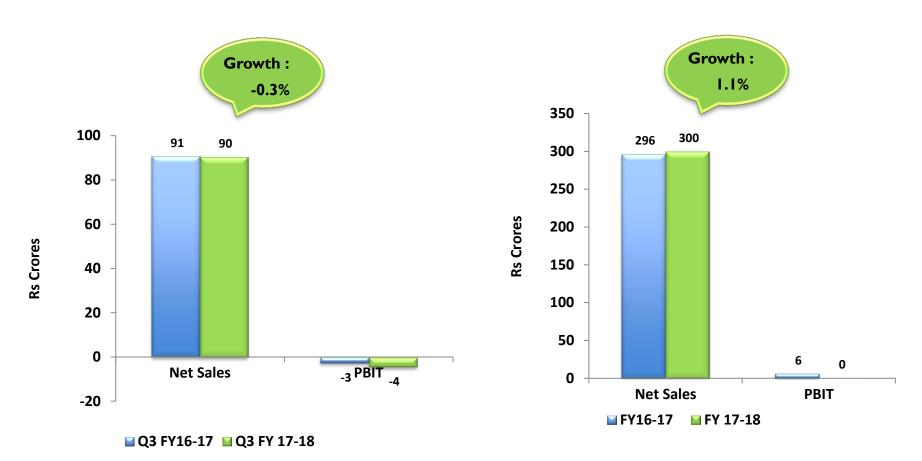


- Revenue growth appears low at 7.4% primarily due to lower primary billing of Rs 170 cr to L3 channel in the quarter
- Grammage growth is 6% for Q3 and 29% for YTD
- The studded ratio was excellent at 25% for the quarter compared to 21% in the same quarter in the previous year, driving gross margins and profits up substantially
- PBIT above is before VRS impact for the division of Rs.1 cr for YTD FY 17-18 and Rs. 14 cr for YTD FY 16-17





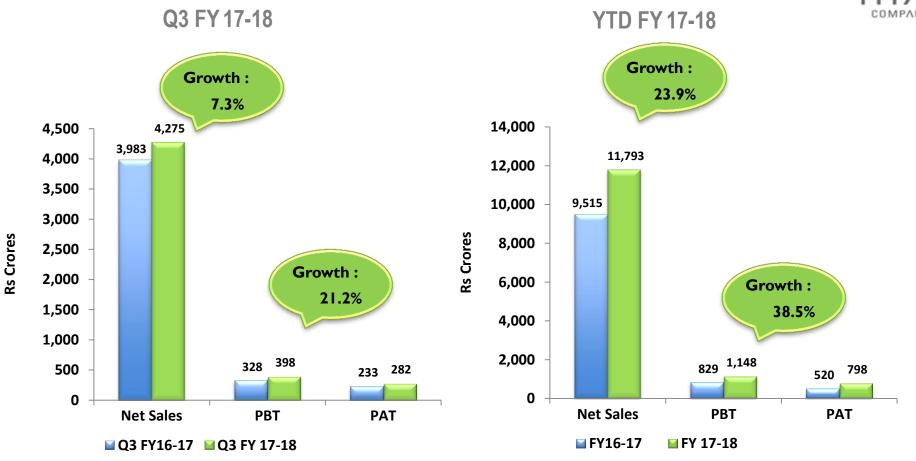




- Flat top line only because of Sunglasses business that declined by 19% for the quarter effect of GST continuing
- PBIT above is before VRS for the division of Rs.4 cr for YTD FY 16-17.

Company Performance - Consolidated

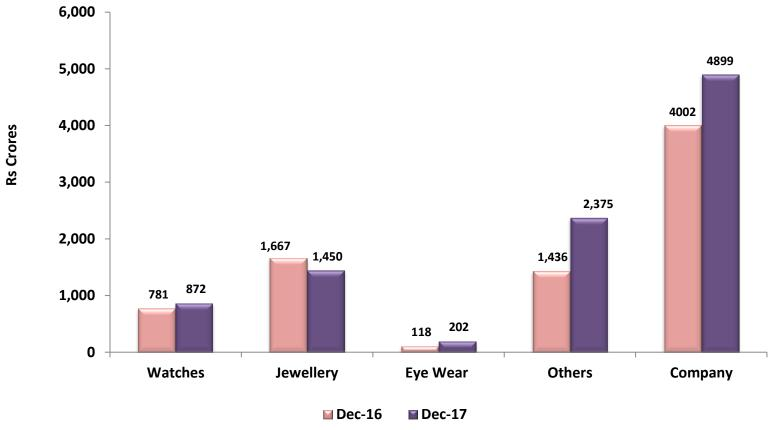




- Growth in revenues in Caratlane continues to be good but TEAL declined in growth in the year so far due to delays in shipments of some major contracts that are expected to take place in Q4
- PBT figures are before consolidated VRS cost of Rs.0.6 cr for Q3 FY 16-17 and Rs 100 cr for YTD FY16-17 and Rs.11 cr for YTD FY17-18.

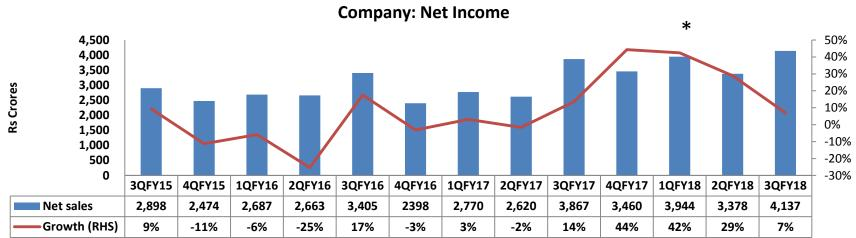
Capital Employed

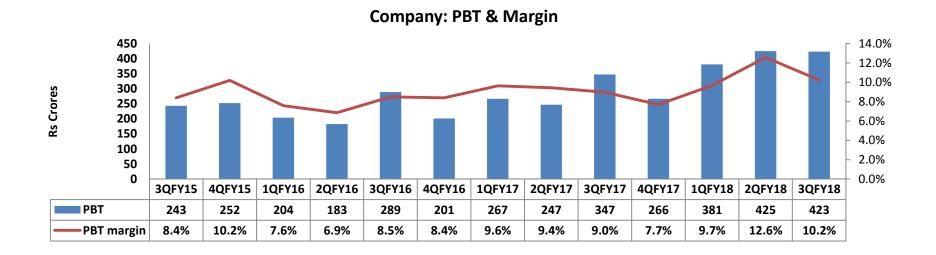




- Jewellery capital employed declined as the division procured more Gold on Lease this year and increase in GHS balance.
- Sharp increase in corporate capital employed primarily due to increase in cash and cash equivalents, capital expenditure for new corporate office, investments in subsidiaries and increase in dues from Government post implementation of GST



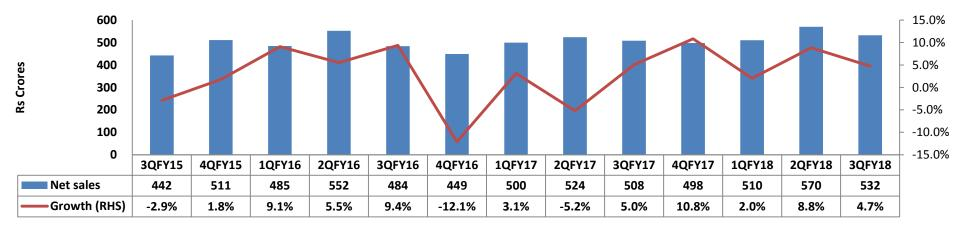




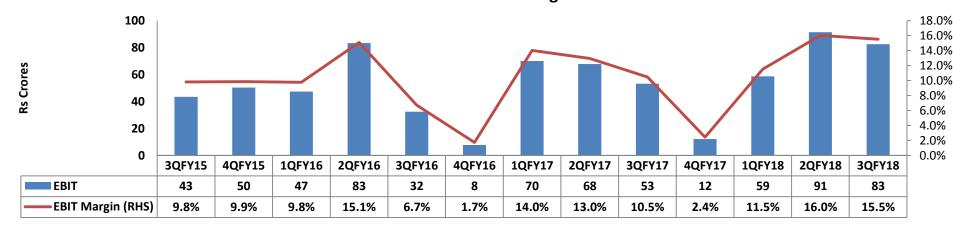
^{*} Financials of the Company do not include PED from Q1 FY 17-18 onwards due to its demerger into TEAL





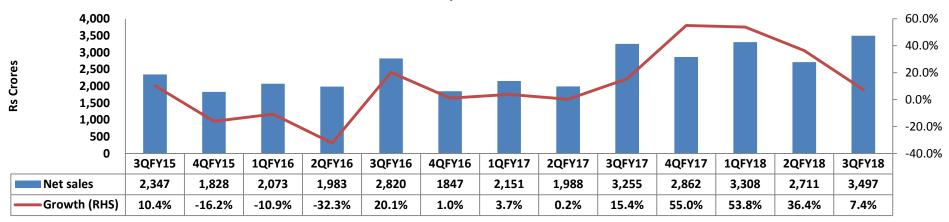


Watches: EBIT & Margin

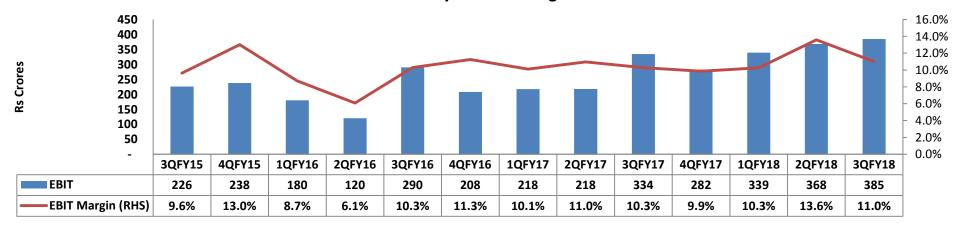






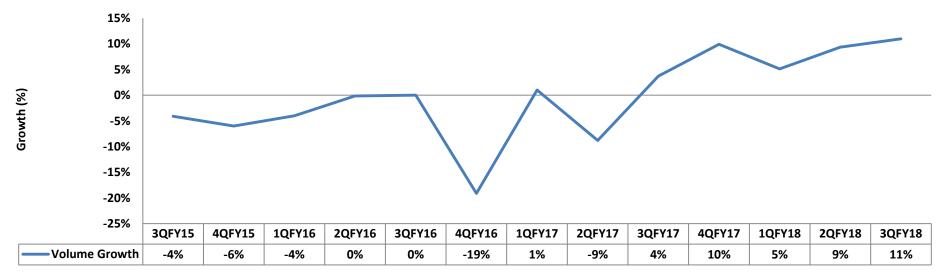


Jewellery: EBIT & Margin

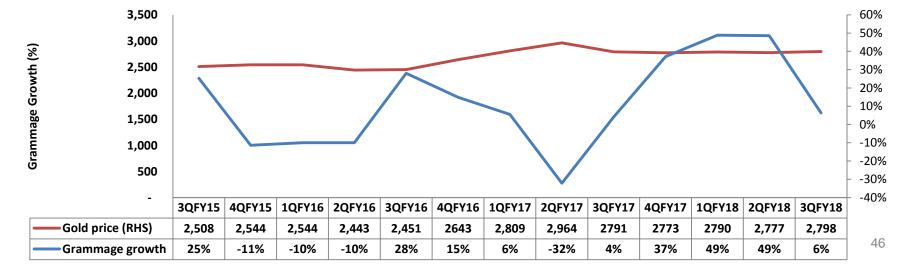






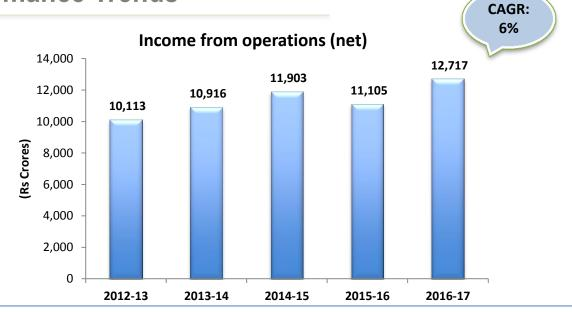


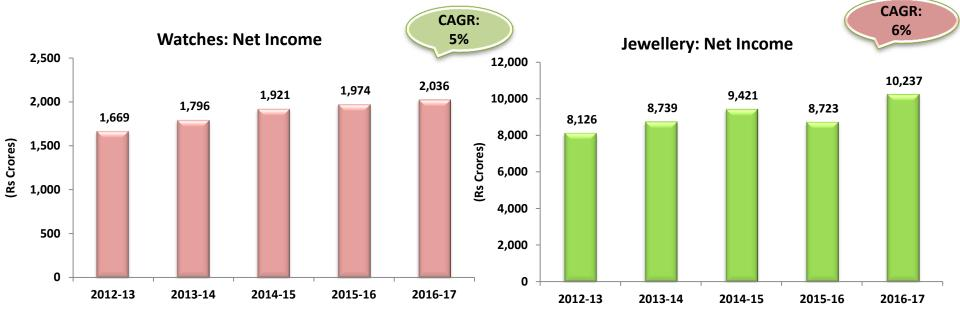
Jewellery: Gold price (22kt) and Grammage growth





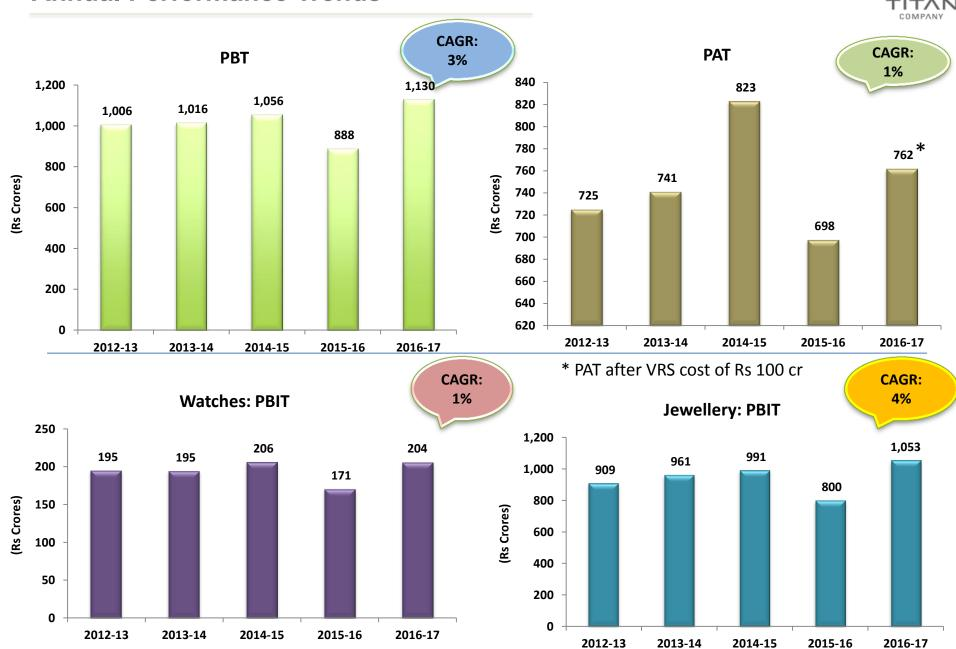
Annual Performance Trends





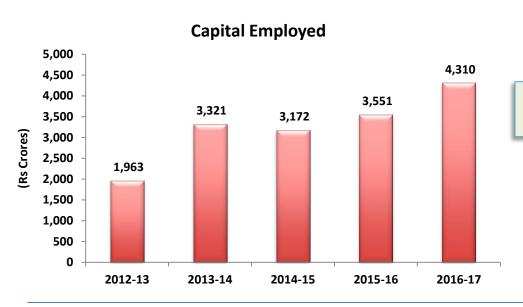
Annual Performance Trends



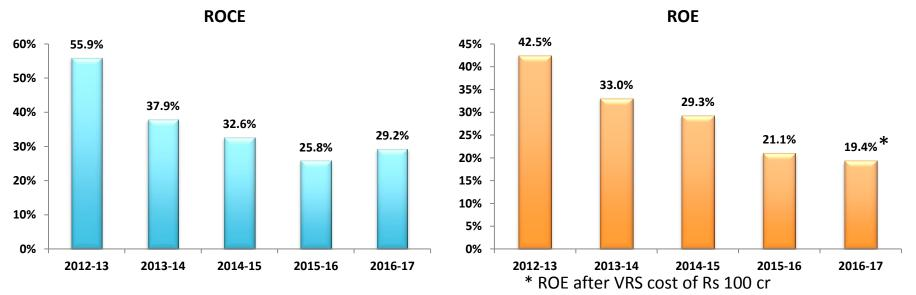


Annual Performance Trends



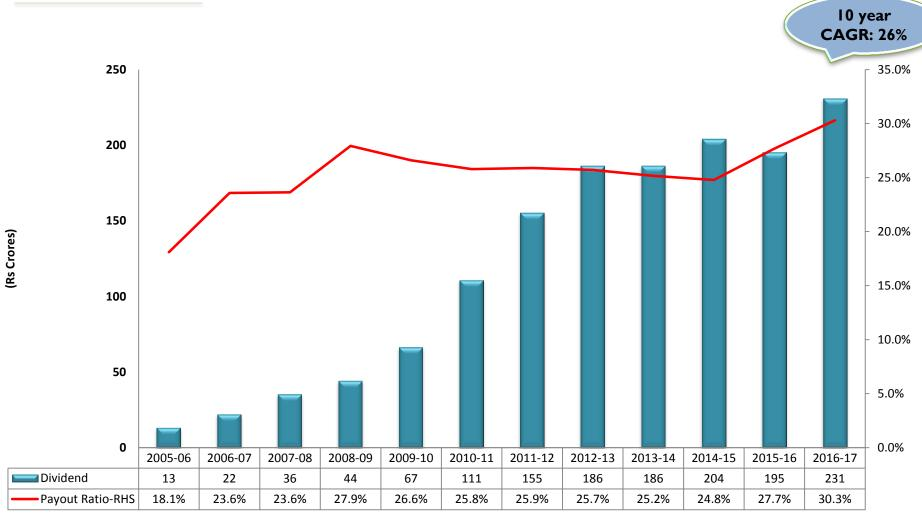


• Disruption in Gold on lease scheme increases Capital Employed sharply in FY 13-14



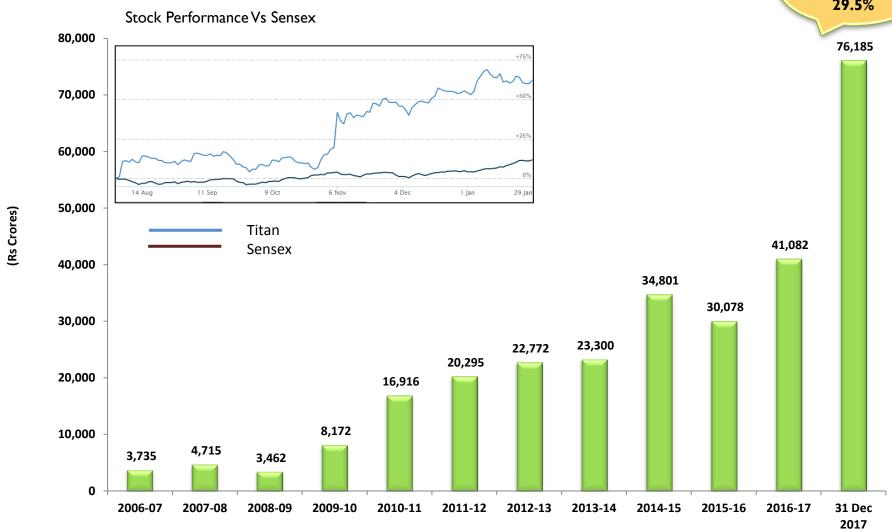






Market Capitalisation







Sustainability @ Titan

Formally defined CSR Policy in line with the company's vision

The CSR focus at Titan will be driven by broad themes such as upliftment of the underprivileged girl child, Skill development and support for Indian Arts, Crafts and Heritage

Key initiatives driven:

Girl Child / education:

- Educating the underprivileged girl child Covering close to 10,000 girls across Krishnagiri, Uttarakhand and other regions
- Supporting Education for the tribal children and building capacity through faculty training near Mysore
- Scholarships for the needy and meritorious Close to 200 scholarships given this year

Skill development

- Creating Pilot Skill centre at Bangalore, targeting employability led skilling of 1000 underprivileged youth in areas of Retail, animation, etc
- Adoption of ITI, having close to 900 students and 100 faculty, building skills and capacity

Supporting Arts Crafts . Heritage / Celebrating Indian Heritage

- Working with Porgai Artisans association, supporting revival of craft by Lambadi Women, skilling them
- Restoration of Finial of Humayun Tomb
- Engaging in supporting Art and culture through India Foundation for Arts , Ranga Shankara

Support towards local and National Causes -Responsible citizenship

- Construction of Toilets for girl children 60 toilets
- Uttarakhand Rehabilitation program
- Happy Eyes Eye screening and supporting cataract operations for underprivileged children and adults

Thank You

